

PDHonline Course C320W (4 PDH)

Effective Water Utility Management (Live Webinar)

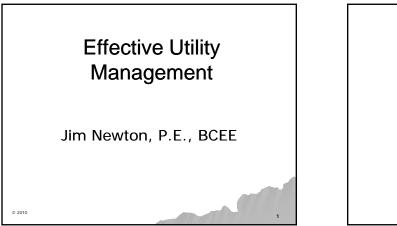
Instructor: Jim Newton, P.E., DEE


2020

PDH Online | PDH Center

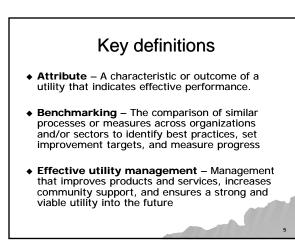
5272 Meadow Estates Drive Fairfax, VA 22030-6658 Phone: 703-988-0088 www.PDHonline.com

An Approved Continuing Education Provider







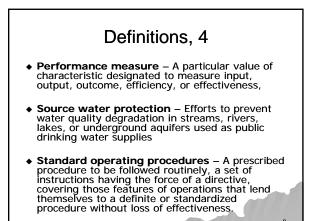




- Gap analysis Defining the present state of an enterprise's operation, the desired or "target state, and the gap between them.
- Internal trend analysis Comparison of outcomes or outputs relative to goals, objectives, baselines, targets and standards.
- Life-cycle cost The total of all internal and external costs associated with a product, process, or activity throughout its entire life cycle – from raw materials acquisition to manufacture/ construction/ installation, operation and maintenance, recycling and final disposal.

Definitions, 3

- Operations and maintenance expenditure – Expenses used for day to day operation and maintenance of a facility.
- **Operating revenue** Revenue realized from day to day operations of a utility.
- Performance measurement Evaluation of current status and trends, can also include comparison of outcomes or outputs relative to goals, objectives, baselines, targets, standards and other organizations; performance or processes.



Definitions, 5

- Strategic plan An organization's process of defining its goals and strategy for achieving those goals. Often entails identifying an organization's vision, goals, objectives, and targets over a multiyear period of time, as well as setting priorities and making decisions on allocating resources, including capital and people, to pursue the identified strategy.
- Stewardship The careful and responsible management of something entrusted to a designated person or entity's care; the responsibility to properly utilize its resources, including its people, property, and financial and natural assets.



- Sustainability The use of natural, community and utility resources in a manner that satisfies current needs without compromising future needs or options.
- Watershed health The ability of ecosystems to provide the functions needed by plants. Wildlife, and humans, including the quality and quantity of land and aquatic resources.

Common challenges

- Rising costs
- Aging infrastructure
- Increasingly stringent regulatory requirements
- Population changes
- Rapidly changing workforce
 - Aging
 - Salaries

Effective utility management can

- Enhance the stewardship of their infrastructure
- Improve performance in many critical areas
- Respond to current and future challenges
- Require collaboration between government, industry, elected officials, and other stakeholders

12

Collaborating agencies

- ♦ US EPA
- Association of Metropolitan Water Agencies (AMWA)
- American Public Works Association (APWA)
- American Water Works Association (AWWA)
- National Association of Clean Water Agencies (NACWA)
- National Association of Water Agencies (NAWC)

13

♦ Water Environment Federation (WEF)

Primer components

- The 10 attributes of effectively managed water sector utilities (attributes)
 Clear set of reference points
 - Intended to help utilities maintain a balanced focus on all important operational areas
- Keys to management success
 - Help maximize their resources
 - Help to improve performance
- Where to begin a self-assessment tool
 Helps utility managers identify where to begin
- Provides a set of sample measures to help gauge performance and assess improvement

How to use the primer

- Educate utility staff and stakeholders regarding the range of responsibilities faced
- Provide a framework for a utility's strategic planning efforts
- Integrate the attributes with existing strategic, business and/or asset management plans
- Provide guidelines and tools that are relevant to any utility

TEN ATTRIBUTES OF EFFECTIVELY MANAGED WATER SECTOR UTILITIES

Use attributes to

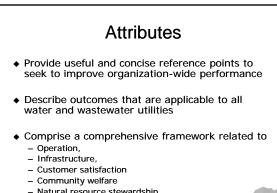
- Based on each organization's strategic

Based on the needs of the community

Address more of the attributes will

- Deliver increasingly efficient service

Select priorities for improvement



Natural resource stewardship
 Financial performance

- Deliver high quality service

objectives

help a utility to

served

10 Attributes

- 1. Product quality
- 2. Customer satisfaction
- 3. Employee and leadership development
- 4. Operational optimization
- 5. Financial viability

Attributes continued Infrastructure stability 6. Operational resiliency 7. Community sustainability 9. Water resource adequacy 10. Stakeholder understanding and support

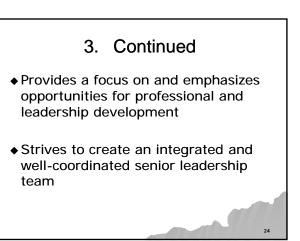
8



Customer satisfaction Provide reliable, responsive and affordable services Meet explicit customer service needs Receives timely customer feedback in order to maintain responsiveness to customer needs and emergencies

3. Employee and leadership development

- Recruits and retains a workforce that is Competent
 - Motivated
 - Adaptive
 - Safe-working
- Establishes a participatory, collaborative organization dedicated to continual learning and improvement
- Ensures employee institutional knowledge is retained and improved upon over time



4. Operational optimization

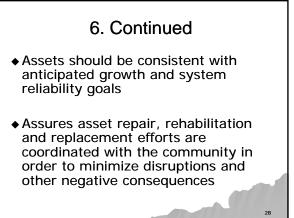
- Ensures ongoing timely, cost effective, reliable and sustainable performance improvements in all facets of its operations
- Minimizes resource use, loss, and impacts from day to day operations
- Maintains awareness of information and operational technology developments in order to anticipate and support timely adoption of improvements

5. Financial viability

- Understands the life cycle costs of the utility and establishes and maintains an effective balance between long term debt, asset values, operations and maintenance expenditures and operating revenues
- Establishes predictable rates that are consistent with community expectations and acceptability
- Rates are adequate to cover costs, provide for reserves, maintain support from bond rating agencies, and plan and invest for future needs

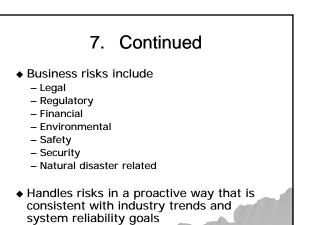
6. Infrastructure stability

- Understands the condition of and costs associated with critical infrastructure needs
- Maintains and enhances the condition of assets over the long term at the lowest life cycle costs
- Assets should be consistent with customer, community and regulatory supported service level 27



7. Operational resiliency

- Ensures utility leadership and staff work together to anticipate and avoid problems
- Proactively identifies, assesses, establishes tolerance levels for and effectively manages a full range of business risks



8. Community sustainability

- Explicitly cognizant of and attentive to the impacts its decisions have on current and long term future community and watershed health and welfare
- Manages operations, infrastructure and investments to protect, restore and enhance the natural environment.

8. Continued Efficiently uses water and energy resources Promotes economic vitality and overall community improvement Explicitly considers a variety of pollution prevention, watershed and source water protection approaches as a part of an overall strategy to maintain and enhance

ecological and community sustainability

9. Water resource adequacy

- Ensures water availability consistent with current and future customer needs through long term resource supply and demand analysis, water conservation and public education
- Explicitly considers its role in water availability and manages operations to provide for long term aquifer and surface water sustainability and replenishment

33

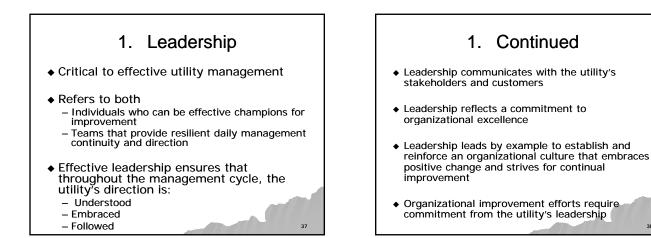
10. Stakeholder understanding and support

- Engenders understanding and support from oversight bodies, community and watershed interests, and regulatory bodies for:
 - Service levels
 - Rate structures
 - Operating budgets
 - Capital improvement programs
 - Risk management decisions
- Actively involves stakeholders in the decisions that affect them




Keys

- 1. Leadership
- 2. Strategic business planning
- 3. Organizational approaches
- 4. Measurement
- 5. Continual improvement programs

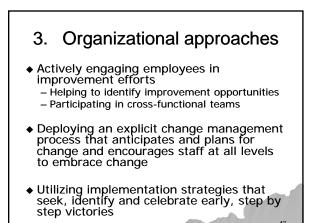






Preparing a strategic business plan

- Involves taking a long term view of utility goals and operations
- Establishes a clear vision and mission
- Will drive and guide utility objectives, measurement efforts, investments, and operations
- Help explain the utility's conditions, goals, and plans to staff and stakeholders, stimulate change and increase engagement in improvement efforts



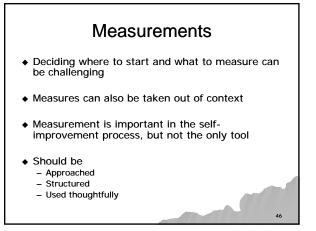
4. Measurement

- Critical to management improvement efforts
- Backbone of a successful continual improvement management and strategic business planning
- Serves many purposes
 - Focusing attention on key issues
 - Clarifying expectations
 - Facilitating decision making
 - Learning and improving

Successful measurement efforts

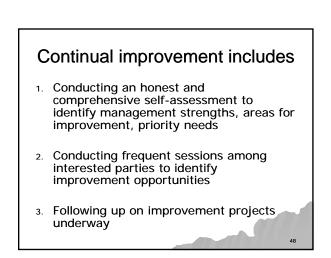
- ♦ Viewed as:
 - A continuum starting with basic internal tracking,
 - Moving sophisticated baselining and trend analysis,
 - Development of key performance indicators, and
 - Inclusion of externally oriented measures which address community sustainability interests

Successful measurement 2 Driven by and focused on answering questions critical to effective internal management and external stakeholder needs Information needed to allow governing bodies to comfortably support large capital investments Supported by a well defined decision framework assuring results are evaluated, communicated, and responded to in a timely manner



5. Continual improvement management framework

- Implemented through a complete, start to finish management system
- Follows the Plan-Do-Check-Act (PDCA) framework
- PDCA framework is critical to making progress on the attributes and central role in effective utility management

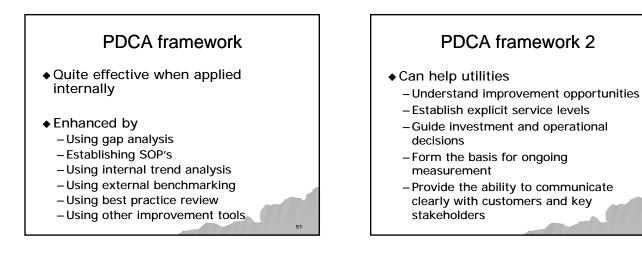


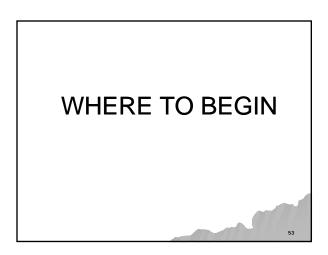
Continual improvement 2

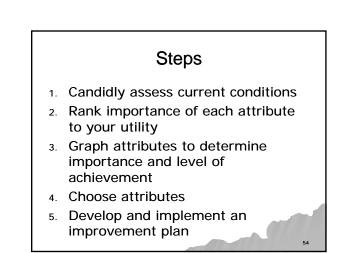
- Establishing and implementing performance measures and specific internal targets associated with those measures
- Defining and implementing related operational requirements, practices and procedures
- 6. Establishing supporting roles and responsibilities

Continual improvement 3

- Implementing measurement activities such as regular evaluation through operational and procedural audits
- Responding to evaluations through the use of an explicit change management process







56

Introduction

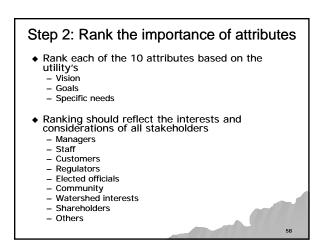
- ♦ Look for ways to improve
 - Start small and make improvements step by step
 - Work on projects that will yield early successes
 - Take several ambitious change efforts simultaneously
 - Enhance strengths
 - Focus on addressing weaknesses
 - Determine for itself the important issues to address based on strategic objectives, priorities, and community needs

55

1. Assess current conditions

- Use a 1-5 scale to assess current conditions
- Rate your systems and approaches and current level of achievement against each attribute
- Consider the degree your utility's current management systems effectively supports each attribute
- Consider all components of each attribute

| Scale |
|---------------------------------------------------------------------------------------|
| Description |
| Effective, systematic approach and implementation ; consistently achieve goals. |
| Workable systems in place; mostly achieve goals. |
| Partial systems in place with moderate achievement, but could improve |
| Occasionally address this when specific need arises. |
| No system for addressing this. |
| |



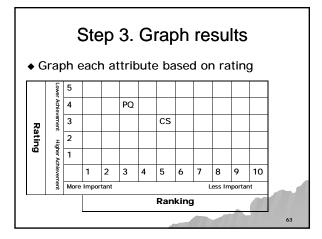
Rankings • Most important gets 1, least important a 10 • Importance could be influenced by: - Current or expected challenges in that area - Recent accomplishments in addressing these issues - Other issues • Importance ranking likely to change over

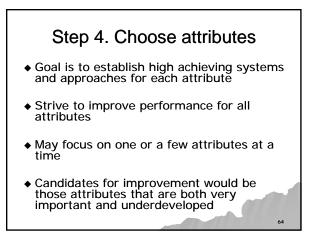
time

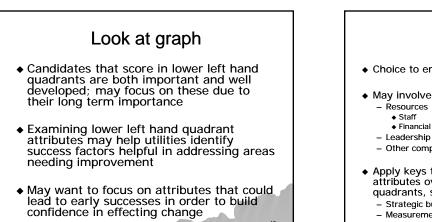
| Attribute | Component | Step 1, Rate Achievement (1-5) | Step 2, Ranking (1-10) |
|--------------------------------------------|------------------------------------------------------------------------------------------------------------------------------------------------------------------------------------------------------------------------------------------------------------------------------------------------------------------------------|--------------------------------------|------------------------------|
| Product Quality (PC) | Complies with regulatory and reliability requirements Consistent with customer, public health and ecological needs | | |
| Customer Satisfaction (CS) | Provides reliable, responsive, and affordable services PReceives timely customer feedback PResponsive to customer needs and emergencies | | |
| Employee Leadership Development (ED) | Recruits and retains competent workforce Collaborative organization dedicated to continual learning and improvement Ermployee institutional knowledge retained and improves Poportunities for professional and leadership development Integrated and well-coordinated senior leadership team | | |
| Operational Optimization (OO) | Ongoing performance improvements Minimizes resource use and loss from day- to-day operations Awareness and timely adoption of operational and technology improvements | | |

| Attribute | Component | Step 1, Rate Achievement (1-5) | Step 2, Ranking (1-10) |
|----------------------------------|-----------------------------------------------------------------------------------------------------------------------------------------------------------------------------------------------------------------------------------------------------------------------------------------------------------------------------------------------------------------------------|--------------------------------------|------------------------------|
| Financial Viability (FV) | Understands full life-cycle cost of utility Effective balance between long term debt, asset values, O&M expenditures, and operating revenues Predictable and adequate rates | | |
| Infrastructure Stability (IS) | Understanding the condition and costs associated with critical infrastructure assets eMaintains and enhances assets over the long term at the provest possible life cycle cost and acceptable risks eTeppare efforts are coordinated within the community to minimize disruptions | | |
| Operational Resiliency (OR) | Staff work together to anticipate and avoid problems Proactively establishes tolerance levels and effectively manages risks | | |
| Community Sustainability (CS) | Attentive to impacts on community and watershed health and welfare Operations enhance natural environment efficiently uses water and energy resources; promote economic vitality; and engenders overall community improvement Maintains and enhances ecological and community sustainability, including pollution prevention, watershed and sources | | 61 |

| •Ensures water availability through long term resource supply and demand analysis, conservation, and public education •Manages operations to provide for long term aquifer and surface water sustainability and replenishment | | |
|--------------------------------------------------------------------------------------------------------------------------------------------------------------------------------------------------------------------------------------------------------------------------------------------------------------------------------------------------------------------|---------------------------------------------------------------------------------------------------------------------------------------------------------------------------------------------------------------------------------------------------------------------------------------------------------------------------------------------------------------------------------------------------------------------------------------------------------|---------------------------------------------------------------------------------------------------------------------------------------------------------------------------------------------------------------------------------------------------------------------------------------------------------------------------------------------------------------------------------------------------------------------------------------------------------|
| Engenders understanding and support from oversight bodies, community and watershed interests, and regulatory bodies for service levels, rate structures, operating budgets, capital improvement programs, and risk management decisions Actively involves stakeholders in the decisions that will affect them | | |
| | | |
| | conservation, and public education Manages operations to provide for long term aquifer and surface water sustainability and replenishment •Engenders understanding and support from oversight bodies, community and watershed interests, and regulatory bodies for service levels, rate structures, operating budgets, capital improvement programs, and risk management decisions •Actively involves stakeholders in the | conservation, and public education Manages operations to provide for long term aquifer and surface water sustainability and replenishment •Engenders understanding and support from oversight bodies, community and watershed interests, and regulatory bodies for service levels, rate structures, operating budgets, capital improvement programs, and risk management decisions +Actively involves stakeholders in the |



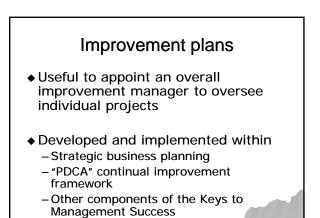


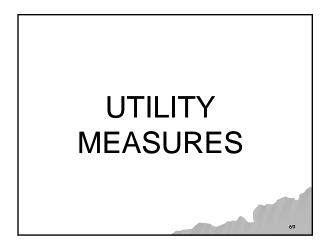




Step 5. Develop/Implement an improvement plan

- Effective improvement plans include:
 - A gap analysis to identify root causes of underperformance
 - Development of a utility specific plan and/or strategy to achieve performance goals and address the root causes
 - Specific tasks, tactics or management adjustments necessary to implement the utility's strategy
 - Utility specific measure to track progress toward achievement of goals
 - A timeframe for follow up measurements to assess the degree of accomplishment and potential need for additional effort.

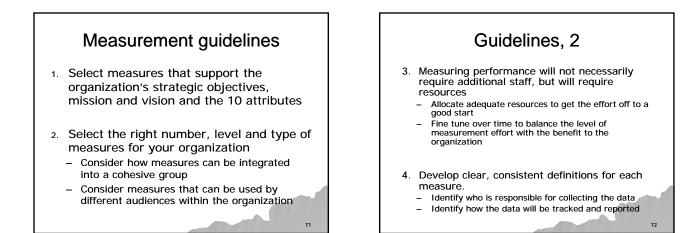




Two approaches

- Internal performance measurement

 Focus of Primer
 - Evaluating current internal utility performance and trends
 - Comparison of outcomes or outputs to goals, objectives, baseline status, targets and standards
- Benchmarking
 - Not focus of Primer
 - Comparison of similar measures or processes across different organizations to:
 - Identify best practices
 - Set improvement targets
 - Measure progress within or across sectors



Guidelines, 3

- Engage the organization at all levels in developing, tracking and reporting measures, but also assign someone in the organization the role of championing and coordinating the effort
- Set targets rationally, based on criteria such as customer expectations, improvement over previous years, industry performance or other appropriate comparisons
 - Tie targets to improving performance in the attributes

Guidelines, 4

- 7. Select and use measures in a positive way to:
 - Improve decision making
 - Clarify expectations
 - Focus attention
 - Not just to monitor, report and control
- 8. When selecting measures, consider how they relate to one another.
 - Look for cause and effect relationships
 - How improvements in product quality could result in increased customer satisfaction

Guidelines, 5 9. Develop an effective process to evaluate and respond to results - Identify how, when and to whom to communicate results 10.Incorporate the "PDCA" approach into evaluating both the specific measures

 and the system as a whole
 Regularly review the performance measurement system for opportunities to improve

75

Attribute-related measures

- Measures provide a cohesive, approachable and generally applicable starting place relative to 10 attributes
- Choose and tailor the measure to own needs and unique, local circumstances
- Intended for internal use
- Measure are relevant to the attributes
- Measures have been tested and in use by utilities
- Measures supported by reference information
- Measures useful for implementation
- Measures can act as a good starting point for attribute-related progress assessment

Measures both qualitative and quantitative Quantitative measures include generally applicable example calculations Qualitative measures encourage active assessment of the management area and most have a yes/no format Measures focus on core utility operations Several measures reflect Emerging utility issues Challenges Opportunities that have received increasing attention from a growing number of utility managers Other measures may reflect broader interests that are worthy of considerations from a broader community perspective



Measures, 2

- Employee and Leadership Development
 - 1. Employee retention and satisfaction
 - 2. Management of core competencies
 - 3. Workforce succession preparedness

Operational Optimization

- 1. Resource optimization
- 2. Water management efficiency

Measures, 3

Financial Viability

- 1. Budget management effectiveness
- 2. Financial procedure integrity
- 3. Bond ratings
- 4. Rate adequacy

Infrastructure Stability

- 1. Asset inventory
- 2. Asset system renewal and replacement
- 3. Water distribution and collection system
- integrity 4. Planned maintenance

- Measures, 4
 Operational Resiliency

 Recordable incidents of injury and illness
 Insurance claims
 - 3. Risk assessment and response preparedness
 - 4. Ongoing operational resiliency
 - 5. Operational resiliency under emergency conditions

Measures, 5

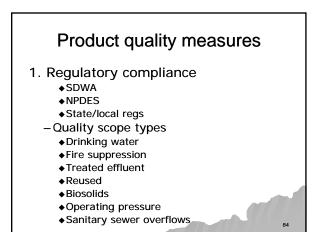
Community Sustainability

- 1. Watershed based infrastructure planning
- 2. Green infrastructure
- 3. Greenhouse gas emissions
- 4. Service affordability

Water Resource Adequacy

- 1. Water supply adequacy
- 2. Supply and demand management

Measures, 6 Stakeholder Understanding and support Stakeholder consultation Stakeholder satisfaction Internal benefits from stakeholder input Comparative rate rank Media and press coverage



PQ, 2

- Example measures
 - No. of days in full compliance
 - Percent of days of noncompliance
 - No. and frequency of compliance near misses
- Quality service delivery
 - Assesses the delivery of product quality service based on utility established objectives and service level targets

PQ,3 - Product service delivery example measures Drinking water flow and pressure +Fire suppression water flow and pressure

- ♦Service interruptions
- Water quality goals met/not met
- Sewer backups
- Sanitary sewer overflows
- Water reuse (amount and percent)
- Biosolids put to use (percent)

Customer service measures

- 1. Customer complaints
 - Assesses the complaint rates experienced by the utility, with individual quantification of customer service and core utility service complaints
 - Passive measure and not likely to be numerically representative
 - May want to subcategorize complaints by type and aspect and type of customer Examples
 - Customer service complaint rate
 - Technical quality complaint rate_

87

CS, 2

- Customer service delivery
 - Require the utility to set desirable customer service levels then determine an appropriate percentage of time to meet the performance levels
 - Can track how often it meets the target levels to determine how well customer needs are being met
 - Can average across individual measures to determine an overall percentage of service level

CS,3

- Example measures
 - Call responsiveness (percent)
 - · Error-driven billing adjustment rate in percent Service start/stop responsiveness
 - First call resolution
- 3. Customer satisfaction
 - Overall customer satisfaction level based on surveys
 - Can measure after service provision or
 - periodically performed
 - After service surveys are the easiest, but tend to over measure the most satisfied
 - Comprehensive surveys can provide statistical validity
 - Examples Overall customer satisfaction

development 1. Employee retention and satisfaction Gauges a utility's progress towards developing and maintaining a competent and stable workforce Example measures Employee turnover rate Voluntary turnover Retirement turnover Experience turnover Employee job satisfaction Compensation and benefits _ Management Professional development and long term achievement opportunities

Employee and leadership

- Work and teamwork
- Procedures
- Fairness and respect
- _ Communication

| ED,2 | ED, 3 |
|----------------------------------------------------------------------------------------------------------------------------------------------------------------------------------------------------------------------------------------------------------------------------------------------------------------------------------------------------------------------------------------------------------------------------------------------------------------------------|-------------------------------------------------------------------------------------------------------------------------------------------------------------------------------------------------------------------------------------------------------------------------------------------------------------------------------------------------------------------------------------------------------------------------------------------------------------------------------------------------------------------------------------------|
| 2. Management of core competencies Assesses the utility's investment in and progress towards strengthening and maintaining employee core competencies Example measures Presence of job descriptions and performance expectancies Training hours per employee Certification coverage Employee evaluation results Presence of employee focused objectives and targets | 3. Workforce succession preparedness Assesses utility's long term workforce succession planning efforts to ensure critical skills and knowledge are retained and enhances over time Focus in on preparing entire groups or cohorts for needed workforce succession, including continued training and leadership development Examples Key position vacancies Key position internal/external recruitment Long term succession plan coverage |

Operational optimization

1. Resource optimization

- Examines resource use efficiency including labor and material per unit of output or mile of collection/distribution system; might be based on the volume of water delivered or processed

- Example measures

- Customer accounts per employee
- MGD water delivered or processed per employee
- Chemical use per volume delivered or processed
- Energy use per volume delivered or processed
- O&M cost per volume delivered or processed

93

00, 2

- 2. Water management efficiency
 - Assesses drinking water production and delivery efficiency by considering resources as they enter and exit the utility system
 - Example measures
 - Production efficiency
 - Distribution system water loss
 - Meter function

Financial viability 1. Budget management effectiveness Short term evaluation uses commonly used financial performance indicators Long term evaluation is a comprehensive approach to assess budget health over several decades Example measures Revenue to expenditure ratio O&M expenditures as a percent Capital expenditures as a percent Debt ratio • Life cycle cost accounting

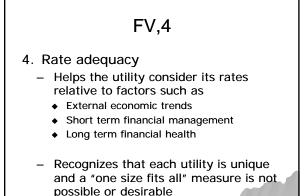
FV, 2

2. Financial procedure integrity

- Gauge the presence of internal utility processes to ensure a high level of financial management integrity
- Example measures
 - Existence of financial accounting policies and procedures
 - Annual auditing of financial results and internal controls
 - Reduction of the number of control deficiencies and material weaknesses

FV, 3

- 3. Bond ratings
 - General indicator of financial viability
 - Not always within the control of a utility
 - Not important if the utility does not participate in the capital market
 - Smaller utilities often struggle to obtain a high rating
 - Higher bond rating is often desirable, but should not be considered alone
 - Example measures
 - Note any recent changes in rating
 Decease for any retings abanges
 - Reasons for any ratings changes



FV,5

- Example questions/measures
 - •How do rate changes compare currently and over time with the inflation rate and CPI?
 - Has the utility established rates that fully consider the life cycle cost of service and capital funding options?
 - Does the utility maintain a rate stabilization reserve to sustain operations during cycles of revenue fluctuations

Infrastructure stability

1. Asset inventory

- Gauges the utility's efforts to assess assets and asset conditions towards building a comprehensive asset management program
- Example measures
 - Inventory coverage in percent looking at
 - Age/location
 - Asset size and/or capacity
 - Valuation data
 - Installation date and expected service life
 - Maintenance and performance history
 Construction materials and recommended
 - Construction materials ar maintenance practices
 - Condition assessment coverage in percent

IS. 2

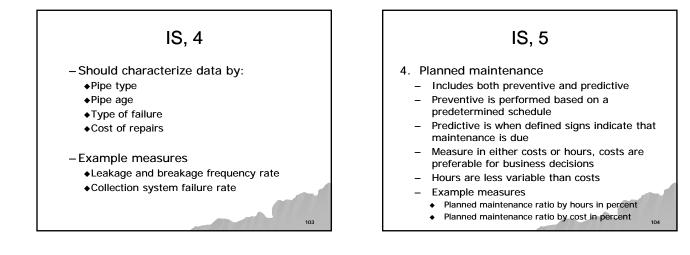
- Asset system renewal and replacement

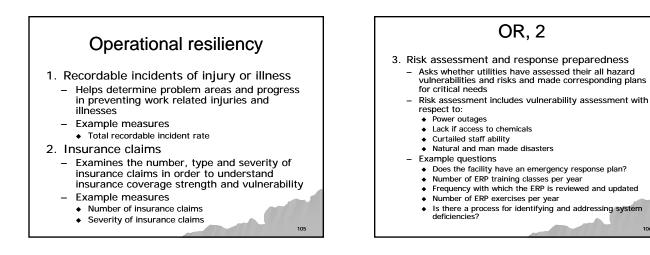
 Assesses asset renewal and replacement rates
 - over time
 - Should reflect the utility's targets
 - Usually factor in internally agreed upon risks and objectives
 - Example measures
 - Asset renewal/replacement rate (total number of assets replaced per year)
 - Asset system renewal/replacement rate (total actual renewal/replacement expenditures)

IS, 3

- 3. Water distribution/collection system integrity
 - For drinking water this quantifies the number of pipeline breaks and leaks
 - Important for health, customer service, operational and asset management reasons
 - For wastewater examines the frequency of collection system failures
 - Tracked over time can be used to determine if failure rate is decreasing, stable or increasing

102

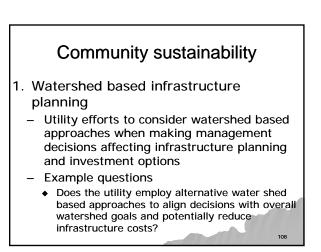




OR, 3

- 4. Ongoing operational resiliency
- Assess a utility's operational reliability during ongoing and routine operations
 - Example measure
 - Uptime for critical utility components on an ongoing basis in percent
- 5. Operational resiliency under emergency
 - conditions Assesses the operational preparedness and expected responsiveness in critical areas under emergency conditions
 - Example measures

 - Power resiliency Treatment chemical resiliency
 - Critical parts and equipment resiliency Critical staff resiliency
 - Treatment operations resiliency
 - ٠ Source water resiliency



CS, 2 CS, 3 - Example Questions 2. Green infrastructure Includes both the built and natural/unbuilt Has the utility explored green infrastructure approaches and opportunities that are environment aligned with the utility's mandates, goals, May support water conservation and source and objectives and community interest water protection Does the utility have procedures that Approaches may include: incorporate green infrastructure approaches Low impact development techniques and performance into new infrastructure Protection of green spaces and wildlife habitat investments Incentives for water-efficient appliances and landscaping • Green building standards (LEED) Management of energy, chemicals, and material use Often coordinated with local planning agencies 110

CS,4

- 3. Greenhouse gas emissions
 - Will help drinking water and wastewater utilities to understand and reduce their individual contributions to area greenhouse gas emissions
 - Emissions will likely be of interest to stakeholders
 - Monitoring of these emissions is becoming more common
 - Some utilities are beginning to voluntary efforts to reduce their emissions
 - Example measures
 - Net greenhouse emission in tons of CO₂, N₂O, CH₄, and HFCs

CS, 5

- 4. Service affordability
 - Centers on community members' ability to pay for water services
 - True cost may be higher than some lowincome households can afford, particularly when rates are set under full cost accounting
 - May need to balance keeping services affordable while ensuring rates cover long term infrastructure needs and financial integrity
 - Example measures
 Bill affordability
 - Low income billing assistance program coverage

Water resource adequacy Assesses short term and long term water supply adequacy and explores related long term supply considerations Example measures and questions Short term supply adequacy Long term supply adequacy to include: Future, normal, wet, dry, and very dry scenarios Anticipated population changes Future service areas Availability of new water supplies Levels of uncertainty around the above

WRA, 1

2. Supply and demand management

- Explores whether the utility has a strategy for proactive supply and demand management in both the short and long terms
- Strategy needs will depend on
 - Community circumstances and priorities
 - Anticipated population growth
 - Future water supply in relation to anticipated demand
 Demand management and other conservation
 - Demand management and other conservation options
 - Other local considerations

113

114

WRA, 2

- Example questions

- Has the utility developed a source water protection program
- •Does the utility have a demand management reduction plan
- Do demand scenarios account for changers in rates, and conservation oriented demand management pricing structures
- Does the utility have policies in place that address availability of adequate dry year supply
- •Does the utility have a commitment to deny service commitments unless a reliable drought year supply is available

Stakeholder Understanding and Support

- 1. Stakeholder consultation
 - Addresses utility's actions to reach out to and consult with stakeholders about matters including utility goals, objectives and management decisions
 - Example questions
 - Does the utility identify stakeholders, conduct outreach and actively consult with stakeholders about utility matters
 - Does the utility maintain the number of active contacts with stakeholders

SUS, 1

- Does the utility actively seek input from stakeholders
- What is the frequency with which the utility actively consult with stakeholders
- Does the utility actively consider and act upon stakeholder input
- 2. Stakeholder satisfaction
 - Addresses stakeholder perceptions of the utility as measured through surveys, formal feedback and stakeholder events
 - Example measures
 - Overall satisfaction
 - Responsiveness
 - Message collection for outreach programs targets to specific stakeholder groups



- 3. Internal benefits from stakeholder input
 - Addresses the value utility employees believe stakeholder engagement has provided to utility projects and activities
 - Can focus on utility employees running projects
 - Example measures
 - Overall value added in percent
 - Overall number of projects with stakeholder input

SUS, 3

- 4. Comparative rate rank
 - Depicts how utility rates compare to similar utilities of the same type with the same or similar geographic region, size of population served
 - Can use the measure internally or to educate stakeholders
 - Example measure
 - Monthly bill for the average household as a percentage of typical monthly bills for similar area utilities

SUS, 4

Media or press coverage

- Captures media portrayal of the utility in terms of awareness, accuracy and tone including
 - Newspaper
 - ♦ TV
 - Radio
- Example measures
 - Amount of coverage
 - Media coverage tone
 - Media coverage accuracy

120

| urces | |
|--------------------------------------------------|--------------------------------------------------------------------------------------------------------------------------------------------------------------------------------------------------------------------------------------------------|
| Agency | Website |
| American Public Works Association | www.apwa.net |
| American Water Works Association | www.awwa.org |
| Association of Metropolitan Water Agencies | www.amwa.net |
| National Association of Clean Water Agencies | www.nacwa.org |
| National Association of Water Companies | www.nawc.org |
| US EPA | www.epa.gov/wat erinfrastructure |
| Water Environment Federation | www.wef.org |
| | American Public Works Association American Water Works Association of Metropolitan Water Agencies National Association of Clean Water Agencies National Association of Water Companies US EPA Water Environment |

