

PDHonline Course C642 (5 PDH)

## **IRT: New York's First Subway**

Instructor: Jeffrey Syken

2020

## **PDH Online | PDH Center**

5272 Meadow Estates Drive Fairfax, VA 22030-6658 Phone: 703-988-0088 www.PDHonline.com

An Approved Continuing Education Provider

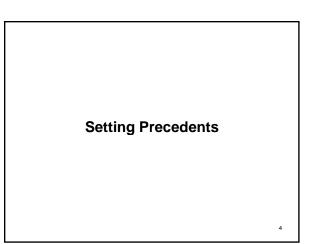



Slide/s	Part	Description
1	N/A	Title
2	N/A	Table of Contents
3~91	1	Battery to Harlem in 15 Minutes
92~169	2	The Elm Street Route
170~254	3	A Gigantic Task
255~339	4	Plant & Equipment
340~375	5	The People Ride in a Hole in the Ground

<u>Part 1</u>

**Battery to Harlem in 15 Minutes** 

3





"Just what are the rights of the owners of property abutting upon a street or avenue, the fee in and to the soil underneath the surface of which has been acquired by the city of New York, so far as the same is not required for the ordinary city uses of gas or water pipes, or others of a like character, has never been finally determined..." New York State Supreme Court

RE: owing to the magnitude of the work, delay might easily result in failure. An underground railroad was something very new in NYC. No one could say for certain that the abutting property owners might not make damage claims substantial enough to entitle them to their day in court, a day which might stretch into many months or several years.

8



"...to secure to the contractor the right to construct and operate, free from all rights, claims, or other interference, whether by injunction, suit for damages, or otherwise on the part of any abutting owner or other person." RE: clause in the NYC contract for constructing the IRT Subway <u>Above</u>: caption: "View of Fourth Avenue at 32nd Street during construction of the IRT Subway, August 1902" "...a condition absolutely impossible of fulfillment...How is the city to prevent interference with the work by injunction? That question lies with the courts; and not with the courts of this State alone, for there are cases without doubt in which the courts of the United States would have jurisdiction to act, and when such jurisdiction exists they have not hitherto shown much reluctance in acting...That legal proceedings will be undertaken which will, to some extent at least, interfere with the progress of this work seems to be inevitable...."

New York State Supreme Court

Another difficulty was the fact that the Constitution of the State of New York limited the debt-incurring power of the city. The capacity of the city to undertake the work had been discussed at length in the courts and the NYS Supreme Court had mitigated this aspect by suggesting that it did not make much difference to the municipality whether or not the debt limit permitted a contract for the work, because if the limit should be exceeded; "no liability could possibly be imposed upon the city," a view which might comfort the nervous taxpayers but hardly inspired the confidence of the financiers who undertook the contracts. Various corporations, organized during the thirty-odd years of unsuccessful attempts by the city to secure underground rapid transit, claimed that their franchises gave them vested rights in the streets to the exclusion of the new enterprise and they were prepared to assert their rights in the courts. In fact, the Underground Railroad Company of the City of New York sought to enjoin the building of the subterranean railroad and carried their contest to the Supreme Court of the United States, which did not finally decide the questions raised until March 1904, when the Subway was practically complete. Problematic also were NYC's biennial elections and the fact that the railroad could not be completed in just two years. The attitude and policies of one administration toward the project might be very different from that of its successors.



The engineering difficulties were also intimidating. Subsidence of tall buildings along the streets had to be considered and the streets themselves were already occupied with a complicated network of subsurface structures such as severs, water and gas mains, electric cable conduits, electrid surface railway conduits, telegraph and power conduits and many vaults extending out under the streets occupied by the abutting property owners. On the surface there were street railway lines carrying a very heavy traffic load night and day and all the thoroughfares in the lower part of the city were congested with vehicular traffic. The city was unwilling to take any risk and demanded millions of dollars of security to insure the completion of the Subway precisely according to contract, the terms of which were exacting down to the smallest detail. Laft underground work at Broad-10 way & Soft Xreeet






The builders of the IRT did not underestimate the magnitude of the task before them and retained experienced experts for every part of the work. The subway was built near the surface and was easily accessible, well-lit, dry, clean and well ventilated. The stations and approaches were generous in their proportions and the stations themselves were furnished with many conveniences previously unknown. There was a separate express service with its own tracks and the stations were so arranged that passengers could pass from local to express trains and vice-versa without delay and/or payment of an additional fare. Special precatutions were taken and devices adopted to prevent a failure of electric power and the delays which would ensue. An electro-pneumatic block signal system was devised excelling any system previously used. The third rail for conveying the electric current was covered so as to prevent injury from contact. Special emergency and fire alarm signal systems were installed throughout the length of the railroad. At a few stations, where the IRT was not near the surface, improved escalators and elevators were provided. The cars were designed to prevent danger from fire and improved types of motors were adopted, capable of supplying high-speed combined with complete control. Strength, utility, beauty, efficiency and convenience were considered for all parts of the IRT's structures and equipment, stations, Power House and electrical sub-stations.

Left: caption: "A typical station of the new subway, showing proposed arrangement and architectural details" 12 Right: caption: "A view of the interior of the new subway in New York, showing the general arrangement of tracks and




"The railway and its equipment as contemplated by the contract constitute a great public work. All parts of the structure where exposed to public sight shall therefore be designed, constructed, and maintained with a view to the beauty of their appearance, as well as to their efficiency." RE: excerpt from clause in the IRT construction contract 13 Above: IRT Subway kiosk




"In the new subway in New York crowding will be eliminated by the simple device of providing one stairway for entrance and one for exit, and by making the platforms large enough to accommodate several hundred persons at once. There will be broad staircases, of easy grade, ticket booths designed with reference to appearances as well its use, and the stations will have lofty vaulted ceilings well lighted by day through bullseye glass and at night by electric lamps. The decorations will be of tiles, faience, and glazed terra-cotta, with the name of the station plainly marked in panels. All the ornamentation has been designed to help the passenger recognize his station without the necessity of listening for the announcement of the guard or reading the signs. Express stations at the City Hall, Fourteenth Street, Forty-second Seventy-second, and Ninetysixth streets naturally divide the local stations into groups. For each group a general scheme of decoration has been devised, and no two stations in a group are decorated in the same colors..."

15

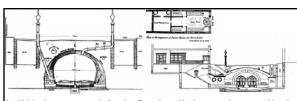
17



"...Repeated experiments have convinced the architects and engineers that the moisture and drip familiar to explorers of caves and tunnels can be avoided in the Subway stations by building air-chambers behind walls and ceilings. Accordingly, this method of construction has been adopted, and the underground will be damp-proof. The tunnel will be cooler in summer and warmer in winter than the upper air. Subway trains will be made up of coaches a little larger than the new cars of the Elevated roads, five in local trains and eight in expresses. The third rail and the motor-car have been adopted for propelling the trains, and the same system will be employed to run the suburban trains of the New York Central, Harlem, New Haven, and Portchester roads to the City Hall loop. The cars will be heated and lighted by electricity. The carrying capacity will be greater than that of the four lines of the present elevated system, owing chiefly to the greater speed of trains. and the ease with which passengers can enter and leave stations and trains. Thirty miles an hour, including stops, will be the rule for expresses, and local trains will make considerably better time than the Elevated under existing conditions. Where the tunnel is near the street level, there will be fewer stairs to climb than at Elevated stations, and where the street is not readily accessible by stairways, such as at the One Hundred and Twenty-fifth Street Viaduct, elevators will be provided." Harper's Weekly, January 31<sup>st</sup> 1903 <image><image><image><image><image>





From 1850 to 1865, the surface horse railways proved sufficient for the requirements of the traveling public. As the city grew rapidly northward, to and beyond the Harlem River, the service of surface railroads became inadequate. As early as 1868, forty-two well known businessmen of the city became, by special legislative act, shareholders of the New York City Central Underground Railway Company created for the purpose of building a sub-surface railway from City Hall to the Harlem River, but nothing came of it. In 1872, also by special act, "Commodore" Cornelius Vanderbilt and others incorporated The New York City Rapid Transit Company to build an underground railroad from City Hall to connect with the commodore's New York & Harlem Railroad at 59th Street (with a branch to the tracks of the New York Central Railroad) but the enterprise was soon abandoned. Numerous companies were incorporated in the succeeding years under the general railroad laws to build underground railroads, but were not realized. Among them were the Central Tunnel Railway Company (in 1881), The New York & New Jersey Tunnel Railway Company (in 1883), The Terminal Underground Railway Company (in 1886), The Underground Railroad Company of the City of New York (a consolidation of the NY&NJTR and the Terminal Co., in 1896), and The Rapid Transit Underground Railroad Company (in 1897). 20



In 1864, plans were made for the Broadway Underground proposed by the Metropolitan Railway Company (organized by Hugh B. Willson). It covered almost the identical route of the IRT Subway from the Battery to Central Park and called for the construction of twelve miles of sub-surface railway. The chief points of difference were that the 1864 Subway was to be only a two-track line and the tunnel was to be of brick and stone masonry; not steel and concrete (as was actually built) and was to be operated by steam locomotives rather than electric traction.

Left: caption: "A.P. Robinson's Plans For Subway, 1864, Section of Tunnel Showing Sub-Surface Structures and Ventilation (Section of Tunnel with Details of Sewers, Water, and Gas Pipes, and Ventilation.)" Right: caption: "Plate 2, A.P. Robinson's Plans For Subway, 1864, Section of Tunnel at Street Station." <sup>21</sup>






city transit, since the ventilation is perfect and the freedom from all jarring and dust is complete. Mr. Beach is indefatigably laboring to accomplish its introduction here, and it is to be hoped his efforts will meet with due encouragement and reward..." RE: except form: "The Reeumatic Dispatch, with Illustrations" by Alfred Ely Beach. Obtaining in 1868 a charter to build an experimental pneumatic railway below Broadway, Beach opened his 312-foot tunnel in early 1970. Its no for about a year with about 75K passengers. Opposition by Boss Tweed and 23 Tammany Hall (whose interests lay in the elevated lines) sealed its fate.


.. in New York it seems impossible to keep up with the growth of the city. The elevated and surface lines are operating as many cars as can be accommodated. Every evening during the rush hour, the cars on the principal surface lines run so closely together than there is reason for complaint on the part of pedestrians who are unable to proceed east or west without experiencing much delay and vexation. On the elevated, it is not unusual to see three five-car north-bound trains on the curve at 110th Street. This is about the limit of the present facilities." Street Railway Journal, 1902

RE: competition from the electric street railways nearly ruined the Manhattan Elevated Railway Company during the 1890s. Its steam driven elevated cars were not only slower and smaller than the electric cars, but also less comfortable and less reliable. Only three years after the switch to electricity began in 1901, the elevated railroads carried 50% more riders than before. The electrification of the elevated lines made obsolete the traffic projections of the IRT Subway builders. It was apparent by 1902 that the subway, designed before the advent of electrical power on the elevated, would be incapable of handling the increased traffic. *William Barclay Parsons*, Chief Engineer of the *Rapid Transit Commission* (RTC), wrote in February 1903 that: *"tremendous increase in passenger travel on all lines* during the past year clearly indicates that when the present subway system now under construction from Brooklyn to the Bronx is completed, it will almost be immediately congested." 24






"An Incident in New York's Great Transportation Problem.' The Above: ca Brooklyn Bridge connecting New York and Brooklyn carries over half a million people each day. The cars crossing on the four tracks cannot begin to accommodate the crowds, and as a result, thousands of people walk in all kinds of weather in throngs that make even the pedestrian anxious for his own safety The completion of the new subway will go far toward relieving the congestion especially at night, at the New York end of the bridge."  $^{26}$ 



All attempts to build an underground railroad under the early special charter and later under the general laws failed. In 1891, the city secured in the passage of the *Rapid Transit Act* (RTA) under which (as amended in 1894) the construction and completion of the IRT Subway was realized. As originally passed, it did not provide for municipal ownership. Rather, it provided that a beard of fine vanid transit cultured, comthat a board of five rapid transit railroad com-missioners adopt routes and general plans for a railroad, obtain the consents of the local authorities and abuting property owners or in lieu of the consents of the latter, the approval of the NYS Supreme Court and then, having adopted detail plans for the construction and operation, sell the right to build and operate the railroad to a corporation whose build and operate the railroad to a corporation whose powers and duties were well defined in the act. The commissioners prepared plans and obtained the consents of the local authorities while property owners refused their consent. The NYS Supreme Court gave its approval in lieu of the property owners dissent, but upon inviting bids the *Board of Rapid Transit Railroad Commissioners* were unable to find a responsible bidder. Left caption: "Alexander E. Orr. President of the Rapid Transit Commission. Capitalis, philamthropist, former president of the Chamber of Commerce, a representative of all that is respectable, stable, in financial and political ideals." 27 McClure's Megazine, March 1905

25



"It was evident to me that underground rapid transit could not be secure by the investment of private capital, but in some way or other its construction was dependent upon the use of the credit of the City of New York. It was also apparent to me that if such credit were used, the property must belong to the city. Inasmuch as it would not be safe for the city to undertake the construction itself, the intervention of a contracting company appeared indispensable. To secure the city against loss, this company must necessarily be required to give a sufficient bond for the completion of the work and be willing to enter into a contract for its continued operation under a rental which would pay the interest upon the bonds issued by the city for the construction, and provide a sinking fund sufficient for the payment of the bonds at or before maturity. It also seemed to be indispensable that the leasing company should invest in the rolling stock and in the real estate required for its power houses and other buildings an amount of money sufficiently large to indemnify the city against loss in case the lessees should fail in their undertaking to build and operate the railroad."

Abram S. Hewitt, NYC Mayor (1887-1888) RE: speaking in 1901 of his efforts in 1884, at which time legislation for underground railroads was under discussion (he had urged municipal ownership)



Abram S. Hewitt became Mayor of the City of New York in 1887 and his views were presented in the form of a bill to the legislature the following year, but his measure found practically no support. Six years later, after the rapid transit commissioners had failed under the Rapid Transit Act (RTA) of 1891 (as originally drafted) to obtain bidders for the franchise, the New York Chamber of Commerce undertook to solve the problem by reverting to Mr. Hewit's idea of municipal ownership. Whether or not municipal ownership would meet the approval of the citizens of NYC could not be readily determined therefore it was decided to submit the question to a popular vote. An amendment to the Act of 1891 was drafted (Chapter 752 of the Laws of 1894) which provided that the qualified voters of the city decide at an annual election, by ballot, whether the rapid transit railway should be constructed by the city, at the public's expense, and be operated under lease from the city o should it be at an annual election, by ballot, whether the rapid transit railway should be constructed by the city, at the public's expense, and be operated under lease from the city or should it be constructed by a private corporation under a franchise under the RTA of 1891, as originally passed. At the fall election of 1894, the citizens of the city, by a large margin, decided against the sale of a franchise to a private corporation and in favor of ownership by the city. Several other amendments (which developed as plans for the railway were worked out) were made up-to and including the legislative session of 1900. However, the general scheme for rapid transit in NYC became fixed when the electorate voted in favor of municipal ownership. 300 - 300

ve: Abram S. Hewitt (ca. 1888)



the Hon. Abram S. Hewitt in the cause of civic rapid transit under municipal ership, and that it be presented to him by the President, with the assurance of the admiration, respect, and affectionate regard of his fellow members of the Chamber of Commerce of the State of New York."

Chamber of Commerce of the State of New York." RE: on April 5° 1900, the Chamber of Commerce held a meeting at which Alexander E. Orr, President of the Rapid Transit Commission, reported the signing of the contract for the construction of the Subway. That act marked the beginning of the end of an undertaking that had been vainly attempted for a period of twenty-five years. Just six years before (1994), the Chamber of Commerce had discovered the key to the solution of the problem of rapid transit with municipal ownership and through the efforts of its members, had prepared the way leading to successful achievement of their goal. It had drafted the bill that became the Rapid Transit Act of May 1894 and under that law the work had been commenced and would be carried out to final completion. Mr. Orr stated that the result was due mainly to the active influence of the Chamber and the genius and foresight of *Abram S. Hewitt* who had brought to the task a wide experience in civic affairs and an intimate knowledge of the requirements of the case. 31 <u>Above</u>: medal presented by the Chamber of Commerce to *Abram Stevens Hewitt* 

The main provisions of the RTA of 1894, when the contract was finally execute

 The many positions of the KAR of 1834, when the contract was imany executed on February 21<sup>st</sup> 1900, can be summarized as follows:
 The act was general in terms, applying to all cities in NYS having a population of over one million; it was special in its effect because NYC was the only city having such a large population. It did not limit the rapid transit commissioners to the building of a single railroad, but authorized the laying out of successive railroads or extensions:

 A board was created consisting of the Mayor, Comptroller (or other chie financial officer of the city), the president of the Chamber of Commerce of the State of New York and five members named in the act;

The board was to prepare general routes and plans and submit the question of municipal ownership to the electors of the city;

The city was authorized, in the event that the electors decided for city ownership, to issue bonds not to exceed \$50 million for the construction of the railroad/s and \$5 million additional, if necessary, for acquiring property rights for the route. The interest on the bonds was not to exceed 3.5%;

 The city was to furnish the right of way to the contractor free from all claims of abutting property owners. The road was to be the absolute property of the city and to be deemed a part of the public streets and highways. The equipment of the road was to be exempt from taxation;

The board was authorized to include in the contract for construction provision in detail for the supervision of the city, through the board, over the operation of the railroad under the lease

Additionally, the commissioners were given the broad power to enter into a contract (in the case of more than one railroad, successive contracts) on behalf of the city for the construction of the railroad with the person, firm or corporation which in the opinion of the board was best qualified to carry out the contract and to determine the amount of the bond to be given by the contractor to secure its performance. However, the essential features of the contract were prescribed by the RTA. The contractor selected for building the railroad was to agree to fully equip it at his own expense and the equipment was to include all Power Houses. He was also to operate the road, as lessee of the city, for a term not to exceed fifty years upon terms to be included in the contract for construction which might include provision for renewals of the lease upon terms the board would determine. The rental was to be at least equal to the amount of interest on the bonds which the city might issue for construction and one percent additional. The one percent additional might, at the discretion of the board, be made contingent in part for the first ten years of the lease upon the earnings of the railroad. In addition to the security which might be required by the board of the contractor for construction and operation, the act provided that the city should have a "first lien" upon the equipment of the road to be furnished by the contractor and at the termination of the lease the city had the privilege of purchasing such equipmen from the contractor. 33

The work of construction, instead of being subject to the conflicting control of various departments of the city government with their frequent changes in personnel, was under the exclusive supervision and control of the Rapid Transit Board (RTB), a conservative and continuous body composed of the two principal officers of the city government and five individuals of high standing in the community. Provided financiers with sufficient capital could be found to undertake the extensive work under the exacting provisions, the scheme was admirable from the taxpayers' point-of-view. The railroad would cost the city practically nothing and the obligation of the contractor to equip and operate, combined with the agreement to construct, furnished a safeguard against waste of the public funds and insured its prompt completion. The interest of the contractor in the successful operation, after construction, furnished a strong incentive The rental being based upon the cost encouraged low bids, and the lien of the city upon the equipment secured the city against all risk once the railroad was in operation. But not everyone saw the scheme as enlightened with fears of a private monopoly in control of the city's main transportation artery.

34


"...I know it is the fashion to speak of this subway as an instance of municipal ownership. It may be such three generations hence. Today it is merely a lending of municipal credit with exemption from taxation for the benefit of individuals ... When the voters of the former City of New York voted for municipal construction of a rapid transit road, how many of them contemplated the result which now exists?...The construction and operation of a tunnel railway should never be let in one contract, but always separately, and with power in the city either to construct or to operate without contract. The present contract was, we are informed instantly sublet in sections, with a profit, said to be eight millions, which will go far toward equipping what will surely be one of the most profitable railways in the world. There were but two real and responsible bidders...Had the contract been for construction alone, divided into sections, the bidders would have been many and the city would have saved the millions. There would scarcely have been difficulty, after construction, in leasing the railway on profitable terms for less than the fifty years period with twenty-five years renewal, for many, many cities have found it possible to lease their railways on good terms for twenty Five year periods..." Edward M. Grout, Comptroller of NYC and RTC commission member RE: excerpt from a letter to Andrew H. Green

35

Immediately after the vote of the electors upon the question of municipal ownership, the commissioners adopted routes and plans which they had been studying and perfecting since the failure to find bidders for the franchise under the original RTA of 1891. New general routes and plans were adopted by the board in January 1897 in the face of property general routes and plans were adopted by the board in January ros/ in the race of property owner opposition and a court ruling. The local authorities gave their consent to the new route but the property owners, as on two previous occasions, refused their consent. However, the NYS Supreme Court gave its approval and the board was prepared to undertake the preliminaries for issuing a contract. These successive steps and the preparation of the terms of the contract all took time but finally, on November 15<sup>th</sup> 1899, a contract was adopted and an invitation issued by the board to contractors to bid for the construction and operation of the railroad. Two bids were received; one for \$39,300,000 by Andrew Onderdonk and the other by. John B. McDonald tor \$35 construction and operation of the railroad. Two bids were received; one for \$39,300,000 by Andrew Onderdonk and the other by John B. McDonald for \$35 million. McDonald's bid was accepted on January 15<sup>th</sup> 1900 and, for the first time, it seemed as if a beginning might be made in the actual construction of the IRT Subway. The letter of invitation to contractors required that every proposal be accompanied by a certified check upon a national or state bank (payable to the NYC Comptroller) for \$150K and that within ten days after acceptance or within such further period as might be prescribed by the board, the construction was \$35 million plus an additional sum (not to exceed \$2.75 million) for terminals, station sites and other purposes. The construction was to be completed in four-and-a-half years and the term of the lasse from the citu to the constructor was fived at ifthy weres, with a renewal (at the other purposes. The construction was to be completed in four-and-a-half years and the term of the lease from the city to the contractor was fixed at fifty years, with a renewal (at the option of the contractor) for twenty-five years (at a rental to be agreed upon by the city). To secure the performance of the general contract by Mr. McDonald, the city required him to deposit \$1 million in cash as security for construction, to furnish a bond with surety for \$5 million (as security for construction and equipment) and to furnish another bond of \$1 million (as continuing security for the performance of the contract). 36 "...Under the form of proposal the route was divided into four separate parts, as follows: The entire line extends from City Hall to Kingsbridge Station on the north, and to Boston Road and Bronx Park on the east...The terms of the contract require the contractor to give a bond for \$1,000,000, to continue in force during the whole 50 years of lease, and another bond for \$5,000,000 to be released on completion of contract. The city agrees to give the contractor all facilities, and is to acquire for him all real estate needed for terminals, etc., and to pay for all real estate and the cost of the terminals with 10% profit to the contractor. The lease of the road is to begin with the completion for operation of each section, and is to continue for 50 years. At the end of that time the lease may be renewed for 25 years, at a rental not less than that paid in the last ten years of the lease...The road must be operated by other power than steam, and this power will doubtless be electric. All the lower part of the line will be underground. On Jan. 16 the Rapid Transit Commission awarded to John B. McDonald the contract for the construction and operation of the whole rapid transit line as given above."


Engineering News and American Railway Journal, January 18th 1900


37



Sub-Contractors And Sections
SECTION 1. City Hall Loop, Park Row and Centre Street to center line of Chambers Streets. Degnon Contracting Co., Sub-Contractors. Open cut. Nature of excavation-earth:
SECTION 2 From the center line of Chambers Street along Centre Street and Elm Street to the center line of Great Jones Street. Degnon Contracting Co., Sub- Contractors, Open cut, Nature of excavation-earth:
SECTION 3. Lafayette Place from the center line of Great Jones Street to Astor Place, and Fourth Avenue from Astor Place to 100 feet north of the center line of Thirty-third Street. Holbrook, Cabot & Daly, Sub-Contractors. Open cut. Nature of excavation-rock and earth;
SECTION 4. From 100 feet north of the center line of Thirty-third Street along Fourth Avenue to the center line of Forty-first Street. Ira A. Shaler, Sub-Contractor. Rock tunnel;
SECTION 54. From the centre of Forty-first Street and Fourth Avenue along Fourth Avenue to Forty-second Street, along Forty-second Street to Broadway along Bookays to be centrel lived Forty-seventh Street. Despino Contracting Co., Sub-Contractors. Copen cut Nature of exavation - such and rock; SECTION 54. From the centrel lived Forty-seventh Street and Broadway to the north end of the station at Columbus Circle, Statieth Street and Broadway. Nagatina 6.C., Sub-Contractors. Open cut Nature of exavation-earth and rock;
SECTION 6-A. From Sixtieth Street and Broadway to Eighty-second Street and Broadway. William Bradley, Sub-Contractor. Open cut. Nature of excavation- earth and rock;
SECTION 6-B. From Eighty-second Street and Broadway to the center line of One hundred and fourth Street and Broadway. William Bradley, Sub-Contractor. Open cut. Nature of excavation-earth and rock;
SECTION 7. From a junction with the main line on Broadway, easterly under private property to One Hundred and Fourth Street, along One Hundred and Fourth Street to Central Park, under the northwest corner of Central Park to the center line of One Hundred and Tenth Street and Lenox Avenue. Farrell & Hopper Sub-Contractors: Rock turnet:
SECTION 8. From the Centre line of One Hundred and Tenth Street and Lenox Avenue to 100 feet north of the center line of One Hundred and Thirty-fifth Street and Lenox Avenue. Farrell & Hopper. Sub-Contractors. in sub-let to John C. Rodgers. Open cut. Nature of excavation-earth:
SECTION 9-A. From a point 100 feet north of the center line of One Hundred and Thirty-fifth Street and Lenox Avenue to the center line of Girard Avenue in the Borough of The Bronx. McMullen & McBean, Sub-Contractors. Harlem River Tunnel;
SECTION 9-B. From the center line of Girard Avenue to the west building line of Brook Avenue and Westchester Avenue. John C. Rodgers, Sub-Contractor Open cut. Nature of excavation-earth and rock:
SECTION 10. Viaduct on Westchester Avenue, Southern Boulevard and Boston Road, from Brook Avenue to Bronx Park. Terry & Tench Co., Sub-Contractors, steel-work: E. P. Roberts, Sub-Contractor, foundations:
SECTION 11. From the center line of One Hundred and Fourth Street and Broadway to 10 feet north of the south side of One Hundred and Twenty-fifth Street on Broadway. John Shields. Sub-Contractor. Open cut. Nature of excavation-earth and rock:
SECTION 12. Manhattan Valley Viaduct, from One Hundred and Twenty-fifth Street to the north building line of One Hundred and Thirty-third Street on Bradaway. Terry & Tench, Sub-Contractors, steel-work, E. P. Roberts, Sub-Contractor, Jourdations:
SECTION 13. From the north building line of One Hundred and Thirty-third Street and Broadway, along Broadway to Eleventh Avenue, along Eleventh Avenue to the center line of One Hundred and Eichtv-first Street. James Pilkinaton. Sub-Contractor. Rock tunnel:
SECTION 14. From the center line of One Hundred and Eighty-first Street and Eleventh Avenue, along Eleventh Avenue to Hillside Avenue at Fort George. John
<ol> <li>McDoradi, Sub-Contractor. Rock turnel;</li> <li>SeCTION 15. Viaduct from Fort George nontherly to The Bronx at Kingsbridge. Terry &amp; Tench, Sub-Contractors, steel-work; E. P. Roberts, Sub-Contractor foundations.</li> <li>39</li> </ol>

Length of all sections, ft.	109,570	
Total excavation of earth, cu. yds.	1,700,228	
Earth to be filled back, cu. yds.	773,093	
Rock excavated, cu. yds.	921,128	
Rock tunneled, cu. yds.	368,606	
Steel used in structures, tons	65,044	
Cast iron used, tons	7,901	
Concrete, cu. yds.	489,122	
Brick, cu. yds.	18,519	
Waterproofing, sq. yds.	775,795	
Vault lights, sq. yds.	6,640	
Local stations	43	
Express stations	5	
Station elevators	10	
Track, total, lin. ft.	305,380	
Track, underground, lin. ft.	245,514	
Track, elevated, lin. ft.	59.766	





"John B. McDonald was born in New York City in 1847. His father, Bartholomew McDonald, was alderman for the old Nineteenth district, and made a fortune as a contractor. John B. McDonald was his father's partner and is his successor. He has made extensive improvements in San Francisco harbor, and has constructed four hundred miles of the elevated lines in Chicago, and nine miles of the elevated lines in Chicago, and nine miles of tunnel through which the city gets water from Lake Michigan; also the tunnel through which electric motors haul freight trains of the Baltimore. He is building the Jerome Park reservoir in New York. For more than twenty years Mr. McDonald studied the problem of rapid transit in New York, and he probably knows more about it than any other man. From the beginning the has been convinced that the true solution lay in an underground route, dry, brightly lighted with electricity, and with electric motive power, which avoids the vitiation of pure air and affords great speed. In building and equipping the present road he is realizing the ambition of his life." Munsey's Magazine, 1902

IITE." Munsey's Magazine, 1902 Left: John B. McDonald, the contractor who built the IRT Subway was described by McClure's magazine in March 1905 as: 42 "a solid grim man with a thick chest, brawny arms, and an iron jaw; masteriut, sei-controlled, capable."

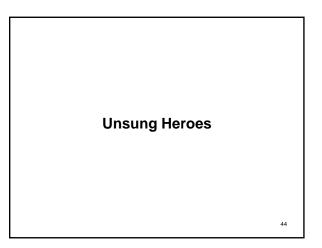
46

"...A few years ago the public regarded subway building in this city as impracticable. After I had studied the subject, I decided that the public was wrong and undertook the job. The difficulties I found were great. They have been overcome, and the tunnel problem is solved for New York. I claim no special credit, except what may attach to the completion of what has been sometimes called my contract. The public is the chief beneficiary, and it must decide who is entitled to credit." John B. McDonald

RE: excerpt from his October 27th 1904 IRT Subway opening ceremony speech




"...While the public of New York has read pages about the great engineer who designed the Subway, the far-seeing financier who backed it, and the hardy contractor who never doubted its practicability, the men who did the actual work of construction are almost strangers to the thousands who now are enjoying the benefits of their labors. The sub-contractors - they were the quiet, untiring, sturdy workers who undertook the direct responsibility of building the tunnel block by block, who saw to it that every inch was bored accurately and quickly, who ruled the men with the drills, picks, and shovels, and these sub-contractors required hardly less nerve than did those who backed the undertaking as a whole. Each separate job was a monster in itself. Each had its enormous difficulties and its uncertainties that might have meant ruin if tireless watchfulness and unbounded energy had not brought success and fortune. As soon as the contract for the Manhattan-Bronx Subway had been given to the Rapid Transit Subway Construction Company - August Belmont, President, and John B. McDonald, contractor - the company called for bids on the different sections into which the work had been divided. There were fifteen of these divisions. The boldest contractors of the city, and some from out of town, made their offers with hesitation and after much thought. Never before had the contracting business of the East faced possibilities of so much promise or of so much doubt. Out of all the firms which became engaged in the work, only two have failed to make handsome profits. It is a singular coincidence that both of these firms came from other cities...The first sub-contract to be completed was Section 5B, Naughton & Co.'s job along Broadway, between Forty-seventh and Sixtieth Streets..." 45




"Rapid Transit Tunnel sub-contracts have been awarded as follows: Carnegie Steel Co. is to furnish the 72,955 tons of structural steel and iron to be used; the Sicilian Asphalt Co. will lay 775,795 sq. yds. of asphalt waterproofing, and the United Building Material Co. will furnish the Portland and other cement. To the Degnon-McLean Construction Co. is awarded Sections 1 and 2, including the post-office loop to Chambers St. and Chambers to Great Jones, on Elm St., for \$1,250,000 and \$2,000,000, including in the latter \$500,000 for shifting sewers and \$100,000 for shifting 36-in. main and other water pipe. Mr. E. J. Farrell has Section 7, from 103d to 110th St. and Lenox Ave.; and Section 8, from 110th St. to 100 ft. beyond 135th St. and Lenox Ave.; the two bids approximate \$1,600,000, including for this 4,100 ft. of rock tunnel. Mr. John C. Rogers has Section 9, joining the Farrell contract, going under the Harlem River and then east to Brook Ave.; the price is about \$2,000,000. Mr. John Shields has Section 13, from 133d St. to 181st St., and Section 14, from 181st St. to Hillside Ave. The sub-contracts for Sections 3, 4, 5, 6 and 10, 12 are not yet announced..."

The man who had most sub-contracts and the most difficult problems of construction was Michael J. Degnon (above). The sub-contracts for Sections 1, 2, and 5A of the tunnel were bid by the Degnon-McLean Contracting Company, but the firm was dissolved later and the Degnon Contracting Company to twork. The Degnon contracts totaled \$8.5 million, including the lower Broadway part of the Brooklyn Extension tunnel. The three sections of the Manhattan-Bronz line represented slightly less than \$6 million. Degnon's most difficult tasks included the excavations under Park Row (where be had to keep four trolley tracks in operation as the earth was removed and the tunnel built beneath), the City Hall Loop (whose course required burrowing under the foundations of the old Times Building and bisecting several Post Office vaults), digging through quicksand (where a lake once existed in the Canal Street neighborhood), supporting 42nd Street's heavy traffic (over excavations, under softinous rock) and the handling of many underground obstructions, such as pipe lines, elevated railroad supports and sewers.<sup>47</sup>





William Bradley's bid for Section 6A-B of the IRT Subway was approximately \$500K (he was the sole bidder). The work included many of the "binding points" of the tunnel line - engineering tasks that made the contract a dangerous one to undertake. While it was William who the contracted the work, his active share in the work was no less than that of his brother; James. The tunnel-building efforts of the Bradley Brothers in the vacant plot bounded by 86<sup>th</sup> and 87<sup>th</sup> Street's, Broadway and Amsterdam Avenue, is a good example of the complexity of the tunnel work. Rock-crushing machinery, blacksmiths' shops, repair yards, wheelwrights' layouts, supply and storage houses and all the other requirements of rock tunneling were provided as well as a compressed-air plant on the riverfront, from which came (through long pipes) the power that operated the rock drills along the section (all the machinery was operated by compressed-air).<sup>49</sup>







Above: caption: "View from the North Portal of Central Park Tunnel, looking towards Lenox Avenue, 1901"



"My experience on public work has taught me sufficient knowledge of strength of material and of force and its effects to utilize them, and how to make use of one to withstand the other. Instead of unwatering the site of the Harlem River tunnel with the use of a coffer dam, thereby resisting the force of the water, as heretofore was customary in doing such work, I used the force produced by the weight of the water above the bed of the river to maintain under the water an air space in which the tunnel was built."

such work, I used the force produced by the weight of the water above the bed of the river to maintain under the water an air space in which the tunnel was built." Durcan D. McBean RE: the contract for the Harlem River work (Section 9A) was awarded to the firm of McMullen & McBean for their winning bid of 51.5 million. McBean built the top half of the tunnel in a pontoon - a floating open box, and used the top half of the tunnel as a roof for the chamber in which was built the lower half. It was the first sub-aqueous tunnel ever built with a pile and concrete foundation to support it. Where McBean's contract ended (at Gerard Avenue, Bronz), began Section 9B. The sub-contract was awarded to John C. Rodgers, who later made a deal by which he added the greater part of Socion 8 to his contract, which was the Lenox Avenue division, extending north from 110°<sup>m</sup> Street and Central Park. It had been undertaken initially by *Farell, Hogner & Co.*, the Imm to which Rodgers belonged. The firm division of the east-side branch of the IRT Subway, beginning at 103° Street and Broadway and ending at 110° Street and Lenox Avenue (after going under a corner of Central Park). All the work was done by underground tunneling (Hrough rock. Section 8 extended up Lenox Avenue to 135° Street. 52










"...On April 16 the Carnegie Steel Co. took the contract to manufacture 74,326 tons of structural steel and about 4,000 tons of steel rails for this work...this contract requires the Carnegie Works to manufacture 22,439 tons of steel beams, 20,466 tons of riveted steelwork, 7,921 tons of steel columns, 23,500 tons of steel viaduct, and 4,064 tons of steel rails, or a total of 78,390 tons of finished steelwork. It has already been stated that this is the largest contract for steel ever undertaken by a single steel-maker for a single engineering work. It is as much steel as would be required to lay 556 miles of railway track with 80-lb. rails..." Engineering News and American Railway Journal, May 24<sup>m</sup> 1900 Boors present-day view of steel arch span known as the Manhattan Valley Viaduct (looking southeast






<u>Left</u>: consulting engineer *Evelyn P. Roberts'* job was to lay concrete foundations for the viaduct sections. Though the smallest of all the subcontracts, it presented some unique difficulties. Each of the concrete bases for the elevated steel pillars had to be imbedded with great care as there were places where subsurface pipes and/or sewer lines were penetrated causing long delays.

Right: John Shields had the work on Section 11, the first section of the west-side branch (from 104th to 125th Street and Broadway). His oldest son John Jr., superintended while he provided general supervision. 58 Two younger sons; Robert and Henry, assisted.

"...The McCabe Brothers, who undertook the deep tunnel under Washington Heights north of One Hundred and Fifty-seventh Street and the section just south of that point, had made a reputation in Baltimore, chiefly because of their work as sub-contractors under John B. McDonald in building the Baltimore and Ohio tunnel beneath that city. The firm of Holbrook, Cabot & Daly had won its spurs on the subway in Boston. They tackled Section 3 of New York's tunnel, including the Union Square rock blasting. Like the McCabes, they miscalculated and put in too low bids, though they did not go to the wall and were able to finish their work, while the Baltimore firm succumbed to its troubles in less than two and a half years after the tunnel was begum...Section 3, from Great Jones Street and Lafayette Place to Fourth Avenue and Thirty-third Street, went to the Boston firm of Holbrook, Cabot & Daly. Frederick Holbrook was the working member of the firm, and despite his financial reverses, he did his work well to the end. A miscalculation as to the expense of the rock work on the east side of Union Square is said to have been the chief cause of the firm's loss, and then there was the suit won against the contractors by the Everett House, whose proprietor claimed damages on account of the noisy power plant in front of his doors. After the firm got into difficulties there was a reincorporation. The Holbrook, Cabot & Daly Daly Construction Company, with added capital furnished in the nick of time, continued the work. Later, when the building was nearly over, there was another reorganization, the company becoming Holbrook, Cabot & Rollins..." The New York Times, November 6<sup>th</sup> 1904




When the Baltimore firm of McCabe Brothers got into financial difficulties, their contract for Section/s 13 and 14; extending from 135<sup>th</sup> Street and Broadway to Hillside Avenue (beyond Fort George), was taken over by the General Contractor (J.B. McDonald), but the actual work devolved upon their superintendent Rufus P. Hunt. Though only a salaried employee, Hunt won a solid reputation by his handling of the job. The bid of the McCabe Bros. was roughly \$3 million and their work included the deep three-mile tunnel under Washington Heights (2.25 miles of which was entirely underground work and the balance; three-quarters of a mile, was open-cut work). He was also in charge of the Jar-ome Park Reservoir for McDonald.




"...On April 16 a contract was also awarded to the United Building Material Co. to supply 1,500,000 barrels of cement...the contract for supplying cement for this road is the largest ever undertaken by a single firm for a single engineering work. In round figures this contract calls for 1,500,000 barrels, or approximately 300,000 tons of cement. Of this total amount about 1,250,000 barrels will be Portland cement. The significance of these figures is perhaps best made plain by a few comparative statements. In 1896, or say five years ago, all the Portland cement works of the United States had an annual output of less than 1,000,000 barrels, and in 1886, or fifteen years ago, less Portland cement was consumed annually in the United States than will be used in this one piece of work...Altogether about 490,000 cu. yds. of concrete will be employed for this purpose. To make this concrete the cement must be mixed with from 2 to 2.5 times its bulk of sand, and from 4 to 6 times its bulk of broken stone..."

Engineering News and American Railway Journal, May 24th 1900

62




turned out to be a profitable one. Major Shaler was killed by a falling boulder in the turned explosion, then the cave-in near Thirty-seventh Street. After the sub-contractor's death the work was carried on under the supervision of the general contracting company in the name of the Ira A. Shaler estate. The Belmont interests had to buy up a lot of property damaged by the cave-in, and there were other costly settlements, but despite this the company came through safely. The cave-in was due to a change in the plan by which the turnel was made to run nearer to the foundations of buildings on the east side of Park Avenue..." 63 Robov: caption: "Park Avenue, East Heading"




"...It was the intention of the Rapid Transit Engineers to provide special galleries on each side of the subway, and locate the water and gas and other mains within them. Provision was made for these galleries wherever it was possible to use them, and steel was ordered and considerable excavation done in Elm Street, at a cost of about \$35,000. The galleries were abandoned, however, because of opposition encountered from the heads of the Sewer, Water and Gas Departments, who raised various objections of a more or less trilling nature. The Rapid Transit Commission, considering that it was its duty to build the tunnel rather than press the question of the pipe galleries to the point of becoming involved in legal complications and delays, decided to leave the question of pen for future consideration. While we do not dispute the wisdom of the pulliding of the tunnel. At present the pipes are merely suspended from falsework during the construction of the subway, and after a section is roofed the soil is filled in around the pipes, leaving them in the unsatisfactory condition which necessitates pulling up the roadway whenever repairs or changes are to be made..."





pipes, such as those for compressed air, steam, on the tork of the suspended from the other pipes, such as those for compressed air, steam, etc., might be suspended from the roof or carried on brackets extending from the side walls. The galleries would be entered by manholes, or other suitable means of communication, and pipes could be repaired, renewed or inspected without any disturbance of the surface of the street. The construction of the An injection in the standard of the mass of the least of the standard of the mass of the least of the standard opportunity to build along one or both sides of the subway special gamenes to contain these pipes appealed at once to the engineers in charge of the scheme...It is to be regretted that the pipe galleries have been abandoned, chiefly, it would seem, as the result of pressure of a semi-political nature brought to bear upon the Railroad Commission..." Scientific American, May 25<sup>th</sup> 1901 <u>Above</u>: caption: "Typical section through the Subway, showing the Pipe Galleries as they should for be constructed."

constructed



The contract (which covered about wo-hundred pages) was minute ir detail as to the work to be done and gave sweeping powers of supervision to the city through the Chief Engineer of the Rapid Transit Board (RTB) who, by contract, was made arbiter of all questions, conflicts etc that might arise as to the inter-pretation of the plans and/or specifications. The city was fortunate in securing for the preparation of plans the services of William Barclay Parsons (left), one of the foremos engineers in the country. For years as Chief Engineer of the RTB, he had studied and developed the various plans and it would be Parsons who would tirelessly superintend, on behalf of the city, the work to completion.

68

"I was thirty-five years of age when I became Chief Engineer of the Rapid Transit Commission. When I look back now I am glad I was not older. I doubt if I could now undertake or would undertake such a work under similar conditions. But I had the enthusiasm of youth and inexperience. Had I fully realized all that was ahead of me, I do not think I could have attempted the work. As it was I was treated as a visionary. Some of my friends spoke pityingly of my wasting time on what they considered a dream. They said I could go ahead making plans, but never could build a practical, underground railroad. This skepticism was so prevalent that it seriously handicapped the work."


## William Barclay Parsons

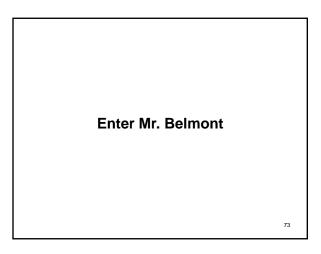
RE: excerpt from comments made in July 1913. On December 1st 1904, Parsons resigned as Chief Engineer of the RTB. The great work which he had mentored was nearly finished - the greater part of it in successful operation, and he sought to resume private practice in his profession. Later he became consulting engineer for the Interborough Rapid Transit Company (IRTC). The first New York subway stands as a monument to his skill, courage and foresight as an engineer. 69

"...From the very first it has been the policy of the engineers of the road to make it a sim qua non, that the rapid transit road must be essentially a high-speed system, which will no merely possess an enormous carrying capacity, but will also transport passengers at speed that has never been approached by any other road on the island. From the presen terminus at City Hall Park, express trains are to be dispatched during the rush hours at two terminus at City rain Park, express trains are to be dispatched during the fush nours at two minutes' intervals. They will make stops at Fourteenth, Forty-second, Seventy-second Ninety-sixth Streets, and the whole run to One Hundred and Fifty-seventh Street will be made in 16.5 minutes...The average running speed of the Rapid Transit express trains including stops, will be 38 miles per hour; and this means that, at times, the speed will ris to 50 miles an hour, and occasionally over that. The local trains will have an average speed to 50 miles an hour, and occasionally over that. The local trains will have an average speec of 18 miles per hour, which is about 50 per cent greater than that of the present local trains on the Manhattan elevated roads. The express stations will be located at intervals of a little less than two miles, while the local stations will average about four to the mile. At one time the question of increasing the number of express stations was mooted, but the Rapid Transit Commission, by advice of its engineers, wisely decided that, since the system was to provide, primarily, an express service, it would defeat the end in view to multiply the stops. It was further urged that the high speed of 18 miles per hour of the local service rendered it unnecessary to multiply the express stations, and his own particular stopping relace, but fast local service. place, by the fast local service. That an average speed of 18 miles per hour can b maintained with stations only a quarter of a mile apart is due to the rapid acceleration whic is possible by electric traction.. entific American, May 25th 1901

70

...Another marked characteristic of the Rapid Transit Subway, as distinguished from most other underground railroads, is that the principles of the modern skyscraper are applied in its construction, the roof and sides being supported by steel frames composed of transverse steel beams and light steel columns. With a cement floor and the sides and roof made waterproof and even damp-proof, and then lined with cement, the interior of the tube when completed will, as a matter of fact, look like solid whitewashed stone, but, as in the case of the sheathing of the skyscraper, this will be only a shell. The elimination of grade-crossings and the insertion of "islands" between the tracks at the various express stations, so that by the means of raised passages passengers may transfer from local to express trains, and vice versa, at will, are other noticeable features of the design. It is by such a scheme that the engineers hope to attain a maximum of speed and carrying capacity Neither the plan nor the carrying of it out in steel and blasted rock could be spectacular. It is rather a task requiring vast patience and the ability to simplify a mass of intricate details ... Century Magazine, October 1902





When the bid was accepted by the city, no arrangements had been made for the capital necessary to carry out the contract. After its acceptance McDonald not only found little encouragement in his efforts to secure the capital, but discovered also that the surety companies were unwilling to furnish the security required of him except on terms impossible for him to fulfill. It was obvious when the surety companies declined the issue that the whole rapid transit problem was thrown open. After all, the attitude of the surety companies was, in reality, a reflection of the general feeling of business and railroad men towards the venture. During the thirty-two years of rapid transit discussion (between 1868 and 1900), every scheme for rapid transit had failed because responsible financiers could not be found bold enough to take the project on. The scheme finally adopted had put all of the risk upon private capital and left none upon the city while the success of the undertaking depended almost entirely upon the financial backing of the contractor. The requirements of the RTA were rigid and forbade any solution of the problem which committed the city to share in the risks of the undertaking. The crucial point in the whole problem of rapid transit which NYC had struggled for so many years had beer reached. Failure appeared inevitable. 74

"Circumstances have made it necessary for me to apply to you honorable body for a further extension of time in which to furnish the securities required by the contract to construct and operate the rapid transit railroad. When I made my bid I had what I believed to be satisfactory assurances that they (the three surety companies named in the bid) would go on my bond in case the contract was awarded to me But when, after the award, I renewed my application to them, I found them disposed to impose conditions which were unexpected and much more onerous than I had anticipated when I named them as sureties in my proposal. Negotiations lasting over ten days resulted in the statement o the companies of requirements which I deemed unreasonable, and with which, on short notice, I was not prepared to comply. They were finally unwilling to execute the sureties unless cash or its equivalent representing the full amount of their bonds was practically set apart for them. On the 31st I notified the companies that it was useless to continue negotiations on those lines, and since that time I have been planning to substitute other sureties in their place and stead. I feel reasonably certain of providing such substitutes within a reasonable time, providing that the commission will grant me a further extension .... John B. McDonald

75

Engineering News and American Railway Journal, February 8th 1900

It was at this critical point that McDonald sought the assistance of August Belmont, Jr. There was no time for indecision or delay. The necessary capital had to be found, the required security given and an organization for building and operating the railroad established. Belmont, looking through and beyond the intricacies of the RTA and the complications of the contract, saw that he who undertook to surmount the difficulties presented by the attitude of the surety companies would solve the entire problem. He quickly realized that the responsibility for the entire undertaking must be centralized in one person with an efficient organization in-place to back him up. Belmont took the matter up directly with the *Board of Rapid Transit Raliroad Commissioners* and presented a plan for the incorporation of a company to acquire the security required for the performance of the contract, to furnish the capital necessary to carry out the work and to assume supervision over the whole undertaking. Application was made to the *NYS Supreme Court* to modify the requirements with respect to the sureties and the new corporation was to execute as surety a bond for \$4 million, the additional amount of \$1million to be furnished by other sureties. This additional amount (in cash or securities) was to be deposited with the city as further security for the performance of the contract. The plan was approved by the board and, pursuant to the plan, the *Rapid Transit Subway Construction Company* (RTSCC) was organized. The NYS Supreme Court granted the application to modify the requirements and the contract was executed on February 21<sup>st</sup> 1900. As president and active executive head of the RTSCC, Mr. Belmont perfected its organization, collected the staff of engineers under whose direction the work was to be done, supervised the letting of sub-contracts and completed the financial arrangements for carrying out the work.

76

"New York underground rapid transit railway matters have reached a more settled condition since our last issue was published. Under the arrangement agreed to by the Rapid Transit Commission, respecting the securities required of the successful contractor, Mr. John B. McDonald, August Belmont & Co., proposes: To organize a corporation with a capital of \$6,000,000; to secure deposit of 20% of this capital on organization, 20% on May 1, 20% on Nov. 1, and the balance as called; to enter into contract with Mr. McDonald to promote the construction of the tunnel road; to accept the proposal of the board to secure from the Appellate Division a modification of the requirements by striking out the provision requiring to modification of the requirements by striking out the provision requiring the minimum amount to be taken by each surety from \$500,000 to \$250,000; to arrange that Mr. McDonald is to furnish the \$1,000,000 continuing bond with sureties who will justify in double that amount; to await the passage of an act of the legislature amending the rapid transit act by permitting the deposit of securities satisfactory to the board and of the value of \$1,000,000 in lieu of the continuing bond; to execute as surety Mr. McDonald's bond to secure the performance of the contract for construction to the amount of \$4,000,000, which will be accepted by the board; to cause the \$1,000,000 cash required by the city, to cause the beneficial interest in the bonds to be required of sub-contractors to be assigned to the city so far as may be necessary. Summarizad, therefore, the city will have in hand at once in cash and securities for the execution of the contract \$8,000,000 instead of the \$7,000,000 required under the call for bids..." Engineering News and American Railway Journal, February 15<sup>m</sup> 1900 DIRECTION OF CONTRACT OF CONTR

"...The people do not realize what this Belmont monopoly has already come to be. It is not only the greatest combination of street-car interests New York ever had, but it promises to be the most piratical. The aim of Belmont - and the European Rothschilds behind him - is complete monopoly. Already he controls the Subway and all the elevated railroads in Manhattan, he owns the surfacecar lines in Long Island City, and he has just acquired the old perpetual franchise of the Steinway Tunnel to Brooklyn; and he is on the way to obtain other important rights...It is to be noted, also, that large profits are accruing to Belmont from advertising privileges in the Subway, and that there are also provisions in the contract for a freight and express service and even parlor car service in the Subway "

that there are also provisions in the contradfor a freight and express service and even a parlor car service in the Subway " McClure's magazine, March 1905 Left: caption: "Giant Proportions of the New Belmont Monopoly. The diagram shows the number of street-railway lines already control by August Belmont." 78



"The New York Underground Rapid Transit Railway was formally placed under construction on March 24 and actual construction was begun by one of the subcontractors on March 26. The formal opening of the work on March 24 consisted in the digging of the first shovelful of earth by Mayor Robert A. Van Wyck, the fixing of a memorial tablet to mark the spot and the reading of speeches by the Mayor and Mr. Alex. E. Orr, President of the Rapid Transit Commission. Actual work was begun on March 26..." Forineering News and American Pailway. Journal March 20th 1900 79

Engineering News and American Railway Journal, March 29th 1900 Above: caption: "Bronze Tablet commemorating Beginning of Construction"




Under the terms of the contract, "Equipment" included: rolling stock, all machinery and mechanisms for generating electricity for motive power, lighting and signaling, the Power House, substations and the real estate upon which they were to be erected. Belmont saw from the beginning the importance of providing this equipment and early in 1900 (immediately after the signing of the contract) turned his attention to selecting the best engineering experts and began planning the organization of an operating company. 80


Left: August Belmont, Jr.


"...Of course, the Subway is nominally owned by the city...At the end of fifty or seventy-five years, when our greatgrandchildren get control of the Subway, the Belmont corporation, protected by a cast-iron contract that gives them an unregulatable five-cent fare, will have paid untold millions in profits. In Boston, the city not only built the subway, but kept control of it. And Boston found a subway easy to build and to lease on these terms. But the commissioners claim that under the circumstances which existed at the time the contract was signed - a combination of Van Wyck and postpanic times - they made the best terms possible to get a subway..."

81

McClure's Magazine, March 1905










Above: caption: "Photograph depicting the junction of the Second and Third Avenue Elevated ("EL") line/s at Chatham Square in Manhattan (when the trains were still hauled by small steam locomotives)."

"That the enterprise in its results has been conspicuously successful, should be the subject of cordial congratulations by all citizens...At a time when there are so many ill-digested and ill-considered plans under discussion, having for their object not only municipal ownership, but municipal operation of transportation lines, the State of New York has reached the true solution of this problem - that municipal participation is justified to the extent of furnishing credit for the construction of such a work, but should stop short of the operation of the property when constructed. To private interests should be committed the risks and the burden as well as the profit of constructing, equipping and operating the road, the latter not being within the governmental functions or other legitimate province of a municipality." August Belmont, Jr.


RE: excerpt from his IRT Subway dedication speech; October 27th 1904



"Without rapid transit Greater New York would be little more than a geographical expression, It is no exaggeration to say that without interborough communication Greater New York would never have come into being...When the Brooklyn Bridge was opened Greater New York was born. Every addition to transit facilities has stimulated her growth, which can only reach its full development when a complete system of rapid transit shall be rapid in fact as well as in name...If this new underground railroad which we are about to open proves as popular and as successful as I confidently expect it to be it will be only the first of many more which must ultimately result in giving us an almost perfect system of Interborough communication..."


RE: excerpt from his October 27<sup>th</sup> 1904 IRT Subway opening ceremony speech

88



"Controller used by the Hon. George B. McClellan, Mayor of the City of New York, in starting the first train on the Rapid Transit Railroad from the City Hall station, New York, Thursday, Oct. 27, 1904. Presented to the Hon. George B. McClellan by August Belmont, President of the Interborough Rapid Transit Company."

RE: inscription on controller handle (left) used by Mayor McClellan who served as motorman (with assistance) of the first IRT Subway train starting from *City Hall* station all the way to 103<sup>rd</sup> Street, October 27<sup>th</sup> 1904

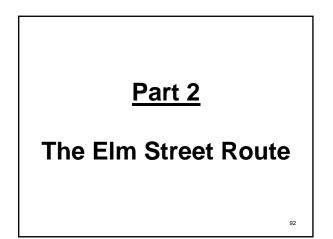


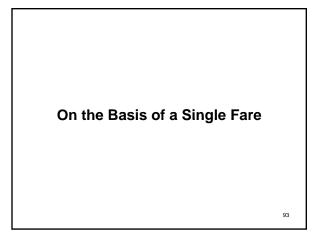
"The story of the travail of a modern city in bringing forth a great public work: how the will of the people, opposed by the street-car monopolies, deflected through the Political Boss, ineffectively enforced by the Rapid Transit Commission, blunted by its own dumbness, finally found expression in a great work..."

91

95

McClure's Magazine, March 1905

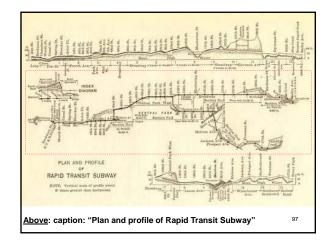




"...the great traffic problem which confronts the city is how to provide more adequate means of communication for the portion of Manhattan Island which lies south of 125th Street, where over eighty per cent of the combined population of the Boroughs of Manhattan and the Bronx reside...Your Commission has wisely recognized in all of its plans that the great majority of the population of New York who daily travel to and fro between their homes and their places of business can afford but a single fare for each trip, and that the best rapid transit system is the one which provides for a single fare advantageous routes for the greatest number of people...The inadequacy of the present service upon the surface lines is due largely to the fact that they are now compelled both to carry people long distances and to distribute them in the same surface cars. This would be remedied by a system under which people could be carried for long distances by underground routes, and distributed by the surface cars, without any increased charge to the passenger. You most aptly described the line best calculated to meet this situation when in your statement to the Rapid Transit Commission on December 17th, 1903, you suggested 'a north and south line extending at least as far north as the Harlem River . . . and assuring an extensive system of transfers on the basis of a single fare... RE: excerpt from a letter from Thomas F. Ryan to Alexander E. Orr, President of the 94 RTC, February 25th 1904

The Letter "Y"


... If you imagine an enormous capital letter Y, with its base resting at the City Hall Park, and the top of the main stem at One Hundred and Fourth Street; with its right prong ending at Bronx Park, and its left prong ending at Kingsbridge, you will have a rough outline picture of the route of the new road. The whole system will extend over twenty one linear miles on Manhattan Island and in the Bronx. What we will call the main line, from City Hall to One Hundred and Fourth Street, is about seven miles long, and each of the branches is of about the same length. In the far northern part of the city, where the lines cross valleys and low ground, the tracks will be carried on viaducts in the open air - an improved plan of elevated railroad structure. A little more than fourteen miles of the road will lie underground, and it is this part of the work; of course, which has given rise to practically all the problems. The road will be four tracked as far as One Hundred and Fourth Street, the outer tracks devoted to way trains and the inner ones to express trains. The express and way trains will continue to the eastern and western ends of the road, but with only two tracks on each branch ... John B. McDonald, 1902



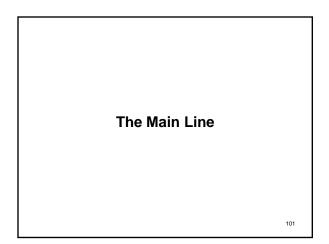


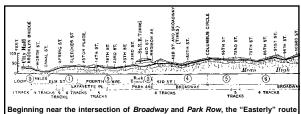
The selection of route for the IRT Subway was govern largely by the amount which the city was authorized The selection of route for the IRT Subway was governed largely by the emount which the city was a suthorized by the RTA to spend. The main object was to carry to and from their homes in the upper portions of Manhatan Island the army of workers who spent their day in the offices, shops and warehouses of the lower portions. Thus, it was obvious that the general direction of the router's must be north-south and that the line must extend, as nearly as possible, from one end of the island to the other. The route propsed by the Rapid Transit Board in 1895 (after municipal ownership had been approved by the voters in the fail election of 1834) extended from the Battery to 185th Street on the west-side and to 1464h Street on the east-side of Manhattan. This plan was rejected by the NYS Supreme Court because of the anticipated cost of running the line under Broadway: It was alos suggested by the Cavif that the Subway should extend further north. To conform as nearly as possible to the views of the court, the RTC propsed (in 1897) the so-called "EID Street Route." The plan finally adopted, which reached from the area near the General Post-office, City Hall and Brooklyn Bridge Terminal to Kingsbridge (in the Bronch while interfacing with Grand Central Station at 24nd Street Subsequently, by the adoption of the on the Western Branch and to Bronx Park on the Eastern Branch while interfacing which Grand Central Station at 42nd Street. Subsequently, by the adoption of the Brooklyn Extension, the line was extended down Broakway to the southern extreme of Manhattan, under the East River to Brooklyn. Left: caption: "View of Genaral Post Office south of City 98 Hall, Park Ros & Broadway"

...The rapid transit commissioners first made careful surveys, and a most exhaustive search of all the city maps, plans, and records, in order to select the route which would best serve the public, and along which the fewest obstacles would be encountered. They selected the City Hall Park as the ideal starting point, and Elm Street, Lafayette Place, and Fourth Avenue as the easiest route north. At Forty Second Street the line curves westward, cutting under the building on the corner, which happens to be a drug store. It runs west to Broadway, along which it continues to One Hundred and Fourth Street. Thence the western branch goes by tunnel and elevated viaduct along Broadway and Eleventh Avenue to Kingsbridge. The eastern branch runs under half a mile of Central Park and along Lenox Avenue, dives under the Harlem River, and thence proceeds along Westchester Avenue and the Southern Boulevard to the Bronx Park ... " John B. McDonald. 1902 99

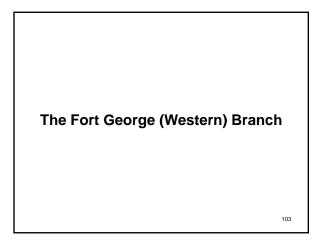



will be used for express-trains, continues northward seven miles more to Kingsbridge, while a branch line of two tracks will swing off to the right, pass under the Harlem River at Bron. Avenue and One Hundred and Forty-fifth street, and thence on to Bronx Park and the Zoo also a distance of seven miles. The local trains will be run at an average speed of fourteer miles an hour, stopping at stations one quarter of a mile apart, just about as the presen elevated trains are operated; while the express-trains will have stations only about ever mile and a half and be capable of attaining a speed of at least thirty miles an hour..."100 Control Marging October 1992 entury Magazine, October 1902



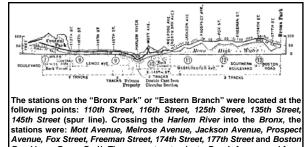


of the IRT Subway extended under Park Row, Center Street, New Elm Street, Eln Street, Lafayette Place, Fourth Avenue (beginning at Astor Place), Park Avenue 42nd Street (and Broadway) to 125th Street where it passed over Broadway by viaduct to 133rd Street then under Broadway again to and under Eleventh Avenue to Fort George where it came to the surface again at Dyckman Street and continued by viaduct over Naegle Avenue, Amsterdam Avenue (and Broadway) to Bailey Avenue, at the Kingsbridge station of the New York & Putnam Railroad, crossing the Harlem River Ship Canal on a double-deck drawbridge. The length of this route was 13.5 miles of which about two miles were on viaduct. The stations began at the base of the Y and followed the route up (north) to the fork at 103rd Street and Broadway (a.k.a. "Main Line"). From Borough Hall Manhattan to the 96th Street station, the line was four-track.






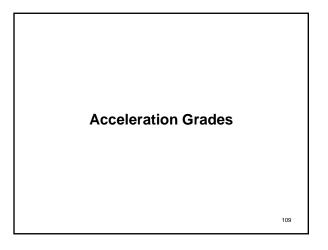






stations were: Mott Avenue, Melrose Avenue, Jackson Avenue, Prospect Avenue, Fox Street, Freeman Street, 174th Street, 177th Street and Boston Road (near Bronx Park). There were two tracks to Brook Avenue and from that point to Bronx Park there were three tracks. On the Lenox Avenue spur to 148th Street there were two tracks. There was a storage yard on the surface at the end of the Lenox Avenue spur, at 148th Street and a third on an elevated structure at Boston Road and 178th Street. Also, there was a repair shop and inspection shed on the surface adjoining the spur at the Harlem River (from 148th to 150th Street/s.) 106















"In the new subway in New York crowding will be eliminated by the simple device of providing one stairway for entrance and one for exit, and by making the platforms large enough to accommodate several hundred persons at once. There will be broad staircases, of easy grade, ticket booths designed with reference to appearances as well its use, and the stations will have lofty vaulted ceilings well lighted by day through bullseye glass and at night by electric lamps..." Harper's Weekly, January 31<sup>st</sup> 1903 <u>Above L&R</u>: postcards of the interior of the 23<sup>rd</sup> Street IRT Subway station <sup>112</sup>

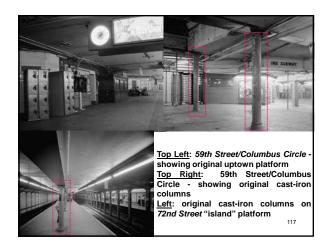
Of forty-eight stations on the IRT route, thirty-three were underground eleven were on the viaduct portions of the line and three were partly on the surface and partly underground while one was partly on the surface and partly on a viaduct. The underground stations were at street intersections and, except in a few instances, occupied space under the cross street/s. The station plans were varied to suit the conditions of the different locations, the most important factor in planning them having been the amount of available space. The platforms were from 200 to 350-feet in length and about 16-feet in width (narrowing at the ends) while the center was larger or smaller, according to local conditions. As a general rule, the footprint of each station extended back about 50-feet from the edge of the platform. At all local stations (except at 110th Street and Lenox Avenue) platforms were located on the outside of the tracks. At Lenox Avenue and 110th Street there was a single island platform for both uptown and downtown service. At express stations there were two island platforms between the express and local tracks; one for uptown and one for downtown service. In addition, there were the usual local platforms at Brooklyn Bridge, 14th Street and 96th Street. At the remaining express stations; 42nd Street and 72d Street, there were no local platforms outside of the tracks; local (a.k.a. "way") and through trains used the island platforms.




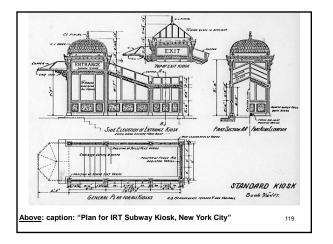


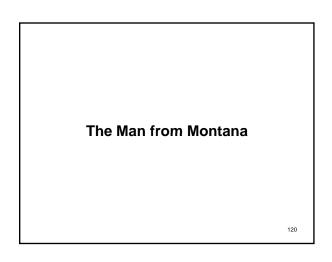


Above: single island platform - 110th Street/Central Park North











....As we emerge upon the surface the Montana Man speaks again. 'You have given me the most interesting experience that a man can have in New York. Other cities have tall buildings, even great bridges, but no city has anything to compare with your subway. I have ridden in the Paris underground and in the famous London 'tuppenny tube,' but this is far superior to either, both in speed and in attractiveness. You New Yorkers may not realize the fact, but it, and the others of its kind that are sure to follow, will prove to be the most important influences in the city's development that have been evolved thus far in its history. Nothing human is perfect, and there is just one serious fault with this magnificent rapid transit line.' 'And that is?' 'These ugly exits and entrances stuck in the middle of the sidewalks. The entrances should be off the street, through the ground floors of buildings, as they are in the London system But that can be remedied. As a whole, the subway is something of which not only New York but the whole country may feel proud.' 'Thank you,' I say, and I feel that at last I have succeeded in leaving a lasting impression of New York's greatness with the Man from Montana. Outlook Magazine, November 1904






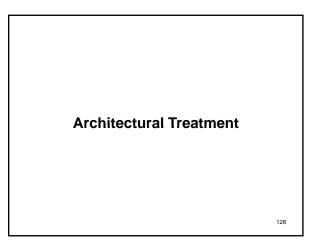







"...For most of the way the road runs through a covered trench, its roof frequently touching the street surface. In very few cases will passengers have to walk more than fourteen feet down stairs from the street to the railroad platforms. At stations, the waiting rooms, tracks, and platforms will be roofed with thick glass at the street surface, so that sunlight will abound...The tunnel will be thirteen feet high inside, and its width will be fifty feet, except where there are side tracks, which will make it eighteen feet wider..." John B. McDonald, 1902





"All of these stations have been designed with great skill with a view to make them pleasing and attractive in appearance, and to afford the maximum of convenience to the passengers. The architectural treatment consists in the avoiding of flat barren walls, by furnishing them, where not roofed, with a fine cornice and ornamental railing, and where in tunnel, by dividing them into panels by means of pilasters with a cornice and molded base. These panels are covered with porcelain tiles, and the small arches in the station roofs are made with bricks of the same material. Porcelain was used instead of enameled brick, as it was feared the polished surface of the latter might be thrown off by frost..." William Barclay Parsons








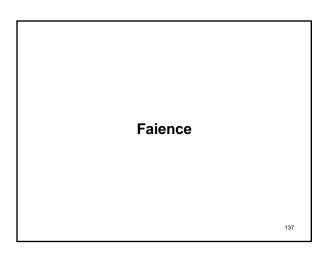
The RTC contract of 1900 stated that "...the railway and its equipment constitute a great public work. All parts of the structure where exposed to public sight shall therefore be designed, constructed, and maintained with a view to the beauty of their appearance, as well as to their efficiency..." By calling for a resolution between art and utility, the contract would ensure that New York City's Subway would outdo its European counterparts. Since construction began long before they were appointed, architectural consultants *Heins & Lafarge* needed to work fast. They relied upon the model they knew best and brought several techniques they were already using at the *Bronx Zoo* to the Subway project. These included polychromed tile arches, vaulted ceilings and ornamental plaques. The challenge was to give each station a distinct character with appropriate decorations that ceramic or glass tile durable enough to withstand dampness and frequent scrubbing. They also used the ancient technique of mosaic and the relatively new one of glazed terra cotta. This latter technique was used to fashion a variety of ornaments: egg and dart moldings and key borders, scrolls, rosettes, leaves, garlands, cornucopias and wreaths. These patterns surrounded passengers with a feeling of the familiar, giving a sense of comfort and even luxury to what could have been an anxiety producing experience; traveling underground.


133




...All the ornamentation has been designed to help the passenge recognize his station without the necessity of listening for the announcement of the guard or reading the signs. Express stations at the City Hall, Fourteenth Street, Forty-second, Seventy-second, and Ninety sixth streets naturally divide the local stations into groups. For each group a general scheme of decoration has been devised, and no two stations in a group are decorated in the same colors. For example, the ornamentation of all stations between the City Hall and Fourteenth Street will be characterized by long horizontal lines. The walls will be a white glass tile, the cornices of glazed terra-cotta, and the prevailing color of cornice and name panels will be, at the Worth Street station, dull green; at Canal, yellow; at Spring, white; at Bleecker, blue; and at Astor Place, bright green. Between Fourteenth and Forty-second streets, the decorations will be richer, and in panels instead of horizontal lines. Designs significant of the locality will be used wherever they can be appropriately. At Astor Place, beavers will appear in the designs; at Thirty-third Street, eagles, at Columbus Circle, Fifty-ninth Street, caravels; at One Hundred and Sixteenth Street, the blue and white of Columbia University. In other words, while no series of railway stations in the world will be so attractive to the eye as those of the Subway, there will be no meaningless ornamentation..." Harper's Weekly, January 31st 1903 135













Maria Longworth Nichols; daughter of a wealthy Cincinnati patron, started Rookwood Pottery in 1880. Examples of the pottery it produced were awarded gold medals at the Universital Exposition in Paris in 1889. In 1902, the company formed an architectural department and received a large order for ornaments to be used in the IRT Subway stations. Rookwood Pottery produced the decorative faience for the 23rd, 79th, 86th and 91st Street station/s as well as large plaques at Wall and Fulton Street/s. Eugene Atwood, who had been a partner with William Greuby in Boston, formed the Hartford Faience Company in 1894. They produced a wide range of architectural products, many of which were used in New York City buildings, until about 1913. Thereafter, the company made ceramic electrical fixtures. Fine examples of their ornamental plaques can be seen at the South Ferry and Borough Hall Brooklyn station/s.

Instructs. Fine examples of their ornamental plaques can be seen at the South Perry and Borough Hall Brooklyn station/s. <u>Above</u>: plaque at South Ferry station by the Hartford Faience Company. Faience plaques were made in plaster molds which allowed them to be hollow blocks with open backs. Average blocks were roughly four-inches deep and were set into the structure of the wall. Large pieces, which were extremely <sup>140</sup> heavy, often required metal straps for additional anchoring.







"...'Each station has a color scheme different from the others,' he announces, 'and each has its individual decorations. They are all very attractive, too. I should not call these stations beautiful, but they are artistically decorated.' 'The variation in color and style of decorations,' I explain, 'serves primarily a utilitarian purpose. It helps the Jassenger to distinguish his station. If a man is accustomed to using regularly a certain station in which the color scheme is green and white, he will soon learn to identify it by this combination of colors, even if his eye does not happen to catch the large station sign as he glances through the window. In addition, the various stations have each an appropriate design worked into the frizze along the wall. Here we are at Columbus Circle, and you see the design represents one of the caravels in which the great discoverer voyaged to America. Along the frizze, too, the numbers indicating the street appear every few feet. Watch for the next station and you will see a whole row of 50's along the stations also, so that one should make no mistake in one's station'..."












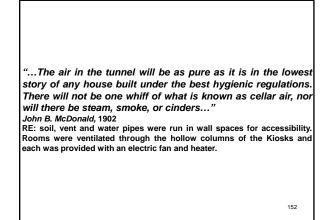













"...'Another thing that surprises me,' says the Westerner, 'is the dryness and good ventilation and the amount of natural light at all the stations. I have been accustomed to associate the word tunnel with a damp, dark, stuffy hole.' 'This really is not a tunnel,' I reply. 'It is a subway, and the fact that it was cut from the surface, while it caused New Yorkers much inconvenience during the process of building, enables the stations to be supplied with daylight through the glass discs that you observe forming a large section of the roof. Proximity to the surface allows fresh air to come in at every station, too, and this is kept in circulation by the movement of the trains, without any artificial system of ventilation. Dryness was assured in the construction. We really are riding in a long, rectangular, waterproof box, the sides of which are composed of layers of concrete, with heavy felt between, so that not a drop of moisture can get through.'...' Outlook Magazine, November 1904 153

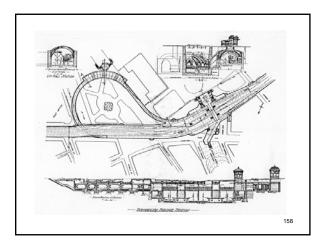
"...Repeated experiments have convinced the architects and engineers that the moisture and drip familiar to explorers of caves and tunnels can be avoided in the Subway stations by building air-chambers behind walls and ceilings. Accordingly, this method of construction has been adopted, and the underground will be damp-proof. The tunnel will be cooler in summer and warmer in winter than the upper air..." Harper's Weekly, January 31<sup>st</sup> 1903


154

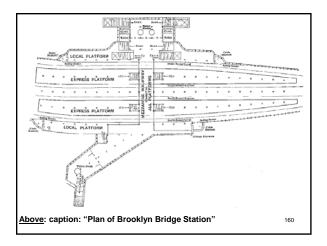



Although the City Hall station is intended to be rather the show station of the line, with its symphonic curves of roof and platforms and track, 'not a straight line in it,' as one admirer has observed, the main terminus and downtown station is stone's throw away, over by the old Hall of Records and in front of the entrance to the Brooklyn Bridge. Both local and express trains will run to and from this station, and down its stairways late in the afternoon and early in the evening will pour part of the thousands who block the Third and Sixth Avenue L trains and the surface lines on their way uptown and to Harlem and the Bronx. Eventually the four-track route will extend straight on down to South Ferry and the end of the island, and thence by tunnel to Brooklyn, but at present the southern terminus is the City Hall. Curving out to the right from the four-track line, under the mayor's office in the City Hall, under the Post Office and some of the buildings of Newspaper Row, and thence back to the up-town track, is a single-track loop which is one of the most interesting engineering devices of the subway. This loop is designed to receive the downtown trains as fast as they come in from the north and to bring them around to the up-town tracks without the delay of switching When the line is completed through to South Ferry, a train may be run off the ma track and around the loop, or it may be continued straight on, and as the loop is made to pass beneath the down-town track as it curves around, a grade-crossing is avoided and one of the more important tasks of constructive engineering which the subway presented is solved..." Century Magazine, October 1902 156












Outlook Magazine, November 1904 Left: caption: "Entrance to Subway, City Hall Park. Post Office Shown at the Left" Right: caption: "Entrance to Subway, City Hall Park. City Hall at right" 161







An example of the care used to obtain artistic effects can be seen clearly at *City Hall* station (above). The line at this point was through an arched tunnel. In order to secure consistency in treatment, the roof of the station was continued by a larger arch of special design. 163




At the *168th Street, 181st Street* (above) and at *Mott Avenue* station/s, where the Subway is deep beneath the surface, unadorned arches were built over the stations and tracks with spans of fifty-feet.










"We have used a very limited number of different materials, rather few patterns and not many colors. These have been combined and recombined in varying arrangements, so as to produce a pretty considerable appearance of diversity, and all this has been for the distinct and proper purpose of aiding the traveler in the rapid and easy identification of his whereabouts."

RE: excerpt from a report to RTC Chief Engineer W.B. Parsons in which Heins & Lafarge modestly summarized their accomplishments in their efforts to provide aesthetically functional decoration to the IRT Subway

169

"To build and equip New York's underground rapid transit railroad is truly a gigantic task. It is beset by almost countless complications. The problems growing out of it include many new ones, of much apparent difficulty, requiring the most expert skill and the highest practical judgment in their solving. Yet so far as the work has progressed there has been no obstacle that has not been foreseen, no task whose performance has not been thought out before the labor of digging and tunneling was begun. Nothing has been left to chance. The engineers of the Rapid Transit Commission and of the contractor have anticipated the methods and calculated the cost of every step that has been taken and that will be taken, to the day when trains begin to run on the road...As an engineering task, the building of the new road is practically without precedent. A great trench has to be carried through the heart of the most crowded city in the world without disturbing that city's traffic. It has to be led through a bewildering assortment of pipes that carry light, heat, water, power, and electric and pneumatic communication to all parts of New York. To do the work without disturbing the every day business of the people is the problem... John B. McDonald, 1902


171



Part 3

"...Imagine a surgeon who has to direct a probe from the neck of a patient all the way to each heel. He must carry out the exploration thoroughly. He must not hurt a single nerve or break the wall of any vein or artery. Nerves, tendons, veins, and arteries must all be avoided, or pushed aside and protected, wherever the probe encounters them. Above all, the tranquility of the patient must not be upset. There you have a fair likeness of what had to be done in digging the rapid transit tunnel..." John B. McDonald. 1902

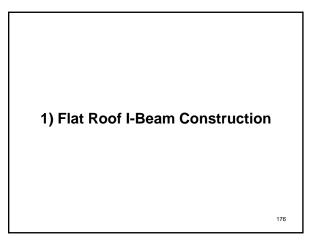
173

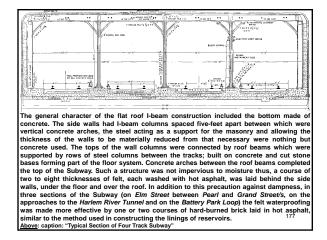



© J.M. Syken


Five types of construction were employed in building the IRT Subway: 1) The typical subway near the surface with flat roof and I-beams for the roof and sides, supported between tracks with steel bulb-angle


- roof and sides, supported between tracks with steel bulb-angle columns used on about 10.6 miles or 52% of the route;2) Flat roof typical subway of reinforced concrete construction supported
- between the tracks by steel bulb-angle columns, used for a short distance on *Lenox Avenue* and on the *Brooklyn* portion of the *Brooklyn Extension*, also on the *Battery Park Loop*;
- Concrete lined tunnel used on about 4.6 miles or 23% of the route, of which 4.2% was concrete lined open cut work and the remainder was rock tunnel work;
- Elevated railway on steel viaduct used on about five miles or +24% of the road:
- 5) Cast-iron tubes used under the Harlem and East River/s.















"...The general plan of street excavation is to make an opening four hundred feet long and one half the width of the street at a time. The tunnel is built along that section the pipes and electric subways ar replaced, and the street surface is restored. Then, as the pavement is relaid the new excavation is pushed forward Meantime, work on the opposite half of the street, hitherto unopened, is carried on The trench dug is usually about twenty feet deep. On the bottom of the excavation teer oeep. On the bottom of the excavation is spread solid floor of concrete. At intervals of five feet along this floor, frames of steel beams are erected, securely riveted together, and running transversely to the street. These frames are the ribs of the tunnel. They carry the load of the street above, and they sustain the thrust of the earth on either side. the thrust of the earth on either side Between the frames there is built Between the trames there is built a concrete wall and roof thick enough to embed the steel skeleton and preserve it from rust or decay. Alternate layers of asphalt and roofing felt will be spread on the outside of the structure, so as to make it absolutely waterproof..." 181 John B. McDonald, 1902



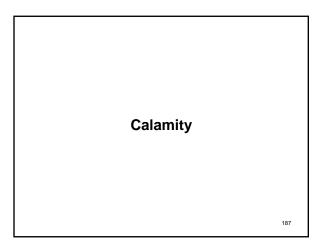
Well-timbered shafts about eight by ten-feet were sunk along one curb line ar tunnels driven from them toward the other side of the street, stopping about 3.5-feet beyond its center line. A bed of concrete was laid on the bottom of each tunnel and, when it had set, a heavy vertical trestle was built on it. In this way trestles were built half across the street, strong enough to carry all the street cars and traffic on that half of the roadway. Cableways to handle the dirt were erected near the curb line spanning a number of these trestles and then the earth between them was excavated from the curb to within a few feet of the nearest electric car track. The horse-car tracks were removed. Between the electric tracks a trench was dug until its bottom was level with the tops of the trestles, about three-feet below the surface, as a general rule. A pair of heavy steel beams was then laid in this trench on the trestles. Between these beams and the curb line a second pair of beams were placed. In this way the equivalent of a bridge was put up, the trestles acting as piers and the beams as girders. The central portion of the roadway was then undermined and supported by timbering suspended from the steel beams. The various gas and water pipes were hung from timbers at the surface of the ground. About four sections, or 150-feet, of the Subway were built at a time in this manner. When the work was completed along one side of the street it was repeated in the same manner on the other side. This method of street in was repeated in the same manner on the outer side. This method of construction was subsequently modified so as to permit work on both sides of the street simultaneously. The manner in which the central part of the roadway was supported remained the same and all of the traffic was diverted to this strip.



"Ex cavating trench along Left: caption: "Cutting the trench along Broadway, at Fifty-fifth street here some of the street pipes are supported on a temporary wooden framework while the




In front of the waterproofing, immediately behind the steel columns, were the system of terra-cotta ducts in which the electric cables were placed. The cables could be reached by means of manholes every 200 to 450-feet, which opened into the subway and also into the street. The number of these ducts ranged from 32 to 128 and were connected with the main power station at 59th Street and the Hudson River. Left: caption: "Ducts in side-walls - eight only of the sixteen layers are shown' 185 Right: caption: "Waterproofing roof of Subway - Elm Street"



.. Of the explosion of blasting-powder at Forty-first street by which eight we killed and hundreds endangered, about the only thing that can be said is that i might easily have been vastly more horrible. The carrying away of the subway roof, however, and the consequent fall of the fronts of several of the brownstone houses on the avenue just above Thirty-seventh street...The tunnel here burrows under the existing subway used by the Fourth Avenue surface-cars, and its floo is about sixty feet below the surface. It had been carried about half-way between Thirty-seventh and Thirty-eighth streets, at what was thought to be a safe distance from the stoop-line of the row of houses above. But the rock, apparently as solid as Gibraltar, lay in slanting strata, and one day, almost without warning, a huge section of one of these slanting strata simply slid diagonally from the easterly roof as a card slips out of a loosely shuffled pack. Every workman on the section was rushed to the spot in the hope that the damage could be repaired before i became apparent on the surface; but before the break could be properly shored the areaways and front steps of the houses came tumbling down into the chasm Parts of the front walls soon followed, and the crowd of idlers and nurse-maids and delivery-boys who gathered a few minutes after the first cave-in enjoyed the delectable experience of gazing into the very heart of each house, just as you lool at an interior on the stage. One gentleman was in his bath-tub at the time. His valet burst into the room. 'Quick! quick! You must get out of here, Sir!' cried that worthy. 'There's been an earthquake, Sir, and the house is falling in!' 'Indeed! observed the gentleman with interest, and he finished his bath..." Century Magazine, October 1902 188

The Underground Tangle of Pipes

The natural difficulties of the route were increased by the network of sewers, water and gas mains, steam pipes, pneumatic tubes, electric conduits and their accessories which filled the spaces below the streets and on the surface; railways and their infrastructure. In some places, the columns of the elevated railway had to be shored up temporarily and in other places the Subway passed close to the foundations of buildings, where delicate construction was needed to ensure the safety of both Subway and structure/s. Since the Subway was close to the surface along a considerable part of its route, its construction involved the reconstruction of all the underground pipes and ducts in many places as well as the removal of projecting vaults and/or buildings and, in some cases, the underpinning of their walls.









"...The streets of New York have not been blocked at any place by the work of excavation for the tunnel. Of course some of them have been narrowed to half their normal width at several points, but there has been little or no obstruction of traffic. The route selected is not a pipe thoroughfare throughout, but im-portant pipes run parallel with the road for at least two thirds of the way. Wherever pipe crossings are encountered, the underground structures have been readiusted: but troublesome as this work is, it has

been done without any serious blocking of the streets..." John B. McDonald, 1902 Left: caption: "The water-pipes in service under heavy pressure are temporarily suspended from beams at the street level. After the subway is completed, masonry piers will be built on its roof to suppor them." 193

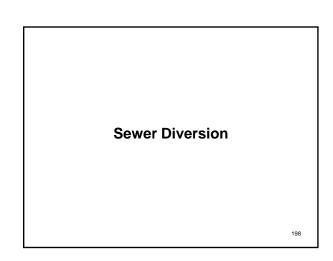




"...A typical tangled puzzle of this kind is at Twenty Third Street and Fourth Avenue, where there is to be a large rapid transit station, and where surface car lines run along both avenue and street. Besides the obstacle their underground mechanism creates, gas, water, and sewer mains were encountered, in addition to pneumatic tubes through which mail is propelled, conduits for telegraph, telephone, high tension and low tension electric currents, and a few minor obstructions. These pipes, tubes, and conduits were piled upon one another like a lot of jackstraws ... " John B. McDonald. 1902


RE: on Fourth Avenue, north of Union Square to 33rd Street, there were two electric conduit railway tracks in the center of the roadway and a horse-car track near each curb for part of the distance. The two electric car tracks were used for traffic which could not be disturbed. These conditions rendered it impracticable to disturb the center of the roadway. 196


"...At such a point every pipe and conduit is charted and marked. As soon as the traction company has changed its motive power on the Lexington Avenue line, which is to be done this spring, the deep, broad cable pits will be abandoned, and we shall be at liberry to proceed. We shall take up, move aside, and relay each pipe, tube, or conduit. They will be replaced in an orderly arrangement just below the street pavement and alongside the rapid transit tunnel. Thus put down, the various pipes will form a pile nearly six feet in any part of the street pavement of the street pavement of the street pavement and alongside the transit tunnel. Com Contrast Contrast <u>Top Left</u>: caption: "Typical Cross-Section of Subway on Fourt Avenue, Showing Method of Supporting Trolley Tracks and Gas an Water Mains During Construction." Scientific American, Septembe 1992. n B. McDo 1902 Top <u>Right</u>: caption: "Derrick with Stiff Leg spanning Surfa Railway Track — Section 3" Left: caption: "Forty-second Street during construction of 197 the subway system"




The typical Subway near the surface was used for about onehalf of the route. Since the sewers were at a depth interfering with construction, it meant that the sewers along that half had to be reconstructed. Thus, nearly as many main sewers had to be reconstructed off the route of the Subway as on the route; 7.21 miles of main sewers along the route were reconstructed and 5.13 miles of main sewers off the route. The reason why so many main sewers on streets away from the Subway had to be rebuilt was due to the fact that from *42nd Street* south there was a natural ridge and before the construction of the Subway, sewers drained to the *East River* and/or to the *Hudson River* from the ridge. The route was so near to the dividing line that the only way to care for the sewers was, in many instances, to build entirely new outfall sewers.

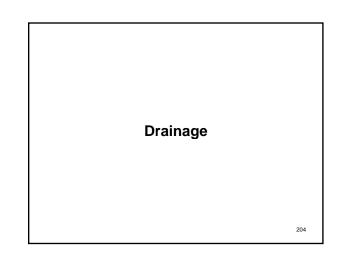
199





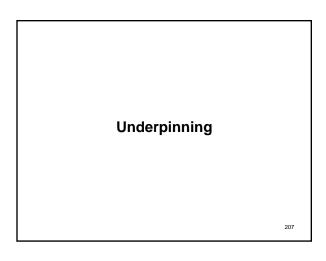
There were some special problems to be solved at certain points. The food crossed one or two sewers in places where, owing to the low elevation of the ground, it was not possible to carry them down beneath the railway bed. At Canal Street there was a sewer nine feet wide and six feet high, which drained an area of one hundred and twenty one acress lying east of the road, and ran across Broadway to the Hudson River. In this case a new channel, six feet in diameter, was built from the East River up James, Mulberry, and Center Streets to Canal Street, so that now the drainage of that district will be conveyed eastward instead of to the west..." John B. McDonald, 1902 Left: Bleecker Street sewer Right: 157° Street sewer







The application of waterproofing to the exterior surfaces of the shell of the Subway tunnel, which was applied to the masonry without a break along the entire route, made it unnecessary to provide an extensive system of drains, sump pits etc. for the collection and removal of water from the interior of the tunnel. However, at each depression or point where water could collect from any cause, such as by leakage through a cable manhole cover or by the breaking of an adjacent water pipe or the like, a sump pit or drain was provided for carrying the water away from the interior of the tunnel. For all locations where such drains or sump pits were located above the line of the adjacent sewer, the carrying of the water away was easily accomplished by employing a drain pipe in connection with suitable traps and valves. However, in other cases where it was necessary to elevate the water, the problem was of a different nature. In such cases, whenever possible, at each depression where water was liable to collect a well or sump pit was constructed just outside the shell of the tunnel. The bottom of the well was placed lower than the floor of the tunnel. Each well was provided with a pump. In the case of these wells and in other locations where it was necessary to maintain pumps, it was not possible to employ a uniform design of pumping equipment since various locations offered different conditions. An electric pump was employed in only two cases (compressed-air was considered more reliable at the time).

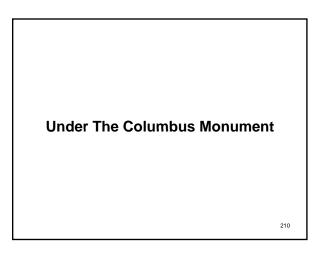
The several tunnel depressions where it was necessary to maintain a pumping plant were as follows:
No. 1—Sump at the lowest point on City Hall Loop;
No. 2—Sump at intersection of Elm and White Street/s;
No. 3—Sump at 38th Street in the Murray Hill Tunnel;
No. 4—Sump at intersection of 46th Street and Broadway;
No. 5—Sump at intersection of 116th Street and Lenox Avenue;
No. 6—Sump at intersection of 142nd Street and Lenox Avenue;
No. 7—Sump at intersection of 147th Street and Lenox Avenue;
No. 8—Sump at about 144th Street in the Harlem River Approach;
No. 9—Sump at the center of the Harlem River Tunnel;
No. 10—Sump at intersection of Gerard Avenue and 149th Street
In addition to the above mentioned sump pits where pumping plants were maintained, it was necessary to
maintain pumping plants at the following points:
<ul> <li>Location No. 1—At the cable tunnel constructed under the Subway at 23rd Street and Fourth Avenue;</li> </ul>
<ul> <li>Location No. 2—At the sub-subway at 42nd Street and Broadway;</li> </ul>
Location No. 3—At the portal of the Lenox Avenue extension at 148th Street;
<ul> <li>Location No. 4—At the southerly end of the Harlem River Tunnel;</li> </ul>
Location No. 5—At the northerly end of the Harlem River Tunnel;
Location No. 6—At the portal at Bergen Avenue and 149th Street;
The air supply to the air-operated pumps was independent of the compressed air line which supplied air
to the switch and signal system, but breakdown connections were made between the two systems so that
either system could assist the other out in case of emergency. A special air-compressor plant was located at the 148th Street repair shop and another plant within the Subway at 41st Street for supplying air to the
pumps within the immediate locality of each compressor plant. For the more remote pumps, air was
supplied by small air-compressors located within passenger stations. In one case, for the No. 2 sump, air
was taken from the switch and signal air-compressor plant located at the No. 11 sub-station.
- · ·
206







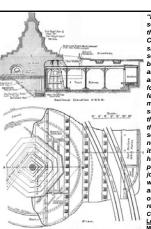
Left: caption: "Excavation for Subway in progress under Metropolitan Street Railway Tracks" 209 Right: caption: "Surface railway tracks supported over excavation on upper Broadway"



"...In the Circle, just below this station, rises the tall column on the top of which stands the statue of Cristoforo Colombo, given to New York by its residents of Italian birth. The subway passes directly under this column, and the difficulties and delicacies of the task of shoring up this monument while the excavation was going on were not lightened by the fact that the foundation of the column rested partly on rock and partly on sand....

Century Magazine, October 1902


211




"Near where the subway swings around the southwest corner of Central Park it passe through and under the foundations of the monument. The slend ston shaft, surmounted by its heroic statue, is seated on a molded pedestal with extended base, which altogether rises seventy-five feer above the street and weighs nearly a million and a half pounds. It has a masonry foundation forty-five feet square and fourteer feet deep, which was built partly on rock, bui mostly on earth. Its east corner overhangs the subway nearly forty feet, and the position of the latter is so near the surface of the ground that its walls and roof cut a wide and deep section out of the masonry. This made i necessary to support the monument so tha its tall shaft should neither lean nor settle a hair's-breadth. nor the thin. accurately fitte pedestal stones be cracked, or their polished joints open, under the great strains developed when the masonry was cut out to a mere shel and the support removed from under a third of its base and almost up to the cent reducing its stability to a slender margin..." Century Magazine, October 1902 Left: caption: "Underpinning the Column

<u>ι</u>. caption: "Underpinning ti nument, New York – July 27<sup>th</sup> 1901'

A feature of the construction which attracted considerable public attention while i was in progress was the underpinning of a part of the Columbus Monument nea the southwest entrance to Central Park. This handsome memorial column had stone shaft rising about 75-feet above street level and weighed about 700-tons. Its rubble masonry foundation was 45-feet square and rested on a two-foot course of concrete. The Subway passed under its east-side within three-feet of its center thus cutting out about three-tenths of the original support. At this place the footing was on dry sand of considerable depth, but on the other side of the monument rock rose within three-feet of the surface. The steep slope of the rock surface toward the Subway necessitated particular care in underpinning the footings. The work was done by first driving a tunnel six-feet wide and seven-feet high under the monument just outside the wall line of the Subway. The tunnel wa given a two-foot bottom of concrete as a support for a row of wood posts a foo square, which were put in every five-feet to carry the footing above. When these posts were securely wedged in place the tunnel was filled with rubble masonry This wall was strong enough to carry the weight of the portion of the monumen over the Subway, but the monument had to be supported to prevent its breaking off when undermined. Thus, to support it a small tunnel was driven through the rubble masonry foundation just below the street level and a pair of plate girders run through it. A trestle bent was then built under each end of the girders in the finished excavation for the subway. The girders were wedged up against the top of the tunnel in the masonry and the excavation was carried out under the nonument without any damage to the structure. 213






"...A trench ten feet deep was dug around the east side of the monumen exposing the upper part of the foundation where it extended over the line of the subway. From this trench a gallery, or slot, six feet high was cut about twenty-five feet horizontally into the face of the foundation masonry, and as it advanced, vertical timber posts were set on its floor and wedged up to support its roof. When the slot extended about thirty feet through the corner of the foundation, two solid steel girders, like beams in a railroad-bridge, were set

215




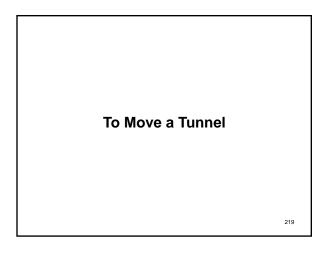



e: caption: "The great ation in the circle at Eighth av excav and Fifty-ninth Street, where one of the stations of the underground road will be constructed under the surface car tracks" Left: caption: "The foundations of the Left: caption: "The foundations of the monument are supported on temporary steel girders and wooden posts while undermined for subway excavation under the monument and over sloping rock surface. The concrete floor of subway is shown finished and ready to receive the steel columns which will support its roof and the overhanging monument. The steel buckets centaining around by the conbuckets containing excavated rock are hoisted by steam-derricks and 216 dumped into wagons."

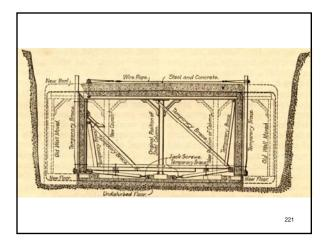



"...A pit was dug close to the foundation at each end of the slot, and the bottom was covered with concrete, which afterward formed part of the subway floor. On this concrete were set braced wooden posts to carry the ends of the girders, which were thus lifted clear of the floor of the slot. Pairs of steel wedges were driven between the tops of the girders and the roof of the slot until they lifted the whole mass of masonry a fraction of an inch and transferred the weight of the overhanging portion to the girders. Then the roof posts were removed, and the outer edge of the foundation and all that portion below the slot were cut away, the excavation completed, and the subway built in it, under the overhanging foundation and around the posts which supported the girders..." 217 Century Magazine, October 1902

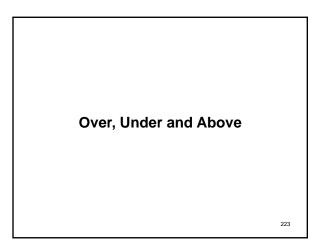















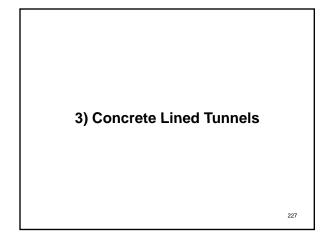
Provision had to be made not only for buildings along the route that towered far above the street but also for some which burrowed far below the Subway itself. An interesting example occurred at 42nd Street and Broadway where the pressroom of the New York Times building was below the Subway, the first floor above it and the first basement alongside it. The steel structure of the building and the Subway were independent of one another, the columns of the building passing through the Subway station. At 42nd Street and Park Avenue, the Subway passed directly under the *Hotel Belmont*, which necessitated the use of extra heavy steel girders for the support of the hotel.

Under the *Hotel Beimont*, which necessitated the use of extra neavy steel girders for the support of the hotel. <u>Left</u>: caption: "Subway through new 'Times' Building, showing independent construction the workmen stand on floor girders of Subway" <u>Right</u>: caption: "Columns of Hotel Belmont, passing through Subway at 42nd Street and Park Avenue" 224

2) Reinforced Concrete Construction



rods, from six to ten-inches apart (depending on the roof load/s), for steel roof beams. Rods 1.13-inches in diameter tied-in the side-walls (passing through angle columns in the walls and the bulb-angle columns in the center). Layers of concrete were laid over the roof rods to a thickness of from eighteen to thirty-inches and carried two inches below the rods thus embedding them. For the sides-walls, similar square rods and concrete were used and angle columns spaced five-feet apart. The concrete of the side-walls was from fifteen to eighteen-inches thick. The rods used were of both square and twisted cross-section. <u>Above</u>: reinforced concrete construction 226






"...I have often been asked about the prodigious difficulties in the way of the tunnel. There are really none that cannot be overcome by intelligent and diligent labor. There has been, as long as I can remember, a popular impression that Manhatan Island consists generally of a mixture of granite and quicksand. That belief is not well founded. There evertainly is a great deal of rock, especially in the upper portion. It is gneiss, really hard, but quite workable with the aid of preumatic drills and blashing powder. The only thing resembling quicksand that we have thus far met is a bit of oid swamp filteen feet below the surface of Broadway at One Hundred and Fifteenth Street. There we found a quaking mixture of thin sand and bluish mud, in which a man would be quickly swallowed up. We dug it all out for the space of eighty feet in length and sixty feet in width. The quicksand was only eight feet in depth, and it was at the bottom of the tunnel. The vacant space was filled with gravel, thus making a firm, trustworthy roadbed..." John B. McDonald 1902


roadbed..." John B. McDonald, 1902 Left: caption: "A pneumatic drill at work - about a million cubic yards of rock will be excavated in building the tunnel. The rock of Manhattan Island is gneiss, pretty hard, but quite workable." 228


Between 33rd Street and 42nd Street (under Park Avenue), between 116th Street and 120th Street (under Broadway), between 157th Street and Ford George (under Broadway and Eleventh Avenue - the second longest double-track rock tunnel in the United States (the Hoosac Tunnel being the only one of greater length, at the time) and between 103rd Street and Broadway (under Central Park to Lenox Avenue and 110th Street), the route was in rock tunnel lined with concrete. From 116th Street to 120th Street, the tunnel was 37.5-feet wide; one of the widest concrete arches in the world. On the section from Broadway and 103rd Street to Lenox Avenue and 110th Street, under Central Park, a two-track subway was driven through micaceous rock by taking out top headings and then two full-width benches. The work was done from two shafts and one portal. All drilling for the headings was done by an eight-hour night shift using percussion drills. The blasting was done early in the morning and the day gang removed the spoil which was hauled to the shafts and/or the portal in cars drawn by mules. A large part of the rock was crushed for concrete aggregate. The concrete floor was the first part of the lining to be put in place. Rails were laid on it for a traveler having molds attached to its sides against which the walls were built. A similar traveler followed with the centering for the arch roof, a length of about fifty-feet being completed in one operation.

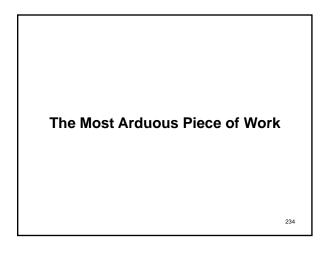




Above: caption: "View of the work on Broadway, looking south from One Hundred and Fifty Seventh Street, toward Trinity Church Cemetery. Both north and south of this point are hills through which a tunnel is being driven, the northern tunnel being nearly two miles long." 231









"...The most arduous piece of work on the road is the boring of the Fort Washington tunnel, through the great hill of gneiss extending along Broadway and Eleventh Avenue from One Hundred and Fifty Eighth Street to a point near Fort George. This tunnel will be two miles long. Next to the Hoosac tunnel, it will, I believe, be the longest in the United States. Yet it excites little public attention. It is in the eye of the wayfaring man a mere incident of the whole rapid transit plan..." John B. McDonald, 1902

of the whole rapid transit plan..." John B. McDonald, 1902 Left: caption: "In the tunnel under Fort George. Miners at work in the heading; muckers wheeling spoil to cars on tracks in finished excavation. Temporary timbering to support dangerous roof until concrete arch can be built." 235

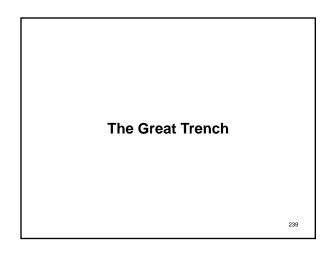


....t was in the canned just beyon other financia and Gray-finant steeler and another of unose accidents occurred which is the price of every great achievement of engineering construction. Here again a slanting stratum became loosened, and slipping down, killed five of the men who were working beneath. I asked one of the workmen from just what part of the heading the rock had fallen. That chunk of work,' said he, cheerfully, pointing straight at the roof above us, 'fell out just over where you're standing now.'...''

the roof above us, fell out just over where you're standung now.... Centrury Magazine, October 1902 RE: the tunnel between 157th Street and Fort George was built in remarkably short lime considering the fact that the work was prosecuted from two portal headings and from two shafts. One shaft was at 168th Street and the other at 187st Street, the work proceeding both north and south from each shaft. The method employed for the work was similar to that used under Central Park. The shafts at 168th Street and 181st Street were located at those points so that they might be used for the permanent elevator equipment for the stations at these streets. These stations had an arch span of fifty-feet, lined with brick. <sup>236</sup> Above; caption: "Construction of Fort George Tunnel"

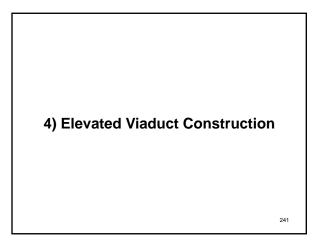
"...The boring is being done from headings at either end, and in both directions from intermediate shafts at One Hundred and Sixty Ninth and One Hundred and Eighty First Streets. On the shore of the Hudson River, half way between these points, is a large compressor plant, from which compressed air is conveyed in pipes to the drilling machines in the tunnel. Each of the shafts goes down one hundred feet to the floor of the tunnel. When the road is finished, elevators will carry passengers up and down. More men than would make a regiment have been at work here continuously during the last year. The drills never cease. The men work in three shifts of eight hours each. The tunnel will be carried forward in this way until it is finished. Although the popular name for the underground road is the 'Tunnel Route,' this Fort Washington section is about the only one that deserves that title ... " John B. McDonald, 1902 237











"...So small is the amount of quicksand along the route of the great trench, that it does not appear in the calculations. All the excavation is estimated as earth and rock: 927,135 cubic vards of earth. and 921.182 cubic vards o rock, chiefly gneiss. From the Fort Washingtor tunnel, and from two or three other very shor sections of similar boring, there will be drille and blasted out 368.606 cubic vards of rock During the past winter thirty five hundred mer have been engaged in boring, excavating, and road building. The nature of the operations carried on can be seen by a glance at the occupations of this army - civil engineers, foremen (in drilling and steel construction), engineers, hoisters, pipe fitters, masons caulkers, bracers, carpenters, blacksmiths, riveters, machinists, steam and air dril, runners, and watchmen. As soon as the open season is well settled, this army will be increased to ten thousand men. In many sections besides the big tunnel work will be carried on day and night... John B. McDonald, 1902 240




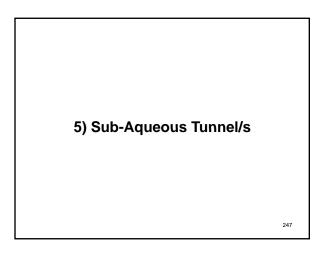


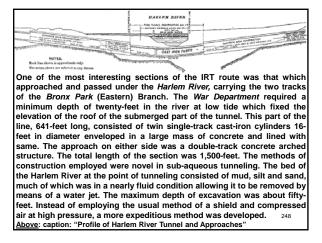















The Harlem River crossing was built in two sections. The west section was built first (the War Department having forbidden the closing of more than half the river at one time). A trench was dredged over the line of the tunnel about 50-feet wide and 39-feet below low water. This depth was about 10-feet above the sub-grade of the tunnel. Next, three rows of piles were driven on each side of the trench from the west bank to the middle of the river and on them working platforms built, forming two wharves 38-feet apart in the clear. Piles were then driven over the area to be covered by the subway, 6.33-feet apart laterally and 8feet longitudinally. They were cut off about 11-feet above the center line of each tube and capped with timbers twelve-inches square. A thoroughly-trussed framework was then floated over the piles and sunk on them. The trusses were spaced so as to come between enough apart to allow a special tongue and grooved twelve-inch timbers suparate between them. This sheathing was driven to a depth of ten to fifteen-feet below the bottom of the finished tunnel. A well-caulked roof of three courses of twelve-inch timber shafts 7 x 17feet in plan and when it was in place and covered with earth it formed the top of a classon with the sheet pilling on the sides and ends, the latter being driven after the roof was in place. The excavation below this caisson was made under air pressure, part of the material being blown out by water jets and the remainder removed through the airlocks in the shafts. When the excavation was complete, the piles were temporarily braced and the concrete and cast-iron lining put in place, the piles being cut off as the concrete bed was laid up to them. The second or eastern section of this crossing was carried on by a modification of the western plan. Instead of using a temporary timber roof on the side walls, the pernament iron and concrete upper half of the tunnels was employed as a roof for the caisson. The trench was dredged nearly to sub-grade and its sides provided with wharves as before, running out to the completed half of the work. The pernament foundation piles were then driven and a timber frame sunk over them to serve as a guide for the twelve-inch sheet piling around the site. Steel pilot piles with water jets were driven in advance of the wood-sheet piles and if they struck any boulders, the latter were drilled and blasted. The steel piles were withdrawn by a six-part tackle and hoisting engine and then the wooden piles driven in their place. When the piling was finished, a ponton 35-feet wide, 106-feet long and twelve-feet deep was built between the wharves. Upon a separate platform, the upper half of the cast-tron shells were assembled, their ends closed by steel-plate diaphragms and the whole covered with concrete. The pontoon was then submerged several feet, parted at its center and each half drawn out endwise from beneath the floating top of the tunnel. The latter was then loaded and carefully such into place, the connection with the shore section being made by a diver who entered the roof through a special opening. When it was finally in place, men returned through the satter and of the cossing. The construction of the approaches to the tunnel was carried out between heavy sheet piling. The excavation was corrifertive to the twelve-inch sheet piling.

250

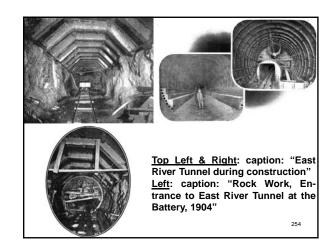


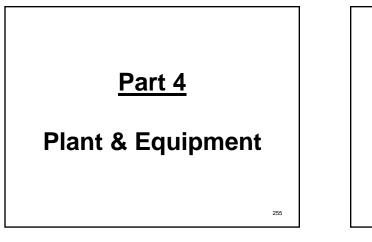


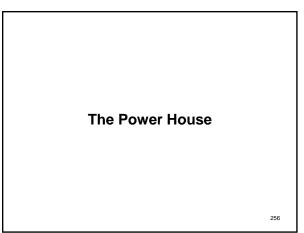
The types of construction on the *Brooklyn Extension* (above) included typical flatroof steel I-beam and/or reinforced concrete. Two single track cast-iron lined subaqueous tubular tunnels extended from *Battery Place*, under the *East River*, then under *Joralemon Street* to the *Brooklyn Terminus* at *Atlantic* and *Flatbush Avenue/s*. The two twin tubes under the river, including their approaches, were each 6,544-feet in length. The tunnel (highlighted) consisted of two cast-iron tubes 15.5-feet inside diameter, the lining being constructed of cast-iron plates, circular in shape, bolted together and reinforced by grouting outside of the plates and "beton" filling on the inside to the depth of the flanges. The tubes were constructed under air pressure through solid rock from the *Manhattan* side to the middle of the East River by the ordinary rock tunnel drift method and on the *Brooklyn* side through sand and silt by the use of hydraulic shields. Four shields were installed, weighing 51-tons each. They were driven by hydraulic pressure of about 2K-tons. The two shields drifting to the center of the river from *Garden Place* were in water-bearing sand and were operated under air pressure. The river tubes were on a 3.1% grade and in the center of the river reached the deep-252





Left: caption: "Exploring the bottom of the East River with soundings for the Brooklyn tunnel. The working platform built on a cluster of piles in deep, swift water was many times swept away. A large steel pipe was sunk by a powerful water jet through mud and clay to rock, and the diamond drill was lowered inside it, and the hole extended many feet into the rock, bringing up solid cylindrical cores."













"...The boiler room will ultimately contain seventy-two Babcock & Wilcox boilers, with an aggregate heating surface of 432,576 square feet. They will operate at a working steam pressure of 225 pounds to the square inch...The engine equipment when all is completed will consist of eleven 7,500horse-power Allis-Chalmers engines of the same general type as those installed in the 76th Street power station of the elevated road of this city...As these are capable of working at overload up to 11,000 or 12,000 horse-power, the total horsepower of the plant for traction purposes alone will aggregate say 121,000 horse-power. To this must be added four steam turbines used for electric lighting and two exciter engines, which would bring up the total horsepower for this station to a maximum capacity, when pushed to the utmost, of 132,000..."

Scientific American, October 29th 1904

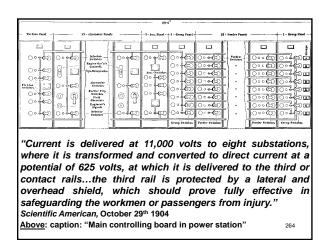
"...The 5,000-kilowatt alternators, like the engines, closely resemble those of the Manhattan Railway Company. They deliver 25-cycle alternating three-phase current at a pressure of 11,000 volts. The revolving part is 32 feet in diameter, and it weighs 332,000 pounds. The machines stand 42 feet in height, and the total weight of each is 889,000 pounds. The revolving parts have been constructed with a view to securing ample ability to resist the centrifugal forces which would be set up should the engines, through some accident, run away. The hub of the revolving field is of cast steel, and the rim is connected to the hub by two huge disks of rolled steel. The alternators have forty field poles, and they operate at 75 revolutions per minute. Field magnets form the periphery of the revolving field, the poles and rim of which are built up of steel plates, dovetailed to the driving spider. The armature is carried outside of the field and is stationary...' 260 Scientific American, October 29th 1904




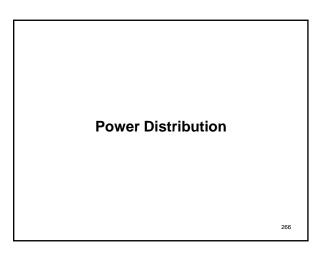


"...The turbo-generators for electric lighting consist of four Westinghouse-Parsons multiple-expansion, parallel-flow turbines, each consisting of two turbines arranged in tandemcompound. The alternators will run at a speed of 1,200 revolutions per minute, and produce current at a pressure of 11,000 volts. Each unit will have a normal output of 1,700 horse-power, and it is guaranteed to operate under 450 degrees of superheat. The guarantee under a full load of 1,250 kilowatts is 13.8 pounds per electrical horse-power hour, which, it will be seen, is considerably lower than the guarantee for the reciprocating engines. There are also two exciter engines of the compound type, direct-connected to 250 kilowatt generators..."

263








The system of electrical supply chosen for the IRT Subway comprised alternating current (AC) generation and distribution and direct current (DC) operation of car motors. In 1900, when the engineering plans were being developed, the single-phase alternating current railway motor was in a mebryonic state of development. The comparatively limited headroom available in the Subway prohibited the use of an overhead system of conductors (pantograph) and this limitation, in conjunction with the obvious desirability of providing a system permitting interchangeable operation with the lines of the *Manhattan Railway* system excluded tri-phase traction systems and led directly to the adoption of the third-rail direct current system. It was impracticable to predict with certainty the ultimate traffic conditions to be met thus, the generator plant was designed to meet all probable traffic demands express train comprised five motor cars and three trail cars and each local train comprised three motor cars and two trail cars. The weight of each motor car, with maximum live-load, was 88K pounds and the weight of each trailer car was 66K pounds. The plans adopted provided electric equipment capable of operating express trains at an average speed of twenty-five miles per hour, while the control system and motor units were so chosen that higher speeds up to a limit of about thirty miles per hour culd be attained by increasing the number of motor cars. Experience in operation demonstrated that such higher speeds could be safely obtained. The speed of local trains between *City* Hall and 96th Street averaged about eighteen miles per hour (owing to the greater average distance between local stations).

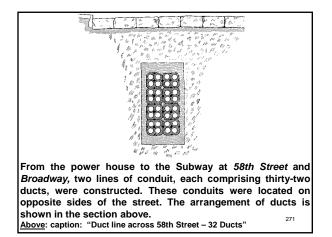
267

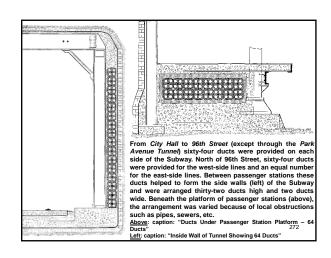
					Cables to Substations
					Alternator
As the result of careful consideration of various plans, the IRTC's engineers recommended that all the power required for the operation of the system be generated in a single Power House in the form of three-phase alternating current at 11K Volts. This current was to be generated at a frequency of twenty-five cycles per second delivered through three-conductor cables to transformers and converters in sub-stations suitably located with reference to the track system. At the sub-station/s, the current was to be transformed and converted to direct current for delivery to the third-rail conductor at a potential of 625 volts. 268 Above: caption: "General Diagram of 11,000 Volt Circuits in Main Power Station"					







Provision was made for an ultimate total of twelve sub-stations, to each of which as many as eight feeders could be installed (eight sub-stations were required initially) and to some of these not more than three feeders were necessary. The aggregate number of feeders installed for the initial operation of the subway system was thirty-four. Each feeder circuit was provided with a type H-oil switch arranged to be open and closed at will by the operator and also to open automatically in case of abnormal flow of current through the feeder. The feeders were arranged in groups, each group being supplied from a set of auxiliary bus bars, which in turn received its supply from one or the other of the two sets of main bus bars. Means for selection being provided (as in the case of the alternator circuits) by a pair of selector switches, in this case designated as group switches. All switches could be opened or closed at will by the operator standing at the control board. The alternator switches were provided with automatic overload relays. These overload relays had a time attachment which could be set to open the switch at the expiration of a predetermined time ranging from 0.3 of a second to five seconds. 270

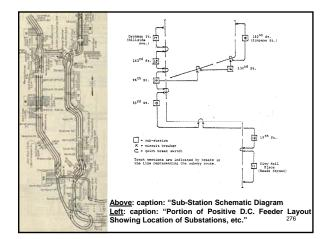











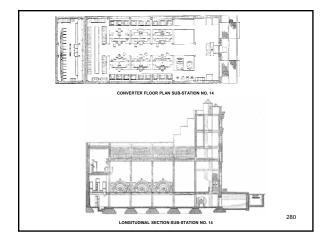
...Power is furnished to the contact rails from substations located approximately two miles apart. The contact rails within the section supplied by power from a substation is in full control of the operator of that particular substation, and he is under the direction of a system operator located in the main power station. This arrangement has been made possible by the control system in use by which each track section receives power through separate feeders and circuit breakers, and it permits the localizing of any trouble to the track section on which the trouble occurs. The contact rails are further sectionalized for reasons of operating facility during times of emergency, particularly at places where crossovers are located and where it may be necessary to turn or divert trains from one track to another around sections where trouble exists. This is accomplished by creating a gap in the contact rail, around which gap cables are inserted for continuity of power, the cables being in series with a circuit breaker. In the design of this system, one of the fundamentals observed was the elimination wherever possible of any material of an inflammable or combustible character that would tend to create smoke or fumes. Where this was not possible extraordinary preventive measures were followed for the protection of materials of combustible or inflammable character... 275 Electric Railway Journal, January 23rd 1926

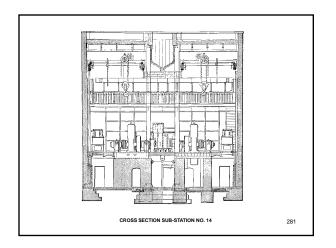



























The three conductor cables which conveyed tri-phase currents from the Power House were carried through tile ducts from the manholes (located in the street directly in front of each sub-station) to the back of the station where the end of the cable was connected directly beneath its oil switch. The three conductors, now well separated, extended vertically to the fixed terminals of the switch. In each sub-station only one set of high-potential alternating current bus bars was installed and between each incoming cable and these bus bars was connected an oil switch. In like manner between each converter unit and the bus bars an oil switch was connected into the high potential circuit. The bus bars were so arranged that they could be divided into any number of sections not exceeding the number of converter units by means of movable links which, in their normal condition, constituted a part of the bus bars. Each of the oil switches between incoming circuits and bus bars was arranged for automatic operation and was equipped with a reversed current relay, which, in the case of a short-circuit in its alternating current feeder cable, opened the switch thus disconnecting the cable from the sub-station without interfering with the operation of the other cables or the converting machinerv. 287






Primarily the safety features of the system depend upon the sectionalizing o the third rail, the sections being electrically connected by electro-pneum circuit breakers, which are under remote control from a centralized contro station. In consequence, the circuit breaker controlling a section, besides automatically opening in case of a super-current flow, will open if an emergency alarm is sent from one of the alarm boxes mounted on the subway wall in tha section...


Section..." Electric Railway Journal, January 23'<sup>d</sup> 1926 <u>Above</u>: caption: "Left: Circuit Breakers in Boxes on Columns, with Boxes Open at 156th Street and Alexander Avenue. Center: Circuit Breakers in Boxes on Columns with Boxes Closed at 129th Street and Lexington Avenue. Right: Front View of Group of Circuit Breakers in Chamber at 79th Street and Lexington Avenue." 289

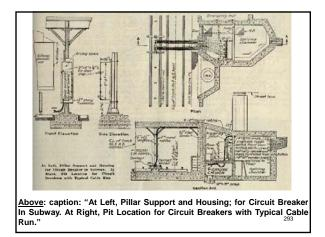
...The cables which furnish power from the substations to the contac rails are of the concentric type that is to say, there is an inner core that is positive, then a layer of insulation, then a layer of wires forming the negative conductor, then more insulation, and then an outer covering of lead. The purpose of this type of cable construction is to localize any trouble caused by short circuits. At its outer end this cable terminates at a manhole in the side wall of the tunnel where the positive and negative portions of the cable are separated, the negative lead being connected to a bus and the positive lead carried to a circuit breaker. The circuit breaker is of 3,000-amp. capacity and is equipped with an electro-pneumatic valve for the closing operation and a trip coil for the tripping operation. The circuit breaker is mounted on an extra heavy panel. In some cases, these circuit breakers are housed in fireproof boxes and mounted on the columns, but wherever possible, a separate concrete and steel chamber is constructed as part of the subway structure. The negative bus is mounted in a separate chamber immediately adjacent to the circuit breakers. The negative cables are then run from this negative bus to the track rails in fiber conduit, with a sufficient thickness of concrete around the conduit to prevent water from entering it and to protect it fron damage that might be caused by its coming in contact with any heavy object, as well as to afford protection against fire..." 290 Electric Railway Journal, January 23rd 1926




... The positive connection from the circuit breaker to the contact rail is made by means of 2,000,000-circ. mil cable, insulated by an extra heavy thickness of Kerite insulation, and where it is necessary to install this cable on the steel beams it is further insulated by porcelain insulators. This 2,000,000-circ.mil cable is terminated in a specially devised pothead, con structed of concrete where it is changed to four smaller cables more easily to permit of its being bonded into the contact rails to its full capacity. This change in the size of cables is made by a mechanical connector that permits of ready disconnection whenever necessary. At all locations where it is possible the positive cables are run underneath the track bed...except that as a further insurance against the collection of moisture in the conduits under the track the conduit is filled solidly with a cable compound ... "

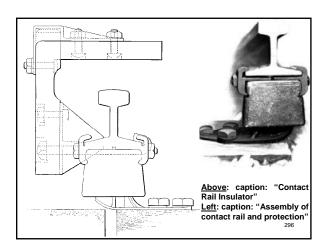
Electric Railway Journal, January 23<sup>rd</sup> 1926 Top: caption: "Detail of One Method of Making Contact Rail <u>Top</u>: caption: Connection" Bottom: caption: "Cable Connections at 82nd Street Lower 291 Level, Lexington Avenue Line'







"...The contact-rail sections fed from each substation are terminated at points midway between adjacent substations by gaps in the contact rail, around which are cables connected to a group of circuit breakers in sufficient number to provide separate and distinct circuit breakers for each track and for each substation. That is to say, at the dividing point between substations each substation has its own set of circuit breakers. These circuit breakers are all bus-connected so that the load in all rails will be equalized. Therefore, each contact rail section generally consists of a section of tunnel in sole control of a substation operator and furnished with power from this substation, with each track and section independently operated and controlled by dovetailing into the adjacent substation feeding section... Electric Railway Journal, January 23rd 1926









"...A block signal system, which includes the latest refinements in the way of automatic stops at the signals, absolutely preventing a train running into a block when the signals are against it, has been installed, and it is likely that the enviable record of the elevated roads in respect or the small number of accidents, will be surpassed on the Subway system..."

Scientific American, October 29th 1904

compensate for wear of car wheels, etc. <u>Above</u>: caption: "Contact Shoe and Fuse"

299

297

Early in the development of the plans for the IRT Subway system it was foreseen that the efficiency of operation of a railroad with heavy traffic would depend largely upon the completeness of the block signaling and interlocking systems adopted for spacing and directing trains. On account of the importance of this consideration, not only for safety of passengers but also for conducting operations under exacting schedules, it was decided to install the most complete and effective signaling system possible. The problem involved the prime consideration of: • Safety • Safety

Capacity

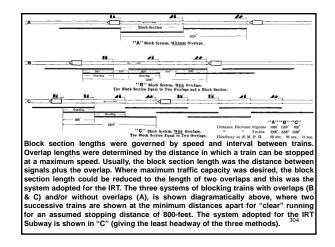
• Operation (under restricted yard and track conditions)


In order to achieve these goals, it was decided to install a complete automatic block signal system for the high-speed routes, block protection for all obscure points on the low-speed routes and to operate all switches both for line movements and in yards by power from central points. This involved the interconnection of the block and switch movements at many locations and made the adoption of the most flexible and compact appliances essential.

Of the various signal systems in use at the time, it was found that the most promising was the electro-pneumatic block and interlocking system by which varying power could be conducted in small conduit any distance and utilized in compact apparatus in restricted space/s. The train movements could be made promptly and with certainty and interconnected for safety. Moreover, all essential details of the system had been worked out in years of practical operation on important trunk lines of railways so that its reliability and efficiency were proven. The application of such a system to the IRT Subway involved an elaboration of detail not before attempted on a railway line of similar length and the contract for its installation was the largest single order ever given to a signal manufacturing company. In the application of an automatic block system to an electric railway where the rails are used for the return circuit of the propulsion current, it was necessary to modify the system (as applied to a steam railway) and introduce a track circuit control that would not be adversely affected by the propulsion current. This had been successfully accomplished for moderately heavy electric railway traffic in the Boston elevated installation which was the first electric railway to adopt a complete automatic block signal system with track circuit control.

The IRT Subway operation contemplated traffic of unprecedented volume and consequent magnitude of the electric currents employed. Experience with existing track circuit control systems led to the conclusion that some modification in apparatus was essential to prevent occasional traffic delays. The proposed operation contemplated a possible maximum of two tracks loaded with local trains at one minute intervals and two tracks with eight car express trains at two minute intervals, the latter class of trains requiring at times as much as 2K-HP for each train in motion. It was apparent that combinations of trains in motion could, at certain times, occur which would require enormous demands for power upon a given section of the line. The electricity conveying this power flowed back through the track rails to the power station and in so doing was subject to a "drop" or loss in the rails which varied in its amount according to the power demands. This caused disturbances in the signal-track circuit in proportion to the amount of drop and, it was believed, that under extreme conditions the ordinary form of track circuit might prove unreliable and cause traffic delays. A solution was suggested consisting of the use of a current in the signal track circuit which would have such characteristic differences from that used to propel the trains that it would operate selectively upon an apparatus which would in turn control the signal. Alternating current was chosen on account of its inductive properties and was adopted after a demonstration of its practicability under similar conditions elsewhere.

After a decision was reached as to the signal system to be installed, the arrangement of the block sections was considered from the standpoint of maximum safety and maximum traffic capacity. It was realized early that the rapidly increasing traffic of Greater New York would almost at once tax the capacity of the line to its fullest. The usual method of installing automatic block signals in the United States at the time was to provide home and distant signals with the block sections extending from home signal to home signal; that is, the block sections end at the home signals and did not overlap each other. This was also the arrangement of block sections where the telegraph block or controlled manual systems were in use. However, the English block systems all employed overlaps. Without the overlap, a train in passing from one block section to the other would clear the home signals for the section in the rear as soon as the rear of the train had passed the home signal of the block in which it was moving. It was thus possible for a train to stop within the block and within a few feet of this home signal. If a following train should for any reason overrun this home signal, a collision would result. However, with the overlap system a train could stop at any point in a block section and still have the home signal at a safe stopping distance in the rear of the train. 303






signaling and a development of a blocking system specific to its special needs. Left: caption: "Pneumatic track stop, showing trigger in upright position" 305 Right: caption: "View under car, showing trigger on truck in position to engage with track stop"

The length of the overlap was given very careful consideration by the IRTC who instituted a series of tests of braking power of trains. From these tests and others made by the Pennsylvania Railroad Company curves were computed to determine the distance in which trains could be stopped at various rates of speed on a level track, with corrections for rising and falling of grades up to 2%. Speed curves were then plotted for the trains on the entire line showing at each point the maximum possible speed. A joint consideration of the speeds, braking effort and profile of the route were then used to determine at each and every point on the line the minimum allowable distance between trains so that the train in the rear could be stopped by the automatic application of the brakes before reaching a train which might be standing at a signal in advance. In other words, the length of the overlap section was determined by local conditions. In order to provide for adverse conditions, the actual braking distances were increased by 50%. For example, the braking distance of a train moving at 35 mph was 465-feet. This would be increased by adding 50% (232-feet) thus the overlap would be no less than 697-feet. With this length of overlap the home signals could be located 697-feet apart and the block section length would be double this or 1394-feet. The average length of overlaps, as laid out, was about 800-feet and the length of block sections double this, or 1,600-feet.

ne rear of the train



always a safe stopp distance. B: CAUTOM distance between trains: The first train in same position as in that usingly 0 bate depans B: CAUTOM distance between trains: The first train in same position as in A, second train at the third home signal in the rear; this signal could be passed under caution and this distance between trains was the caution distance and was always equal to the length of the block section, or two overlaps. C. CLEAR distance between trains: First strain in same position as in A, second train at the floor signal in the rear; at this point both the home and distant signals are clear and the distance between the trains is now the clear running distance; that is, when the trains are one block section plus an overlap apart they can move under clear signal and this distance was used in determining the running schedule. Note that in C the first train has the following protection: Home signals 1 and 2 in stop position, together with the automatic stop at signal 2 in position to stop a train, distant signal 1, 2, and 3 all at caution, or, in other words, a train that has stopped was always protected by two home signals in ster and by three caution signals. In addition to this, an automatic stop was placed at a safe stopping distance in 307 the rear of the train.




The block signaling system as installed consisted o an automatic overlapping system applied to the two express tracks between *City Hall* and *96th Street*, a distance of 6.5 miles or thirteen miles of track, and to the third track between 96th and 145th Street/s or the Western Branch, a distance of 2.5 miles. This third track was placed between the two local tracks and was used for express traffic in both direction trains moving toward City Hall in the morning and in the opposite direction at night. Also, the two tracks from 145th Street to Dyckman Street, a distance of 2.5 miles or five miles of track. The total length of track protected by signals was 24.5 miles. Left: caption: "Main-line, piping and wiring for Block Interlocking System showing junction box on column"

308

The small amount of available space in the Subway made it necessary to design a special form of the signal itself. Clearances would not permit a "position" signal indication. Besides, a position signal purely was not suitable for the poor lighting conditions of the Subway tunnels. A color signal was therefore adopted conforming to the adopted rules of the American Railway Association. It consisted of an iron case fitted with two white lenses, the upper being the home signal and the lower the distant signal. Suitable colored glasses were mounted in slides which were operated by pneumatic cylinders placed in the base of the case. Home and dwarf signals presented a red light for the danger or "stop" indication. Distant signals displayed a yellow light for the "caution" indication. All signals displayed a green light for the "proceed" or clear position. Signals in the Subway were constantly lit by two electric lights placed in back of each white lens. On the elevated structure, semaphore signals of the usual type were used. The signal lighting was supplied by a special alternating current circuit independent of the power and general lighting circuits.


309

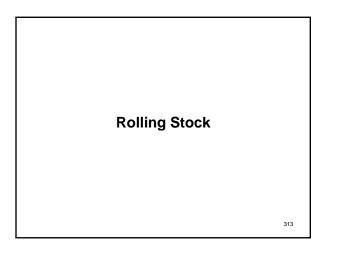
Two novel safety devices were included in the signal system. The first was an emergency train stop. It was designed to allow station attendants (or others) the emergency control of signals. In application, It was similar in principle to the emergency brake handle found in all passenger cars but operated to warn all trains of a dangerous condition. Signal controls were looped into an emergency box-set in a conspicuous position on each station platform. The pushing of a button on this box would set all signals to red (danger) immediately adjacent to the station such that all traffic would be stopped until the danger condition was removed. The second safety feature was "section break" protection. This consisted of a special emergency signal placed in advance of each separate section of the third rail. That is, at points where trains moved from a section fed by one sub-station to that fed by another. Under such conditions, the contact shoe/s of a train temporarily spanned the break in the third rail. In case of a serious overload or ground on one section, the train wiring would momentarily act as a feeder for the section and thus possibly blow the train fuses and cause delay. Therefore, in order to prevent trains passing into a dangerously overloaded section, an overload relay was installed at each section break to set a "stop" signal in the face of an approaching train which held the train until the abnormal condition was removed 311



train stop or automatic stop of the Kinsman system was used at all block signals and at many interlocking signals. This was a device for automatically applying the air-brakes to the train if it should pass a signal in the stop position. This was an additional safeguard only to be brought into use when the danger indication had, for anv reason, been disreg arded and insured the maint enance of the minimum distance between trains as provided by the established . overlaps.

Left: caption: "Front view of Block Signal Post, showing lights indicators and track stop" 310





The IRTC's engineers were determined to improve upon the best devices known in electrical railroading of the day and to provide equipment unexcelled on any interurban line. This led to a careful study of the types of rolling stock used or other lines before a selection was made of those to be used on the IRT Subway All of the existing rapid transit railways in the country, and many of those abroad were visited and the different patterns of cars in use were considered in the investigation which included a study of the relative advantages of long and short cars, single and multiple side entrance cars and end entrance cars and all of the other varieties which had been adopted for rapid transit service. The service requirement of the IRT Subway introduced a number of unprecedented conditions and required a complete redesign of all the existing models. The genera considerations to be met included the following: High schedule speeds with frequent stops; • Maximum carrying capacity for the Subway, especially at times of rush hours

(morning and evening):

Maximum strength combined with lowest permissible weight;

Adoption of all precautions calculated to reduce possibility of damage from either the electric circuit or from collisions;

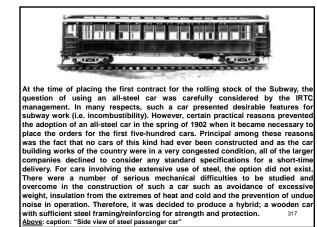
• The clearance and length of the local station platforms limited the length of trains and tunnel clearances limited the length, width and height of the individua cars 314




The speeds called for by the contract with the city introduced motive power requirements which were unprecedented in any existing railway service, eithe steam or electric, and demanded a minimum weight consistent with safety. As an example, an express train of eight cars, in order to conform to the schedule adopted, required a nominal motive power of 2K-HP with an average accelerating current at 600 Volts in starting from a station stop. This rate of energy absorption which corresponds to 2.500-HP, was not far from double that taken by the heavies trains on trunk line railroads when starting from stations at the maximum rate of acceleration possible with the most powerful steam locomotives of the day. Such exacting schedule conditions necessitated the design of rolling stock of equivalent strength to that found in steam railroad car and locomotive construction so that while it was essential to keep down the weight of the train and individual cars to a minimum, owing to the frequent stops it was equally as essential to provide the strongest and most substantial type of car construction throughout. bove: caption: "200 Horsepower railway motor"

After having ascertained the general type of cars which would be best adapted to the subway service, and before placing the order for car equipment, it was decided to build sample cars embodying the approved principles of design. From these, the IRTC believed that the details of construction could be better determined than in any other way. Consequently, in the early part of 1902, two sample cars were built and equipped with a variety of appliances and furnishings so that the final type could be intelligently selected. From the tests conducted on these cars the adopted type of car evolved. After the design had been worked out, a great deal of difficulty was encountered in securing satisfactory contracts for proper delivery on account of the overflow of orders at car building works at the time. However, contracts were finalized in December 1902 for five-hundred cars and orders were distributed between four car building firms. Of these cars, two-hundred; as fast as they were delivered, were placed in operation on the Second Avenue line of the Elevated Railway in order that they might be thoroughly tested during the winter of 1903/04.

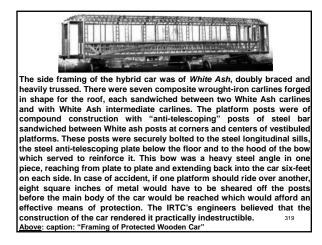
316





317



"... Special precaution has been taken to safeguard the passengers. The wooden cars have steel underbodies, and these will gradually be replaced by all-steel cars, built with a view to rendering them both fireproof and collision proof, the cars being of a modified vestibuled type, with special construction at the ends to prevent telescoping ... " Scientific American, October 29th 1904 Left: caption: "Metal Underframe of Protected Wood Car"





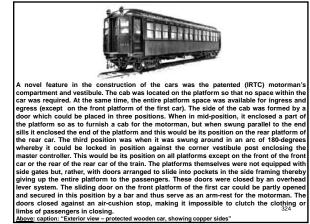







In view of the atypical traffic conditions existing in New York City and the restricted siding and yard room available in the Subway, the IRTC decided that one standard type of car for all classes of service would introduce the most flexible operating conditions and would best suit the public demands at different times of the year and hours of the day. In order to provide cars, each of which would be as safe as the others, it was essential that there should be no difference in construction strength between the motor cars and the trail cars. All cars were therefore made of one type and could be used interchangeably for either motor or trail-ca service. The motor cars carried both motors on the same truck; that is they had a motor truck at one end carrying two motors, one geared to each axle; the truck at the other end of the car was a "trailer" and carried no motive power. 323

Left: caption: "End View of Motor Truck" Right: caption: "Side View of Motor Truck





The average speed of express trains between *City Hall* and 145th Street would be 25mph, including stops. The maximum speed of trains would be 45mph. Thus, the average speed of local and/or express trains exceeded the speed of trains on any elevated railroad. To attain these speeds without exceeding maximum safe limiting speeds between stops, the equipment accelerated trains carrying maximum load at a rate of 1.25mph per second in starting from stations on level track. To obtain the same acceleration by locomotives, a "draw-bar pull" of 44K pounds would be necessary; a pull equivalent to the maximum effect of six steam locomotives of the *Pennsylvania Railroad* type. By the use of the multiple unit system of electrical control, equivalent results in respect to rate of acceleration and speed were attained. The total addition to train weight aggregating only fifty-five net tons (the two *Pennsy* steam locomotives weighed about 250 net tons). Therefore, if the locomotive principle of train operation were adopted it was obvious that it would have been necessary to employ a lower rate of acceleration mile, no considerable reduction in the acceleration was possible without a material reduction in average speed. Thus, the multiple unit system of presses and locomotives weighed heavel 250 net tons).




All cars were heated and lit by electricity. The heaters were placed beneath the seats and special precautions were taken to insure uniform distribution of heat. The wiring for heaters and lights was safeguarded to avoid, as far as possible, all risk of short-circuit and/or fire. The wire used for the heater circuits was carried on porcelain insulators separated from all woodwork by large clearances while the wiring for lights was carried in metallic conduit. All lamp sockets were specially designed to prevent the possibility of fire and were separated from the woodwork of the car by air spaces and by asbestos. The interior of each car was lit by twenty-six tencandle power lamps, in addition to four lamps provided for platforms and markers. The lamps for lighting the interior were carefully located, to ensure uniform and effective illumination.

328

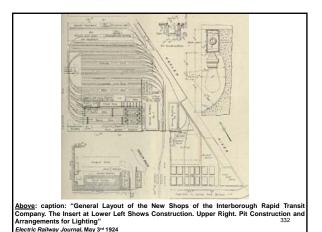


"...The immensity of the task of maintaining the rolling stock of the Interborough Rapid Transit Company can be gathered from a few statistics of the traffic conducted, as compared with trunk-line railroads During the calendar year of 1922, the last year for which statistics of this kind are available, the entire revenue-passenger business on the stear railroads or trunk-line railroads of the country (Classes I, II, and III) reporting to the Interstate Commerce Commission amounted to exactly 989,509,000 passengers, and it is estimated that the few small roads outside the jurisdiction of the commission would not be sufficient to make an aggregate of 1,000,000,000 passengers. During the same year however, the twelve months ended Dec. 31, 1922, the number of passengers carried by the Interborough Rapid Transit Company was 1,001,730,481. This number was divided approximately two-thirds on the subway division and one-third on the elevated division. Yet this number was carried practically without accident...The extent of the operations o the Interborough Rapid Transit Company can be indicated in another way Each month this company operates between 15,000,000 and 17,000,000 car-miles. This mileage is more than that which would be taken by the operation of a subway car 20 times around the circumference of the earth at the equator every day for a month... Electric Railway Journal, March 21st 1925 330



The repair and inspection shop of the IRTC adjoined the car yards and occupied the entire block between Seventh Avenue on the west-side, Lenox Avenue and the Harlem River on the east-side, 148th Street on the south-side and 149th Street on the north-side. The electric subway trains entered the shops and car yard by means of the Lenox Avenue Extension (spur), which ran directly north from the junction at 142nd Street and Lenox Avenue of the Bronx Park (Eastern) main line. The spur left the main line at 142nd Street and gradually approached the surface emerging at 147th Street.

Above: caption: "Location of Inspection Buildings, Storage Yards and 148th Street <sup>331</sup> Shop of the Interborough Rapid Transit Company"





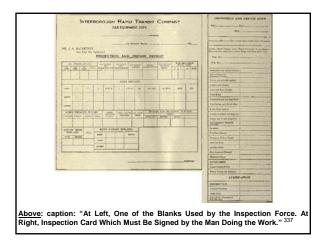
The inspection shed was at the southern end of the property and occupied an area of approximately 336-feet by 240-feet. It was divided into three bays of which the north bay was equipped with four tracks running its entire length and the middle bay with five tracks. The south bay contained the machine-tool equipment and consisted of eighteen electrically driven machines, locker and wash rooms heating boilers, etc. and had only one track extending through it. 333 Above: caption: "One of the Inspection Bays at the 147th Street Shops"


As was usual in facilities of this kind, the third rail was not carried into the shops Rather, the cars were moved about by means of a special trolley. In the middle bay this trolley consisted of a four-wheeled light-frame carriage which ran on a conductor located in the pit. The carriage had attached to it a flexible wire which could be connected to the shoe-hanger of the truck or to the end plug of the car in order that the cars could be moved around in the shops by means of their own motors. In the north bay (where the pits were very shallow) the conductor was carried overhead and consisted of an eight-pound T-rail supported from the roo girders. The middle bay was provided with a fifty-ton electric crane which spanned all of the tracks in the shop and was so arranged that it could serve any one of the thirty cars on the five tracks and could deliver the trucks, wheels, motors and other repair parts at either end of the shops where they could be transferred to the electric "telpherage" hoist; one of the most interesting features of the shops. The electric telpherage system ran the entire length of the north and south bays crossing the middle bay (a.k.a. "erection shop") at each end so that the telpherage hoist could pick up in the main room any wheels, trucks or other apparatus required and could take them either into the north bay for painting or into the south bay or machine shop for machine-tool work. The telpherage system systemed were the true for the it is the work and of the shore and into the south bay or machine shop for machine-tool work. The telpherage system extended across the transfer table pit at the west-end of the shops and into the storehouse and blacksmith shop at the Seventh Avenue end of the grounds. 334


335

"...Each day the mileage clerk makes out a list, giving the numbers of the cars that are due for inspection, with the number of trips or mileage that each of the individual cars on the list has made since the date of its last inspection. A careful record is kept of the mileage made each day by each car, and motor cars are inspected every 1,000 miles and trail cars every 1,200 miles. After the mileage clerk makes out his list of cars to be inspected, one copy is sent to the shop department and another copy to the train dispatcher. As soon as a car is put in the inspection shed for inspection and repairs, the car checker compares the car numbers with his inspection list and puts a while inspection or work card on each car that is due for regular inspection...The back of the card contains space for record of the inspection the system obstroire a seach car on the system carries a batter for memory. Infinite the spection patterine seach car to the system carries a batter for memory. due for regular inspection... The back of the card contains space for record of the inspection of the storage batteries, as each car on the system carries a battery for emergency lighting There are 26 cells, and the gravity, height of electrolyte, volts per cell, and total volts are recorded. The fact that the inspection card carries a list of the jobs to be done relieves the individual workman from a great deal of bookkeeping, because he has simply to make his entries on this card. On roads of the size of the Interborough where several hundred mer entries on this card. On roads of the size of the interborough where several hundred mer are employed on inspection and repair, it is considered very essential that each individual should be held directly responsible for the work he performs. This the work card illustratec allows, because it has listed all of the various parts of the equipment with space for the signature of the man who does the work. No car is allowed to leave the pit until all items have been signed up. There are two other cards somewhat similar to the inspection card, one is blue and the other is red. This distinguishes them from the general inspection card because it while. because it is white ...

Electric Railway Journal, May 3rd 1924







## Part 5

## The People Ride in a Hole in the Ground





"...As there was no other Subway in New York in which the men could be schoole in their vocation, it was, therefore necessary to devote the period from July 20th to October 27th, 1904, to training the crews that were to operate the road, and consequently, during this period the tunnel was practically nothing more that a training school for recruits...Following the operation of the first official train over the road, nine trains which were used as schools of instruction for the crews, which later on were to regularly operate the road, were run over the road each day. By September 18th, we had increased the number of trains operated from nine to twelve..." Superintendent AL. Merritt - Interborough Bulletin, 1914 Left: caption: "Interior of the car used for the Instruction of New York Subway motormen" the road, nine trains which were used a



...The prospective motorman is thoroughly drilled in the school car by competent instructor not only in use of the mechanism but also how to act ir s of emergency. This personal teaching is supplemented by an excellen book of instructions containing about 150 questions and answers of a practica nature, with cuts and explanations of all the apparatus. This the motorman is expected to study closely and thoroughly. From time to time his knowledge of its contents is tested in examinations. Should he be of an inquiring turn of mind he is further allowed the privilege and opportunity of entering the shops and studying the entire system in detail, as much as he desires..." Scientific American, August 24<sup>th</sup> 1904 <u>Above</u>: caption: "Cars Submitted for Trial on the Rapid Transit Subway (No. 1, the August Belmont, and

John B Donald)

With more than 1,500 men employed to work on the portion of the Subway opened yesterday, the Interborough Company starts out with the outlook favorable for at least three years of peace. Under an agreement with the employees, there will be no strike in that period. The wages which the train operatives are to obtain under the bargain are as follows: Motormen \$3.50 a day (nine hours' work.) Conductors - \$2 a day. Guards - \$1.70 a day. The only electric railway motormen in the world who receive better pay are those on the Manhattan elevated lines. These men, who are old members of the Locomotive Engineers' Union, get \$3.50 for eight hours' work ... ' The New York Times, October 28th 1904

344


...On August 17th 1904, the first electric train was operated through the tube, Mr. August Belmont guiding it on its initial trip southbound, while Mr. Frank Hedley was the operator on the return trip northbound. The train started from Ninety-sixth Street, went south to Brooklyn Bridge and returned to Ninety-sixth Street. This first official round trip in the new Subway was a great success, outstripping the most sanguine anticipations of every one in the party, for we emerged from the tunnel unscathed and without having done any more damage than knocking down a few wires along the road and clipping off a couple of markers, which accidents were lightly regarded on that occasion as mere incidents of the trip. Of course, it is needless to say that the trip each way was not made in sixteen minutes as it is today. At that time the stations at Brooklyn Bridge, Grand Central, Seventy-second Street and Ninety-sixth Street were not completed. In addition to a parlor car, the 52 cars which were then ready for service formed the nucleus of the Subway equipment On September 1st 1904, that part of the Subway which was practically completed and ready for operation, consisting of tracks and stations, from Brooklyn Bridge to One Hundred and Thirty-seventh Street and Broadway, in the West Side, and from One Hundred and Forty-fifth Street and Lenox Avenue, on the East Side, was formally turned over to the Interborough Rapid Transit Company. 345 Superintendent A.L. Merritt - Interborough Bulletin, 1914

The schedule of trains in the rapid transit subway for the first days of operation has been arranged as follows

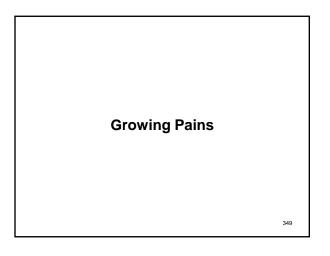
LOCAL TRAINS, FIVE CARS EACH. 5:30 A.M. to 12 midnight. three-minute headway. 12 midnight to 5:30 A.M., from five to ten minute headway. EXPRESS TRAINS, EIGHT CARS EACH, 6:30 to 7 A.M. five-minute headway, 7 to

9:30 A.M., four-minute headway. 9:30 A.M. to 2:30 P.M., varying from five to ten minute headway, the trains running most infrequently about noon time. 2:30 to 4:30 P.M., five-minute headway. 4:80 to 8 P.M., four-minute headway. 8 P.M. to 12 midnight, five and six minute headway, 12 midnight to 6:30 A.M. no express trains at all.

This schedule is subject to alteration at any time. General Manager Frank Hedle said when he was asked about time-table plans: 'Nobody knows how many peopl are going to patronize the road. I wish some one would tell me, so that I might know how to fix a permanent schedule. We shall be prepared to increase the number of trains to suit the demand. If it is necessary, we'll run them on a one-minute headway.' The express stations are at the Brooklyn Bridge, Fourteenth Street and Fourth Avenue, Forty-second Street and Park Avenue, Seventy-second Street and Broadway, and Ninety-sixth Street and Broadway. The last downtown express will leave Ninety-sixth Street at 11:30 P.M., and when it has completed its round-trip the express service for the day will be at an end...<sup>1</sup> The New York Times, October 25<sup>th</sup> 1904





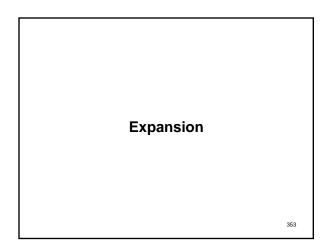



"...On November 23rd 1904, the One Hundred and Forty-fifth Street spur of the Lenox Avenue line was opened, and a few days afterwards the Westchester Branch (that is the section between Brook Avenue and One Hundred and Eightieth Street) was opened and operated by the Elevated Division, the section from One Hundred and Forty-second Street junction to the Third Avenue portal not being completed. The Broadway line was opened as far as One Hundred and Fiftyseventh Street on the 4th of December. The temperature in the open air on that day was 32 degrees, but down in the tunnel it was 50 degrees and much more comfortable than on the street, consequently many more people used the Subway than on any day previously...January 16th 1905, saw the south end of the road extended down from Brooklyn Bridge to Fulton Street. While but half of the Fulton Street station, the up side, was ready for business, the General Manager said that half a station was much better than no station at all, therefore the Fulton Street. up side, platform and station was opened a full six months before the downtown side...We gradually pushed along, progressing step by step, toward either terminal, and by March 15th 1905, the East side of the Brooklyn Bridge station was opened up for business...The downtown platforms of both the Wall and Fulton Street stations were opened on June 12"..." Superintendent AL. Merritt - Interborough Bulletin, 1914

350

"...Our first really serious operating difficulty was encountered on December 14th 1904 when a city water main located at Eighty-first Street and Broadway burst and flooded our tracks, putting us out of business for the first time since we began operation. As a consequence of the flood from Seventy-second Street to Ninety-sixth Street all trains were discontinued from 10:15 A.M. until 1:15 P.M. Without even giving the matter so much as a thought that snow storms would involve the operation of Subway trains in any material way, we were suddenly confronted with our first bizzard on January 4th 1905. During the storm the temperature on the streets above registered 10 degrees, and in the tunnel it was 35 degrees above zero. Naturally there was a great rush for the Subway which was much warmer than the open and not subject to interruption by the raging storm outside. On that day we hung up our first record for a big day's business, having safely transported 360,000 people, and without losing any time...Just as we were forgetting about our first bizzard, we at once prepared for a similar rush on that day, and were surprised in tallying up the day's business to find that we had again broken our record, carrying 411,000 passengers as against 360,000 on January 4th. The day following we did even better, carrying 425,000, and on the third day of the bilizzard established a new high record crouspicuously marked on our ledger with several asterisks to emphasize the big business done...on June 12<sup>th</sup> 1905, the road was a result of this inundation, the road was cut in two from Sunday night until Tuesday morning, the longest interference with our operation we had thus far encountered...." Superintendent AL. Merritt - Interborough Bulletin, 1914

...The West Farms Division of the Subway, north of One Hundred and Forty-second Street, was placed in operation on July 10th 1905, and on the same day the South Ferry loop station was opened. On March 12th 1906, the Broadway line, with the exception of the stations at One Hundred and Sixty-eighth Street, One Hundred and Eighty-first Street and Two Hundred and Seventh Street, which were not quite ready at the time, was opened up as far as Two Hundred and Twenty-first Street. On April 14th the One Hundred and Sixty-eighth Street station was opened, and on May 30th the One Hundred and Eighty-first Street station was also opened. The Two Hundred and Twenty-fifth Street station of the Broadway line was opened on January 14th 1907, and on January 27th 1907, the Two Hundred and Thirtieth Street station of the same line was also opened. On April 1st 1907, the Two Hundred and Seventh Street station of the Broadway line was opened. The Brooklyn extension of the Subway to Borough Hall was formally opened on January 9th 1908. That was a big gala day for Brooklyn, as the extension supplied the kind of rapid transit which the districts it tapped had been clamoring for many years past...On May 1st 1908, the Brooklyn extension was completed and opened to the Atlantic Avenue station, at the southern terminus, and on August 1st, 1908, the extension to Van Cortlandt Park, at the northern terminus, was placed in operation…" Superintendent A.L. Merritt - Interborough Bulletin, 1914 352





"...The northern terminus of the proposed route is at a point in the Bronx, nea Third Avenue and 138th Street, at the principal business center of the Bronx where seven of our surface lines converge. From this point the route extends under the Harlem River to Lexington Avenue; down Lexington Avenue past the Grand Central Station to Fifteenth Street; along Fifteenth Street and under Union Square to Broadway (passing under the present subway at Union Square); down Square to Broadway (passing under the present subway at Union Square); down Broadway to Chambers Street; along Chambers Street to William Street (passing) under the present subway and the proposed bridge loop); along William Street to Hanover Square; and thence to the Battery through Coenties Slip and South Street; through the Battery (passing outside of the Battery loop of the present subway and over the Brooklyn extension thereof) to Greenwich Street; along Computing Street West Deschure and Mudeos Street to Einsth Average Deschure Greenwich Street, West Broadway and Hudson Street to Eighth Avenue; along Eighth Avenue to Thirty-fourth Street (passing above the Pennsylvania tunnel and through the center of the new Pennsylvania Station at a grade which has beer approved by The Pennsylvania Railroad Company) and along Thirty-fourth Stree (passing under the Interborough tunnel at Park Avenue) to a junction with the main route at Lexington Avenue. It is also proposed to add a loop connection on Chambers Street between the East Side line and the West Side line. The plan contemplates the ultimate extension of the West Side line from Thirty-fourth

Street along Eighth Avenue to the Harlem River..." RE: excerpt from letter from H.H. Vreeland, President of The New York City Railway Company (lessee, Metropolitan Street Railway System) to William Barclay Parsons, Chief Engineer of the RTC, February 25th 1904.

"...The rapid transit routes which we recommend, in addition to offering the specia advantages due to their operation in connection with the surface lines, to which I hav called attention, offer the following additional advantages which seem to be of controlling

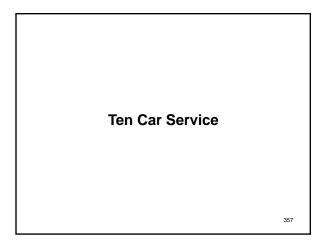
importance: 1. The lines which we propose contemplate two exceptionally direct north and south rapic transit routes for Manhattan Island, following, in the main, the lines of travel where the congestion is now the greatest, and provided with such loop connections as will mos efficiently distribute the train service where it may be needed at the various hours of the


2. They would furnish means of reaching every part of the city to the 35,000,000 passenger 2. They would furnish means or reaching every part or the city to the 3,000,000 passengers who are expected to pass annually through the new Pennsylvania Station, as well as direc communication between that station and the Grand Central Station.
3. They would afford direct underground connection with the proposed trolley tunnels unde the Hudson River which are to have their termini at Christopher Street and Contland Street respectively, and connections could readily be made with all the East River Bridges.

4. By utilizing the cross-town subway lines on Chambers Street and Thirty-fourth Street, an underground belt line is provided for the lower end of the Island which would furnish the much-needed rapid transit connections between the east and west side of the City, including the street and the street of the City. means for the residents of the upper east side to reach the lower west side withou congesting the cross-town surface line.

congesting the cross-town surface line. 5. In short, the plan provides a belt line for the southern part of the City which could receive by underground connections the traffic from the three Hudson River tunnels (at Cortlandt, Christopher and Thirty-fourth Streets) from The Long Island Railroad Company's tunnel under the East River and from two and perhaps three of the bridges from Brooklyn, and distribute this traffic to every part of the City largely by underground routes..." RE: except from letter from HLH. Vreeland, President of The New York City Railway Company [lessee, Metropolitan Street Railway System) to William Barclay Parsons, Chief Engineer of the RTC,

February 25th 1904





world. Interborough Bulletin, April 1911





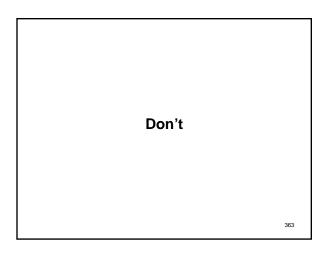
"...The public's response exceeded all expectations, both in the number of replies and in the generally appreciative attitude toward the company's efforts. More than 7000 letters were received...Every section of New York's varied social and business life was represented...Lawyers, architects, merchants, civil, electrical and mining engineers, policemen, former Interborough employees, railroad men, stenographers, clerks, telephone operators, advertising men — all outlined various ways for dealing with congestion, or made suggestions for improving many minor points of service as they related to the particular line or station they used most frequently...Suggestions that seemed practicable were referred to a special committee from the operating department. On this committee President Shonts placed men who were experts in transportation problems, men who had studied the subway lines of London and Paris, who represented the best railroad brains in America, and who had spent years in making New York's subway one of the safest and most efficient railroads in the world...Some of the Suggestions... 1. The use of end doors on subway cars for exit, with entrance through the center doors, or vice versa, with exit at the center doors and entrance at the ends.

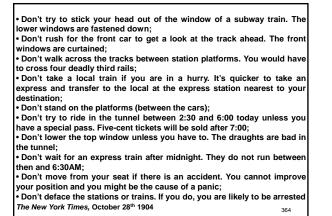
vice versa, with exit at the center doors and entrance at the ends. 2. To use both express tracks during the rush hours in the same direction. In other words, to run trains downtown in the morning over three tracks, with uptown service only over the

 To use both express hadness and gover three tracks, with uptown service only over the one local track. In the evening this arrangement would be reversed.
 To operate both express and local trains, eliminating or 'skipping' certain stations. Thus it was proposed to operate certain rush-hour trains in the morning past Ninety-sixth Street


was proposed to operate certain rush-hour trains in the morning past Ninety-sixth Street without stopping or past Brooklyn Bridge at night... The predominant tone of all the letters was fairness. Nine out of every ten who wrote to President Shonts were earnest and sincere in their desire to help the company in its efforts to render service that, first of all, was absolutely safe, then comfortable and efficient. The amount of study and concentration displayed by the public on the subway and elevated problems was extraordinary..." 361 Electric Railway Journal, April Tht 1917














"...The people of New York do well to celebrate with trumpets and drums the opening of the subway for travel. The event begins the manner of living. The emancipation will not city's population from an excessively camped and uncomfortable manner of living. The emancipation will not be finally effected without many years of additional labor and the construction of other tunnels than the one now about completed...The existing situation, then, in regard to living accommodations in Manhatan may be summarized as follows: New private residences are being erected only for rich people. A great many families with fair incomes continue to live in them; but this number is actually, as well as relatively, decreasing, because of the constant displacement of the existing stock of residences by apartment-houses and family hotels. The subway, which is now being opened, will, however, afford some relief, because is express tracks will make an unoccupied area like Washington Heights atmost as accessible from the financial district as the lower West Side now is. Under the impulse afforded by these better accommodations, there will be a revival of the building of small residences on Manhatan Island, and during the next five years Washington Heights attruct or a speculative louliding movement of a greater volume and momentum than that which took place on the West Side in the middle years of the conglistic. The erit is no doubly, othere is no double, however, that the existing studway will, like the elvated roads, create more traffic than it can satisfactorily accommodate, and they to expand more freely than it has done for a simulation another six years, however, other suble, undoubledly in firstensing both its industrial efficiency and its general wholesomeness of life. They will restore cheap land to a large part of the inhabitants of the conglist of strate as the double of the simulation another six years, however, other suble avel as distribute on polytabin, and on the other the concertation of business. But just because this im

"...The actual work of construction amounted to about \$37,000,000. The operating company has expended in its great power-house, equipment, and rolling stock a sum nearly equal to this. The road as it stands represents an expenditure of nearly \$3,000,000 per mile, and is the most expensive ever built. At the end of fifty years it becomes the property of the city..." Outlook Magazine, November 1904

369

"In after years every man connected with the construction of the New York Subway will be proud to say that he was on this work. There have been no scandals of any kind, and no one has ever dared to insinuate that any official, from the highest to the lowest, has done other than hard, faithful and honest work on this vast contract." William Barclay Parsons



