

PDHonline Course R134V (1 PDH)

Ethical Issues from the Tacoma Narrows Bridge Collapse (Video Course)

Instructor: J. Paul Guyer, P.E., R.A., Fellow ASCE, Fellow AEI

2020

PDH Online | PDH Center

5272 Meadow Estates Drive Fairfax, VA 22030-6658 Phone: 703-988-0088 www.PDHonline.com

An Approved Continuing Education Provider

ETHICAL ISSUES FROM THE TACOMA NARROWS BRIDGE COLLAPSE

Paul Guyer, P.E., R.A.

© Paul Guyer 2010

INTROD	JUCTION Here is what we will talk about today •History of the project •Design proposals •The design •Oscillation observed •Mitigation efforts •The collapse •The investigation •The ethical issues •Lessons learned •Aftermath and the replacement bridge

INTRODUCTION

Here are the ethical issues we will address....

- Theoretical and experiential knowledge as a basis for design
- Adequacy of theoretical and experiential knowledge for this project
- Supplementing experiential knowledge
- Commercial interests that may force design proposals


Paul Guyer 2010

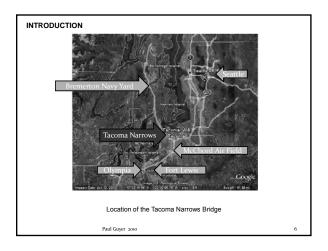
INTRODUCTION

Paul Guyer 2010

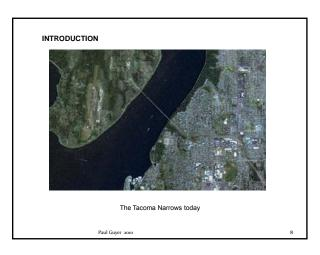
Paul Guyer, P.E., R.A.

Paul Guyer is a registered Civil Engineer, Mechanical Engineer, Fire Protection Engineer and Architect with 35 years experience designing buildings and related infrastructure. For an additional 9 years he was a principal staff advisor to the California Legislature on infrastructure and capital outlay issues. He is a graduate of Stanford University and a Fellow of the American Society of Civil Engineers and the Architectural Engineering Institute.






DRIVING DISTANCES AND TIM	E VIA AND AROUND 1940	NARROWS
BRIDGE		
Route	via Olympia	via Narrows Bridge
Tacoma to Gig Harbor	107 miles	8 miles
	2 hours 10 minutes	17 minutes
Bremerton Naval Shipyard to McChord Air Base	79 miles	39 miles
	1 hour 50 minutes	55 minutes
Tacoma to Port Orchard	91 miles	21 miles
	2 hours	30 minutes
Tacoma to Bremerton	90 miles	30 miles
	2 hours	40 minutes
Tacoma to Port Angeles	152 miles	115 miles
	3 hours 25 minutes	2 hours 33 minutes




HISTORY

Interest in construction of a bridge across the Tacoma Narrows developed as early as the 1880s when the Northern Pacific railroad proposed construction of a trestle bridge to carry railroad traffic. Nothing substantive was achieved by this early effort and, with the coming of the automobile, interest shifted to a bridge that would carry automobile traffic. In the 1920s business and government interests in the Tacoma area began to develop plans to seek financing for the project. Bridge engineers David Steinman and Joseph Strauss were consulted and in 1929 Steinman presented a specific proposal for design and construction of a suspension bridge. In 1931, however, Steinman's contract with the Tacoma chamber of commerce was terminated because of a feeling that he was ineffective at raising funding for the project.

Paul Guyer 2010





HISTORY

Funding: Tolls

Proponents of a Narrows Bridge rationalized spending millions of dollars for such a project by explaining that the cost could be repaid by tolls. But, the Peninsula had a small population. Demand for travel to and from the area did not offer a very strong incentive until after the mid-1930s. Even then, federal officials doubted the numbers presented by Tacoma and Peninsula promoters. With the onset of the Great Depression after 1929, the hard times of the 1930s proved an even more difficult nurdle for bridge enthusiasts.

HISTORY

A Rock in the Road: The Ferry Concession

An existing ferry service presented a serious issue that delayed realization of a Narrows Bridge. The Washington Navigation Company held an exclusive concession to operate a ferry service across the Narrows. The concession agreement, awarded in 1926, promised the company "no competition". This franchise agreement would not expire until 1936. Also, federal officials believed that Washington Navigation Company ferries met local travel and commerce demands. Any bridge deal had to include funds to buy out the Washington Navigation Company agreement.

Paul Guyer 2010

HSTORY **Definition Definition Definit**

HISTORY

The Military Necessity

The 1940 Narrows Bridge was built "primarily as a military necessity" to link McChord Air Field south of Tacoma and the Puget Sound Navy Shipyard in Bremerton. Successful funding for a Tacoma Narrows Bridge was closely linked with the nation's defense strategy in the late 1930s. In particular, McChord Air Base became a catalyst and ally in the fight to get a Narrows span. Now, Narrows Bridge proponents had strong support from the United States Navy, because of its shipyard in Bremerton, and the Army, because of its installations at McChord Field and Fort Lewis. War and worries of war after 1935 played a role in the climate that helped create funding for the Narrows Bridge. With the bridge connecting the field and Ft. Lewis with the Bremerton Naval Shipyard, the nation's defenses were an important step closer to being prepared for war.


Paul Guyer 2010


DESIGN PROPOSALS

The Washington State DOH Design

With the prospect of federal funding now in view, the Washington Department of Highways, under the direction of engineer Clark Eldridge, prepared plans for a suspension bridge using convention suspension bridge design practices as they were known at that time....specifically, the roadway deck was supported by deep (25-feet) truss girders to stiffen it. The Washington State Toll Bridge Authority (Authority) submitted the Eldridge design to the federal Public Works Administration (PWA) with a request for \$11 million.

Paul Guyer 2010





PDHonline Webinar R134W

DESIGN PROPOSALS

The Competition Heats Up

According to Clark Eldridge, "eastern consulting engineers" went to the PWA and Reconstruction Finance Corporation (RFC) and said that the bridge could be built for \$8 million, much less than the \$11 million Eldridge's design would cost. By "eastern consulting engineers," Eldridge meant the prominent New York bridge engineer Leon Moisseff. The message fell on willing east. Most of the cost saving was due to Moisseiff's replacement of the 25-feet deep roadway support truss griders: with 8-feet deep plate griders. This was unquestionably a more elegant and slender design, but greatly reduced the stiffness of the bridge.

Federal authorities made the award, but the money was less than the \$11 million requested by the Authority. Only \$6.4 million was granted. And, it came with strings attached. They required the State Toll Bridge Authority to hire outside consultants for the bridge design. Those outside consultants, Clark Eldridge later claimed, were mandated by the Public Works Administration. He put it in simple words. "We were told we couldn't have the necessary money without using plans furnished by an eastern firm of engineers, chosen by the money lenders."

Paul Guyer 2010

DESIGN PROPOSALS


The Competition Heats Up

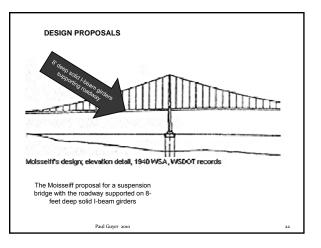
The State Toll Bridge Authority reluctantly agreed. Leon Moisseiff of New York became the consultant hired to design the superstructure (towers, cables, etc.). The firm of Moran & Proctor of New York became the consultants hired to design the substructure (piers).

When Moisseiff's design arrived at the Washington State Highway Department in Olympia, the agency's engineers protested. The state's experts called Moisseiff's plan "fundamentally unsound." The design made the Narrows Bridge lighter and narrower than any bridge ever built, they said, "in the interests of economy and cheapness."

Thus the economic and political forces were set in motion that in an indirect but meaningful way led to the collapse of the Tacoma Narrows bridge. Specifically, a strong political push for a bridge, but one that was going to have a tight budget because of low toll revenue projections.

Paul Guyer 2010





THE DESIGN

The bridge's main span was 2,800 feet, making it the third-longest suspension bridge in the world at the time. The theoretical underpinning of the Moisseiff design was a paper published in 1933 by Moisseiff and Fred Lienhard, a Port of New York Authority engineer, (Leon S. Moisseiff and Frotes," with discussion. *Transactions of the American Society of Civil Engineers*, No. 98, 1933, pp. 1080–1095, 1096–1141). In this paper a theory of elastic distribution was presented which went beyond the deflection theory that was developed by Josef Melan, an Austrian engineer, to horizontal bending under static wind load. This paper theorized that the stiffness of the main cables (via the suspenders) would absorb up to one-half of the static wind pressure pushing a suspended structure laterally. This energy would then be transmitted to the anchorages and towers.

Paul Guyer 2010

THE DESIGN

Based upon this theory Moisseiff proposed stiffening the bridge with a set of eight-foot-deep plate girders rather than the 25 feet deep trusses proposed by the Washington Department of Highways. This change contributed substantially to the difference in the estimated cost of the project.

Additionally, because fairly light traffic was projected, the bridge was designed with only two opposing lanes and total width was only 39 feet. This was narrow relative to its length. With only the 8 feet-deep plate girders providing depth the bridge's roadway section was substantially reduced.


Paul Guyer 2010


22


2.4


1940 Ta	icoma Narro	ws Bridge an	d Contempor	aries
	George Washington	Golden Gate	Bronx/ Whitestone	Tacoma Narrows
Year completed	1935	1937	1939	1940
Cost (\$ millions)	59.5	35.0	19.7	6.4
Length of center span (feet)	3500	4200	2300	2800
Girder depth (feet)	36	25	11	8
Width (feet)	106	90	74	39
Ratio of girder depth to length of center span	1:120	1:168	1:209	1:350
Ratio of width to length of center span	1:33	1:47	1:31	1:72


THE DESIGN	
The use of such shallow and narrow girders proved to be the undoing of the bridge. With such thin roadway support girders, the deck of the bridge was insufficiently rigid and was easily moved about by winds.	
Construction began in September 1938 and the bridge was completed and open to traffic in July 1940.	
Paul Guyer 2010	26





























MITIGATION EFFORTS

The oscillations observed during construction prompted proposals to reduce the motion of the bridge. Proposals that were implemented were:

 attaching tie-down cables to the plate girders which were then anchored to 50-ton concrete blocks on the shore. This measure proved ineffective, as the cables snapped shortly after installation.

 the addition of a pair of inclined cable stays to connect the main cables to the bridge deck at mid-span. These remained in place until the collapse but were ineffective at reducing the oscillations.

 the structure was equipped with hydraulic buffers installed between the towers and the floor system of the deck to damp longitudinal motion of the main span. The effectiveness of the hydraulic dampers was nullified, however, because the seals of the units were damaged when the bridge was sand-blasted before being painted.

Paul Guyer 2010


MITIGATION EFFORTS

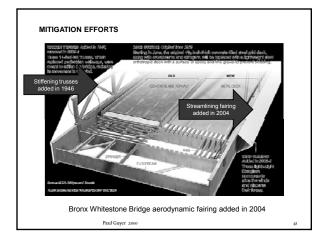
The Washington Toll Bridge Authority hired engineering Professor Frederick Burt Farquharson from the University of Washington, to undertake wind-tunnel tests and develop solutions to reduce the oscillations of the bridge. Professor Farquharson and his students built a 1:200-scale model of the bridge and a 1:20-scale model of a section of the deck. The first studies concluded on November 2, 1940—five days before the bridge collapse on November 7. He proposed two solutions:

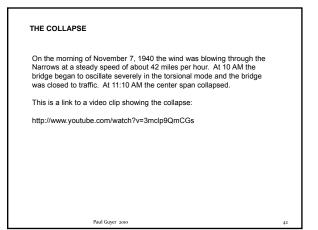
To drill holes in the lateral girders and along the deck so that the air flow could circulate through them, thereby reducing lift forces.


 To give a more aerodynamic shape to the transverse section of the deck by adding fairings or deflector vanes along the deck, attached to the girder fascia.


The first option was not favored because of its irreversible nature. The second option was the chosen one; but it was not carried out, because the bridge collapsed five days after the studies were concluded.

















THE COLLAPSE

With the exception of a small dog, there was no loss of life or injuries as a result of the collapse.

THE INVESTIGATION

Investigation of the collapse was undertaken by a commission formed by the Federal Works Agency. The commission suggested three possible causes of the failure:

- · Random fluctuations in velocity and direction of the wind
- Fluctuating eddy currents formed as the wind passed around the plate girders, that is, vortex shedding $% \left({{\left[{{{\rm{s}}_{\rm{s}}} \right]}_{\rm{s}}} \right)$
- Self-induced vibrations caused by wind fluctuation near the natural frequency of the bridge, that is, resonance

The commission did not conclude which of these possible causes was predominantly to blame for the bridge's collapse, but other early investigations tended to conclude that the probable cause was selfinduced vibrations driven by vortex shedding as the wind passed around the solid plate girders. Subsequent opinions tended to attribute the collapse to aeroelastic flutter.

Paul Guyer 2010

THE INVESTIGATION

Earlier suspension bridge designs typically had open lattice beam trusses supporting the roadbed. The Tacoma Narrows bridge was the first suspension bridge to use solid I-beams to support the roadbed. With earlier designs wind would pass through the truss and have minimal effect on the structure. With the Tacoma Narrows bridge design the wind would impact the solid girders directly and be diverted above and below the solid girders. After construction finished in June 1940 June it was observed that the bridge would sway dangerously in relatively mild wind conditions. This vibration of the roadbed was *transverse*, that is, "up-and-down" like a sinusoidal wave.

Paul Guyer 2010

THE INVESTIGATION On November 7 at about 10 AM a *torsional* vibration mode (that is, "clockwise-counterclockwise") of the roadbed was observed for the first time. The torsional mode of vibration was the "second mode" in which the center of the span remains motionless while the two halves rotate in opposite directions. This torsional oscillation had a frequency of about 5 seconds. This torsional mode may have been triggered by transverse oscillation snapping one of the suspender cables, which created an imbalanced condition which caused aeroelastic flutter.


Paul Guyer 2010


THE INVESTIGATION

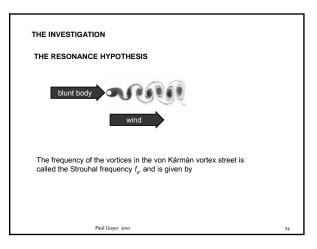
THE RESONANCE HYPOTHESIS

It has been suggest that the cause of the failure of the Tacoma Narrows bridge was mechanical resonance. Resonance is when a structure oscillates at maximum amplitude at a certain frequency. This frequency is called the "natural frequency" of the structure. At this frequency small periodic driving forces can produce large amplitude vibrations because the system stores vibrational energy. The phenomenon is described by the differential equation:

$$m\ddot{x}(t) + c\dot{x}(t) + kx(t) = Fcos(\omega t)$$








The investigation $rac{f_s D}{U} = S$

Where *U* is the flow velocity, *D* is a characteristic length of the nonstreamlined body and *S* is the dimensionless Strouhal number, which depends on the body in question. For Reynolds Numbers greater than 1000, the Strouhal number is approximately equal to 0.21. In the case of the Tacoma Narrows, *D* was approximately 8 feet and *S* was 0.20.

Paul Guyer 2010



Paul Guyer 2010

THE INVESTIGATION

AEROELASTIC FLUTTER

Aeroelastic flutter is a phenomenon in which several degrees of freedom of a structure become coupled in an unstable oscillation driven by the wind. This inserts energy to the bridge during each cycle so that it neutralizes the natural damping of the structure. The oscillations increase in amplitude with each cycle because the wind pumps in more energy than the flexing of the structure can dissipate, and finally drives the bridge toward failure due to excessive deflection and stress. The wind speed that causes the beginning of the fluttering phenomenon is called the 'flutter' velocity, "Fluttering occurs even in low-velocity winds with steady flow. Hence, bridge design must ensure that flutter velocity will be higher than the maximum mean wind speed present at the site.

Paul Guyer 2010



Paul Guyer 2010

THE INVESTIGATION


AEROELASTIC FLUTTER

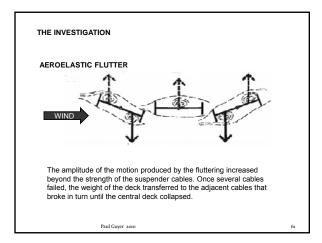
3. Contributing to the torsional motion of the bridge deck was "vortex shedding." Shedding likely occurred as follows:


(a)Wind separated as it struck the side of the 8-foot solid plate girders. A small amount twisting occurred in the bridge deck, because steel is elastic and changes form under high stress.

(b) The twisting bridge deck caused the wind flow separation to increase. This formed a vortex, or swirling wind force, which further lifted and twisted the deck.

(c) The deck structure resisted this lifting and twisting. It had a natural tendency to return to its previous position. As it returned, its speed and direction matched the lifting force. In other words, it moved "in phase" with the vortex. Then, the wind reinforced that motion. This produced a "lock-on" event.







THE INVESTIGATION THE ETHICAL ISSUES AEROELASTIC FLUTTER Othmar Ammann, a leading bridge engineer and member of the Federal Works Agency Commission investigating the collapse of the Tacoma Narrows Bridge, wrote: Now the bridge was beyond its natural ability to "damp out" the motion. Once the twisting movements began, they controlled the vortex forces. The torsional motion began small and built upon its own self-induced energy. Twisting induced more twisting, then greater and greater twisting. This increased beyond the bridge structure's strength to resist. "The Tacoma Narrows bridge failure has given us invaluable information...It has shown [that] every new structure [that] Failure resulted. projects into new fields of magnitude involves new problems for the solution of which neither theory nor practical experience furnish an adequate guide. It is then that we must rely largely on judgment and if, as a result, errors, or failures occur, we must accept them as a price for human progress." Paul Guyer 2010 Paul Guyer 2010 64

THE ETHICAL ISSUES Which raises the question: Are "errors or failures" an acceptable price for human progress in all instances? Are they really acceptable where there is a serious risk to life and/or of great financial loss? This is the ethical issue raised by the Tacoma Narrows bridge collapse.

THE ETHICAL ISSUES	
THEORETICAL AND EXPERIENTIAL KNOWLEDGE.	
Fundamentally, engineers employ two types of knowledge in design activities:	
Theoretical Knowledge. This is the applied physics learned in engineering school. F=ma, Bernoulli's equation, Ohm's law, the Second Law of Thermodynamics, etc. In engineering practice there is no uncertainty about the correctness of these theoretically derived relationships. Engineers can confidently employ this knowledge in design activities and know that it will lead to a proper result.	
Paul Guyer 2010	66

Paul Guyer 2010

65

THE ETHICAL ISSUES

THEORETICAL AND EXPERIENTIAL KNOWLEDGE.

Experiential Knowledge. This is the body of knowledge the engineering profession has acquired by, one might say, trial-anderror. Over hundreds, if not thousands, of years engineers and their craftsmen-predecessors have tried different materials, designs and construction techniques on projects and learned what combinations produce the best result. This body of knowledge is passed from generation to generation of engineers through handbooks, codes and similar professional resources. Sewer lines should slope 1/4 inch per foot; the location of seismic zones and their associated loads; velocities in water pipes should not exceed 10 feet per second; restrooms should be designed for 10 air changes per hour; and so forth. This knowledge can be comfortably employed by engineers if *i* has an appropriate record of successful application in the past.

Paul Guyer 2010

THE ETHICAL ISSUES THE TACOMA NARROWS DESIGN DILEMMA.


The dilemma posed in design of the Tacoma Narrows bridge was that a theoretical analysis was used as the basis for a design decision (to use the 8-feet deep solid girders) when there was inadequate recognized theory upon which to rely in design of the bridge. In the absence of adequate theoretical knowledge, then, the design should have been controlled by adequate experiential knowledge. But here again, the experiential knowledge was inadequate. No suspension bridge of such length and slender proportions had ever been designed. Indeed, comparable suspension bridges that had been successfully designed and constructed up to that time had used only deep truss girders for roadway support. There was no experiential knowledge been girders. Did this mean the more 'elegant' solution (8-feet deep I beam roadway support girders) needed to be abandoned? Not necessarily. Absent adequate theoretical knowledge, if there is a prosticable way to supplement experiential knowledge it may be possible and reasonable to move the technology forward.

THE ETHICAL ISSUES

EXPAND THE EXPERIENTIAL KNOWLEDGE BASE: MODELING.

Hindsight is a great thing. Ex-post facto, the Tacoma Narrows bridge collapse taught the bridge engineering profession the importance of modeling as tool to expand experiential knowledge. Wind tunnel modeling as tool to expand experiential knowledge. Wind tunnel modeling as a tool to expand experiential knowledge. Wind tunnel modeling undertaken by Farquharson after the serious oscillation condition became apparent provided an important indication that there was a serious weakness in the Moisseiff design. These model tests also suggested remedial actions (cutting holes in the girders to allow wind to flow through them, and providing streamlining fairings around the girders) that may have proven successful (For example, a suspension bridge of similar design, the Bronx Whitestone Bridge, was reinforced after the Tacoma Narrows collapse. Fourteen-foot-high steel trusses were installed on both sides of the deck in 1943 to stiffen the bridge in an effort to reduce oscillation. In 2004, the stiffening trusses were removed and aerodynamic fiberglass fairings were installed along both sides of the road deck. The aerodynamic fairings have proven successful.) Regrettably, Farquharson's model studies were completed only days before the collapse and the suggested corrective measures could not be pursued.


Paul Guyer 201



THE ETHICAL ISSUES

EXPAND THE EXPERIENTIAL KNOWLEDGE BASE: MODELING.

Today, of course, modeling studies are a primary design tool used by bridge engineer's to design major bridges. And computers using numerical methods such as finite-elements provide a greatly enhanced modeling tool in some instances. The "third" Carquinez Bridge west of Sacramento and completed in 2003 is an example of the state of the art in suspension bridge design. Wind tunnel testing and computer modeling were important tools employed in the design process. Note the slender, solid roadway support girders, similar to those in the Tacoma Narrows bridge design.



THE ETHICAL ISSUES

A LINGERING ETHICAL QUESTION.

There have been suggestions in the literature that the engineers who proposed the solid girder design to the federal Public Works Administration and the Reconstruction Finance Corporation may have been motivated to some degree by an interest in obtaining the design contract. Clearly competition for engineering contracts is a healthy thing, but care must be taken to not propose designs that cannot be delivered safely and with a reasonable expectation that they will be completed on-time and on-budget. There are more than just a few examples of architecturally exciting buildings that were proposed to owners by architects that turned out to be disastrously over budget and which presented many expensive engineering and construction challenges.

Paul Guyer 2010

LESSONS LEARNED

So what are the ethical lessons we learned from the Tacoma Narrows bridge collapse? This may be a way to summarize:

 If the theoretical knowledge base underlying a design is weak or incomplete, it must be supplemented by an adequate base of experiential knowledge.

 If the experiential knowledge base is weak or incomplete it must be expanded until it is adequate. A principal way of practicably doing this is through appropriate modeling. In the example of the Tacoma Narrows bridge, the modeling that might have prevented the collapse was wind tunnel model testing.

 In competing for engineering contracts, do not propose designs that are not *ipso facto* supported by an adequate and complete theoretical and/or experiential knowledge base.

Paul Guyer 2010

AFTERMATH AND THE REPLACEMENT BRIDGE

Finger-pointing

Shortly after the collapse the Tacoma newspaper reported "U. S. MONEY-LENDERS BLAMED BY ENGINEERS FOR SPAN CRASH". Clark Eldridge, the Washington highway department's lead engineer on the project told reporters: "The men who held the purse-strings were the whip-crackers on the entire project. We had a tried-and-true conventional bridge design. We were told we couldn't have the necessary money without using plans furnished by an eastern firm of engineers, chosen by the money-lenders." Eldridge and other state engineers had protested Leon Moisseiff's design with its 8-foot solid girders, which he called "sails." But, it was no use.

Paul Guyer 2010

AFTERMATH AND THE REPLACEMENT BRIDGE

Finger-pointing

73

Federal Public Works Administration officials said they knew nothing about a problem with the bridge's design. Soon, however, one of their own engineers broke the truth to the newspapers and the public. Two months after the collapse the Tacoma newspaper reported that the federal PWA's own engineer had refused to approve the bridge when it was completed in July 1940. David L. Glenn, the PWA's field engineer on site in Tacoma, submitted a report warning of faults in design and refusing to recommend acceptance of the structure. But, the PWA accepted the bridge. So did the Washington State Toll Bridge Authority. The PWA fired David Glenn two weeks after the story made headlines. Newspapers reported that he had been "relieved" of his position on January 25, 1941.

Paul Guyer 2010

AFTERMATH AND THE REPLACEMENT BRIDGE

Finger-pointing

The State of Washington and the federal government appointed separate boards of engineers to investigate the collapse of the Narrows Bridge. Insurance companies that insured the project also appointed an investigative board.

The Federal Works Administration's 3-member panel had the highest profile, consisting of prominent engineers: Othmar Amman, Dr. Theodore Von Karmen, and Glen B. Woodruff. Their report to the Administrator of the FWA, John Carmody, was called the "Carmody Board" report.

Paul Guyer 2010

AFTERMATH AND THE REPLACEMENT BRIDGE

Finger-pointing

In March 1941 the Carmody Board announced its findings. Three key points stood out: (1) The principal cause of the Narrows Bridge's failure was its "flexibility," (2) the solid plate girder and deck acted like an airfoil, creating "drag" and "lift," and (3) aerodynamic forces were little understood and engineers needed to test all suspension bridge designs thoroughly using models in a wind tunnel.

Paul Guyer 2010

77

78

AFTERMATH AND THE REPLACEMENT BRIDGE

Finger-pointing

The Carmody Board refused to blame any one person. The entire engineering profession was responsible. They exonerated Leon Moisseiff. However, after the collapse his reputation was seriously diminished.

Paul Guyer 2010

AFTERMATH AND THE REPLACEMENT BRIDGE

Finger-pointing

The Carmody Board's report contained a statement by the Acting Commissioner of Public Works explaining the selection of the consulting engineers for the project. It stated: "In no instance did this Administration nominate, or express any preference for any particular individual, group or firm."

AFTERMATH AND THE REPLACEMENT BRIDGE

Finger-pointing

Clark Eldridge of the Washington highway department was of a different opinion. In his autobiography he said that Moisseiff and the consulting firm of Moran & Proctor, "associated themselves to secure the commission to design the Tacoma bridge. They went to Washington, called on the Public Works Administration and informed them that they could design a structure here that could be built for not more than \$7,000,000.

So when Mr. Murrow [representing the State of Washington] appeared asking for \$11,000,000, our estimate, he was told \$7,000,000 was all they would approve. They suggested that he confer with Mr. Moisseiff and Moran & Proctor. This he did, ending up employing them to direct a new design."

Paul Guyer 2010

AFTERMATH AND THE REPLACEMENT BRIDGE

Paul Guyer 2010

Paying the bill

The bridge was insured by a collection of 22 different insurance companies. The total insured value was \$5.2 million, or 80% of its full value. When the bridge collapsed, the lives of some insurance men suddenly became very interesting.

Paul Guyer 2010

AFTERMATH AND THE REPLACEMENT BRIDGE

AFTERMATH AND THE REPLACEMENT BRIDGE

Paying the bill

An interesting vignette that came to light in the financial aftermath was the revelation that one insurance agent, Hallett French, had embezzled premiums on one of the State's insurance policies and never reported the transaction to his company. He subsequently went to prison.

In June 1941 the insurance companies informed the State that they had concluded that the piers, cables, and towers could be salvaged and reused, and they offered the State a settlement of only \$1.8 million. The State counter-claimed that only the piers were salvageable and the State's loss was estimated at almost \$4.3 million.

Paul Guyer 2010

Paying the bill In August 1941, the two sides agreed on a settlement of \$4 million. Now the State faced the problem of replacing the Narrows Bridge. In December, however, the commencement of World War II intervened and the bridge project was put on the backburner.

Paul Guyer 2010

83

84

AFTERMATH AND THE REPLACEMENT BRIDGE

Paul Guyer 2010


The replacement bridge


Almost ten years elapsed between the collapse of the bridge in November 1940 and completion in October 1950 of its replacement. The insurance litigation, commencement of World War II, and wartime shortages of steel and wire combined to fuel the delay. AFTERMATH AND THE REPLACEMENT BRIDGE

The replacement bridge


In July 1941 the Toll Bridge Authority, appointed Dexter Smith as chief design engineer to plan the new structure. By October, the state had a new design ready. The proposed 4-lane replacement bridge would cost about \$7 million. And, it now was clear that it needed wind tunnel testing.


Wind testing of the replacement bridge was undertaken by F. B. Farquharson at the University of Washington. Between 1941 and 1947, Farquharson studied the old span and the new proposed Narrows Bridge. The tests gave the State's bridge engineers confidence in their new design. The proposed new bridge was expected to stand up to winds of 127 miles per hour.






AND NOW	
THE QUIZ	
Paul Guyer 2010	90





	n November 7 at about 10 AM a vibration mode of the ed was observed for the first time.
a	lateral
	torsional
	transverse
u.	duplex
	ith regard to aeroelastic flutter, the wind speed that causes the ing of the fluttering phenomenon is called the "y." y."
a	primary
	secondary
	flutter
d.	entrance
	Paul Guver 2010



14. In the equation below,	
$\omega_r = (k/m)^{1/2}$	
ω_r is the of a structure.	
a. forcing frequency	
 b. resonant frequency c. torsional frequency 	
d.lateral frequency	
15. In the equation below,	
$\omega_r = (k/m)^{1/2}$	
k is the coefficient of a structure.	
a. damping	
b. resonance	
c. mass	
d. lateral	

